

# **Notice of Public Meeting**

# The Board of Retirement

of the San Mateo County Employees' Retirement Association will meet on

### Tuesday, March 28, 2017, at 10:00 A.M.

PUBLIC SESSION - The Board will meet in Public Session at 10:00 a.m.

- 1. Call to Order, Roll Call and Miscellaneous Business
  - 1.1 Administration of Oath of Office to Newly Elected Trustee
- 2. Oral Communications
  - 2.1 Oral Communications from the Board
  - 2.2 Oral Communications from the Public
- 3. Approval of the Minutes

4.1

4.2

- 3.1 Approval of Regular Board Meeting Minutes from February 28, 2017
- 4. Approval of the Consent Agenda\*

oral of the compent, Benda		
Disability Retirements (6)	4.3	Service Retirements
<ul> <li>Mary Burns</li> </ul>	4.4	Continuances
<ul> <li>Florinda De Leon</li> </ul>	4.5	Deferred Retirements
<ul> <li>Teresa Magana</li> </ul>	4.6	Member Account Refunds
<ul> <li>Stephen Mroz</li> </ul>	4.7	Member Account Rollovers
Teresa Thomas	4.8	Member Account Redeposits
<ul> <li>Myra Yapching</li> </ul>	4.9	Report of Trustee Education Received
, , , , , , , , , , , , , , , , , , , ,	4.10	Approval of Resolution Amending SamCERA's
Survivor Death Benefits		Placement Agent Policy

#### 5. Benefit & Actuarial Services

- 5.1 Consideration of Agenda Items, if any, Removed from the Consent Agenda
- 6. Investment Services
  - 6.1 Preliminary Monthly Portfolio Performance Report for the Period Ended February 28, 2017
  - 6.2 Report on Global Custodian (Northern Trust) Annual Review
  - 6.3 Report on Cash Overlay (Parametric Minneapolis) Annual Review
  - 6.4 Report on Update of Verus Capital Market Assumptions
  - 6.5 Report on Real Estate Debt Short-List Managers
  - 6.6 Approval of Proposed Alternative Investment (to be heard in Closed Session, Confidential Under Gov. Code §54956.81 and §6254.26, see item C2)
- 7. Board & Management Support
  - 7.1 Report on April 25 and 26, 2017 Board-Staff Retreat Planning
  - 7.2 Report on Progress of SamCERA's IT Projects
  - 7.3 Approval of SamCERA Voting Delegate and Alternates for SACRS Spring 2017 Business Meeting
- 8. Management Reports
  - 8.1 Chief Executive Officer's Report
  - 8.2 Assistant Executive Officer's Report
  - 8.3 Chief Investment Officer's Report
  - 8.4 Chief Legal Counsel's Report

# Notice of Public Meeting Page 2 of 2

CLOSED SESSION - The Board may meet in closed session prior to adjournment

- C1 Consideration of Disability Items, if any, removed from the Consent Agenda
- C2 Approval of Proposed Alternative Investment (Confidential Under Gov. Code §54956.81 and §6254.26 see also item 6.6)

#### 10. Adjournment in Memory of the Following Deceased Members:

Peregoy, Michele	January 16, 2017	Sheriff's
Maes, Anna	February 4, 2017	Superior Court
Ruble, Richard	February 6, 2017	General Services
Payton, Deborah	February 7, 2017	Probation
Brown, Esther	February 20, 2017	Library
Mitvalsky, Derek	February 21, 2017	Parks & Recreation
Whitehead, James	February 21, 2017	District Attorney's Office
Lauron, Antonio	February 24, 2017	Public Works
Gardner, Betty	March 3, 2017	County Library
Patane, Carmen	March 3, 2017	Superior Court
Hypes, Margaret	March 12, 2017	Social Services

Scott Hood, Chief Executive Officer

Posted: March 22, 2017

(\* ALL ITEMS ON THE CONSENT AGENDA ARE APPROVED BY ONE ROLL CALL MOTION UNLESS A REQUEST IS MADE BY A BOARD MEMBER THAT AN ITEM BE WITHDRAWN OR TRANSFERRED TO THE REGULAR AGENDA. ANY ITEM ON THE REGULAR AGENDA MAY BE TRANSFERRED TO THE CONSENT AGENDA. ANY 4.1 ITEMS REMOVED FROM THE CONSENT AGENDA WILL BE TAKEN UP UNDER CLOSED SESSION; ALL OTHER ITEMS REMOVED FROM THE CONSENT AGENDA WILL BE TAKEN UP UNDER ITEM 5.1.)

The Board Meets at 100 Marine Parkway, Suite 160, which is located on the SE Corner of Twin Dolphin & Marine Parkway in Redwood City. Detailed directions are available on the "Contact Us" page of the website <a href="www.samcera.org">www.samcera.org</a>. Free Parking is available in all lots in the vicinity of the building. A copy of the Board of Retirement's open session agenda packet is available for review at the SamCERA offices and on our website unless the writings are privileged or otherwise exempt from disclosure under the provisions of the California Public Records Act. Office hours are Monday through Thursday 7 a.m. – 6 p.m.

IN COMPLIANCE WITH THE CALIFORNIA GOVERNMENT CODE AND THE AMERICANS WITH DISABILITIES ACT: SamCERA's facilities and board and committee meetings are accessible to individuals with disabilities. Contact SamCERA at (650) 599-1234 at least three business days prior to the meeting if (1) you need special assistance or a disability-related modification or accommodation, including auxiliary aids or services, in order to participate in this meeting; or (2) you have a disability and wish to receive the agenda, meeting notice, agenda packet or other writings that may be distributed at the meeting in an alternative format. Notification in advance of the meeting will enable SamCERA to make reasonable arrangements to ensure full accessibility to this meeting and the materials related to it.

# SAN MATEO COUNTY EMPLOYEES' RETIREMENT ASSOCIATION Board of Retirement

March 28, 2017

Agenda Item 1.1

TO:

**Board of Retirement** 

FROM:

Scott Hood, Chief Executive Officer

**SUBJECT:** 

Administration of the Oath of Office to Newly Elected Trustees

In this agenda item, the Trustee Oath of Office will be given to **Al David**, elected to fill the remaining term of the Third Member Seat.



555 County Center Redwood City, CA 94063 phone 650.363.4988 fax 650.363.1903 email mchurch@smcare.org web www.smcare.org

March 17, 2017

Scott Hood Chief Executive Officer San Mateo County Board of Retirement 100 Marine Parkway, Suite 125 Redwood Shores, CA 94065

Subject: Certificate of the Chief Elections Officer for the San Mateo County Board of

Retirement Regular Election held on Monday, March 13, 2017

Dear Mr. Hood:

Attached hereto is the Chief Elections Officer's Certification of the March 13, 2017 San Mateo County Board of Retirement Regular Election.

It has been a pleasure to work with you in conducting this election and I look forward to serving you again in future elections.

Sincerely,

Man Church

Mark Church

**Enclosures** 

cc. Jim Irizarry, Assistant Chief Elections Officer & Assessor-County Clerk-Recorder

#### CERTIFICATE OF THE CHIEF ELECTIONS OFFICER

In the Matter of the CANVASS OF VOTES CAST	)
at the SAN MATEO COUNTY BOARD OF	)
RETIREMENT REGULAR ELECTION held on March 13, 2017	)

I, MARK CHURCH, Chief Elections Officer of the County of San Mateo, State of California hereby certify:

THAT a regular election was held on Monday, March 13, 2017 for the purpose of electing one (1) GENERAL MEMBER to the THIRD position on the SAN MATEO COUNTY BOARD OF RETIREMENT; I caused to have processed and recorded the votes from the canvass of all ballots cast at said election.

I HEREBY FURTHER CERTIFY that the record of votes cast at said election are set forth in Exhibit "A" attached hereto and incorporated herein by reference as though fully set forth at length.

**NOW, THEREFORE**, pursuant to Regulation 4.17, the following qualified person is declared the winner and is required to be seated on the Board of Retirement as the Third General Member:

Al David, Third Member

IN WITNESS WHEREOF, I hereunto affix my hand and seal this 17th day of March 2017 and filed this date with the Chief Executive Officer of the SAN MATEO COUNTY BOARD OF RETIREMENT.

Man Chunch

Mark Church Chief Elections Officer & Assessor-County Clerk-Recorder

# SAN MATEO COUNTY EMPLOYEES' RETIREMENT ASSOCIATION FEBRUARY 28, 2017 – REGULAR BOARD MEETING MINUTES

#### 1702.1 Call to Order, Roll Call and Miscellaneous Business

**Call to Order:** Mr. Paul Hackleman, Chair, called the Regular Meeting of the Board of Retirement to order at 10:00 a.m.

#### **Roll Call:**

*Present:* Sandie Arnott, Mark Battey, Ben Bowler, Paul Hackleman, Susan Lee (for the vacant Third Seat), David Spinello, Eric Tashman and Shirley Tourel.

Excused: Kurt Hoefer.

Alternates present: Alma Salas, Susan Lee.

*Staff*: Scott Hood, Michael Coultrip, Brenda Carlson, Gladys Smith, Elizabeth LeNguyen, Barbara Edwards, Lili Dames, Doris Ng, and Kristina Perez.

Consultants: Margaret Jadallah, Stephen Quirk and Joe Abdou (Verus).

- 1702.2.1 **Oral Communications from the Board:** None.
- 1702.2.2 **Oral Communications from the Public:** None.
- 1702.3.1 **Approval of Board Meeting Minutes from January 24, 2017:** Mr. Hackleman asked if there were any changes or corrections to the minutes from January 24, 2017. None were noted.

**Action:** Ms. Arnott moved to approve the minutes from January 24, 2017; the motion was seconded by Mr. Battey and the motion carried with a vote of 8-0, with trustees Arnott, Battey, Bowler, Hackleman, Lee (for vacant Third Seat), Spinello, Tashman, and Tourel in favor; none opposed.

1702.4.0 **Approval of the Consent Agenda:** Mr. Hackleman asked if there were any items to be removed from the Consent Agenda, and the disability application of Maria Vallero was removed (see Item 5.1).

**Action:** Mr. Bowler moved to approve the remaining items on the Consent Agenda, and the motion was seconded by Ms. Tourel. The motion carried with a vote of 8-0, with trustees Arnott, Battey, Bowler, Hackleman, Lee (for vacant Third Seat), Spinello, Tashman, and Tourel in favor; none opposed.

#### 1702.4.1 **Disability Retirements:**

- a) The Board found that Sandra Peralta is (1) permanently incapacitated for the performance of her usual and customary duties as a Medical Office Assistant, (2) found that her disability was the result of an injury arising out of and in the course of her employment and (3) granted her application for a service-connected disability retirement.
- b) The Board found that Dawn Spray is (1) permanently incapacitated for the performance of her usual and customary duties as a Communications Dispatcher II, (2) found that her disability was the result of an injury arising out of and in the course of her employment and (3) granted her application for a service-connected disability retirement.
- c) The Board found that Susendra Singh is (1) permanently incapacitated for the performance of his usual and customary duties as a Food Service Worker, (2) found that his disability was the result of an injury arising out of and in the course of his employment and (3) granted his application for a service-connected disability retirement.

#### 1702.4.2 **Survivor Death Benefits:** None.

#### 1702.4.3 **Service Retirements:**

The Board ratified the actions as listed below for the following members regarding service retirements:

Member Name	<b>Effective Retirement Date</b>	Department
Alvarez, Miriam M	December 30, 2016	Superior Court
Benitez, Lucy A	December 31, 2016	Medical Center
Finepolo, Sulieti	December 31, 2016	Superior Court
Flavetta, Elaine A	December 31, 2016	Deferred Public Works
Grossman, Aaron	December 31, 2016	Deferred from Sheriff's
Munoz, Esther M	December 9, 2016	Human Services Agency
Newkirk, Ruth D	January 2, 2017	<b>Deferred from Information Services</b>
Smith, Robin	December 15, 2016	Sheriff's
Theisen, Linda Ruth	January 1, 2017	Deferred from Medical Center
Vite, Emie Fernandez	December 12, 2016	Deferred from Medical Center
Williams, Nihcole C	December 20, 2016	Deferred from VRS
Zigabarra, Mary P	December 31, 2016	Child Support Services

#### 1702.4.4 Continuances:

The Board ratified the actions as listed below for the following members regarding continuances:

Survivor's NameBeneficiary of:Lewis, RobertLewis, Sylvia

#### 1702.4.5 **Deferred Retirements:**

The Board ratified the actions as listed below for the following members regarding deferred retirements:

Member Name	Retirement Plan Type
Gonzalez, Amada	S4, Vested
Guerrero, Gesel	G4, Vested
Jackson, Louvenia C.	G4, Vested
Lewis, Vernon	G4, Vested
Perez, Emma L.	G4, Vested – Reciprocity
Yen, Stephen	G5, Non-vested – Reciprocity

#### 1702.4.6 **Member Account Refunds:**

The Board ratified the actions as listed below for the following members regarding refunds:

Member Name	Retirement Plan Type
Cross, Christina	G7, Non-vested
Hicks, Schynell	P5, Non-vested
Lau, Brandon	G4, Vested
Poyatos, Marguerite	G7, Non-vested

#### 1702.4.7 **Member Account Rollovers:**

The Board ratified the actions as listed below for the following members regarding rollovers:

Member NameRetirement Plan TypeManning, AmaniG7, Non-vestedSeder, DerekG7, Non-vested

#### 1702.4.8 **Member Account Redeposit:** None.

# 1702.4.9 Acceptance of Semi-Annual Compliance Certification Statements for the Period Ended December 31, 2016: The Board accepted the semi-annual Compliance Certification Statements for SamCERA's non-alternative investment managers, as of December 31, 2016.

1702.4.10 **Reaffirm SamCERA's Existing Mission and Goals**: The Board reaffirmed SamCERA's Mission and Goals as presented.

- 1702.4.11 **Approval of Resolution Amending SamCERA's Portable Electronic Device Policy:** The Board adopted a resolution amending SamCERA's Portable Electronic Device Policy.
- 1702.4.12 **Reaffirm SamCERA's Securities Litigation Policy:** The Board reaffirmed SamCERA's Securities Litigation Policy as presented.
- 1702.5.1 **Consideration of Agenda Items, if any, removed from the Consent Agenda:** The disability application for Maria Vallero was removed from the Consent Agenda and voted upon separately, as Ms. Tourel was recused.

Action: Mr. Battey made a motion to approve Staff's recommendation which found Maria Vallero was permanently incapacitated for the performance of her usual and customary duties as a Lead Fiscal Office Assistant; and found her disability is the result of an injury arising out of and in the course of her employment; and granted her application for a service-connected disability retirement. The motion was seconded by Ms. Arnott and carried with a vote of 7-0-1, with trustees Arnott, Battey, Bowler, Hackleman, Lee (for vacant Third Seat), Spinello, and Tashman, all in favor; none opposed; Ms. Tourel was recused.

- 1702.6.1 Preliminary Monthly Portfolio Performance Report for the Period Ended January 31, 2017:

  Mr. Coultrip discussed the preliminary monthly performance report with the Board. He reported that SamCERA's net preliminary return for January 2017 was 1.7%, while the preliminary trailing twelvemonth return ending January 2017 was 13.4% net. This item was informational and for discussion only, no action was taken.
- Quirk and Ms. Jadallah reviewed the quarterly report with the Board. They reviewed manager performance, and discussed market trends and other information from within the report. The 4<sup>th</sup> quarter net total return for the SamCERA portfolio was 0.9%, which was 20 bps lower than the 1.1% policy benchmark return. This item was informational and for discussion only, no action was taken.

The Board adjourned into closed session at 10:25 a.m. to hear Item 6.3, Approval of Proposed Alternative Investments, and Item C3 Conference with Legal Counsel-Existing Litigation (out of order).

The meeting was reconvened into open session at 10:59 a.m. and Ms. Carlson reported the following actions were taken by the Board while in Closed Session.

- Approval of Proposed Alternative Investments (heard in Closed Session, Confidential Under Gov. Code §54956.81 and §6254.26): Ms. Carlson reported that it was moved and seconded, to approve a transfer in the amount of \$132 million currently invested in DE Shaw's Core Alpha Extension Fund, to be transferred from Series A to Series B. The motion was carried by a vote of 8-0, with trustees Arnott, Battey, Bowler, Hackleman, Lee (for vacant Third Seat), Spinello, Tashman, and Tourel in favor; none opposed.
- Conference with Legal Counsel-Existing Litigation (heard in Closed Session Confidential Under Gov. Code §54956.9) CalPERS v. ANZ Securities, Inc., U.S. Supreme Court case: No. 16-373: Ms. Carlson reported that there was a motion and second, to approve SamCERA's joining on the amicus brief in the matter of CalPERS v. ANZ Securities, Inc. The motion was carried by a vote of 8-0, with trustees Arnott, Battey, Bowler, Hackleman, Lee (for vacant Third Seat), Spinello, Tashman, and Tourel in favor; none opposed.

- 1702.6.4 **Report on Proxy Voting Summary Ended December 31, 2016:** Ms. Ng presented the report on proxy voting. She stated going forward the proxy voting report would be submitted to the Board on the Consent Agenda, on an annual basis. This item was informational and for discussion only, no action was taken.
- 1702.7.1 Acceptance of Preliminary Semi-Annual Financial Report for Period Ended December 31, 2016: Ms. Chow reported that SamCERA's Fiduciary net position as of December 31, 2016 was \$3.7 billion; reflecting an increase of \$169 million, or 5%. This item was informational and for discussion only, no action was taken.
- 1702.7.2 Acceptance of Preliminary Semi-Annual Budget Report for Period Ended December 31, 2016: Ms. Chow reviewed the FY 2016-17 budget report with the Board. This item was informational and for discussion only, no action was taken.
- 1702.7.3 **Report on April 25 and 26, 2017 Board-Staff Retreat Planning:** Mr. Hood updated the Board on the schedule and plans for the Board-Staff retreat. This item was informational and for discussion only, no action was taken.
  - The meeting was adjourned for lunch at 11:25 a.m., and was reconvened at 11:54 a.m.
- 1702.8.1 Chief Executive Officer's Report: Mr. Hood alerted the Board to items found in their Day of Meeting folder, including information about the upcoming SACRS election. He remarked on the new CALAPRS website, leadership development with Joanne Bond and the 360 evaluations for the Chief Legal Counsel and Chief Investment Officer. Mr. Hood commented on items that would appear on next month's meeting agenda including an update on SamCERA's IT projects and a final look at the retreat agenda and plans.
- 1702.8.2 **Assistant Executive Officer's Report:** Ms. Smith reported that the RFP for a financial education provider was distributed and she anticipates that the Board will be able to approve the contract at the June Board meeting. She reported that MySamCERA, the member self-service portal, is up and ready and log-in instructions will be sent to active, retired and deferred members. Ms. Perez reminded Board members of upcoming educational events, and annual Form 700 filings.
- 1702.8.3 **Chief Investment Officer's Report:** Mr. Coultrip reported that staff is reviewing RFP submissions received from seven investment consultant services firms and he expects to have a recommendation for the Ad-Hoc committee in late March. He stated that annual reviews of Parametric and Northern Trust would be held on March 2<sup>nd</sup>. Mr. Coultrip updated the Board on the search for a private credit manager and for a strategic credit manager. He commented on items that would appear on next month's meeting agenda including an update of Verus' capital market assumptions, and a report on the "short-list" candidates from the real estate debt manager search.
- 1702.8.4 **Chief Legal Counsel's Report:** Ms. Carlson updated the Board on the Court of Appeal decision in *O'Neal v. Stanislaus Employees' Retirement Assn* which addresses the fiduciary duty of retirement board trustees in the use of non-valuation funds in determination of the amortization rate for unfunded liabilities. She also addressed AB 1661 which requires certain officials of cities, counties and special districts to receive sexual harassment prevention training.
  - C1 Consideration of Disability Items, if any, removed from the Consent Agenda: See report on Item 5.1 above.
  - C2 Approval of Proposed Alternative Investments (Confidential Under Gov. Code §54956.81 and §6254.26): See report on Item 6.3.

1702.9 **Report on Actions Taken in Closed Session:** See items C3 and 6.3.

1702.10 **Adjournment:** Mr. Hackleman adjourned the meeting at 12:34 p.m. in memory of the deceased members listed below.

Hollins, Carolyn	January 1, 2017	Courts
Hutchin, Maxine	January 8, 2017	Coroner's Office
Lowe, Edith	January 8, 2017	Sheriff's
Abaya, Teresita	January 12, 2017	Controller's Office
Perry, Robert	January 14, 2017	Information Systems Dept
Kendrick, George	January 18, 2017	Housekeeping
Montes, Rosa	January 19, 2017	Health Dept
Dutrieuille, William	January 20, 2017	Health & Welfare
Haslinger, Brian	January 23, 2017	Sheriff's
Rhein, Thomas	January 23, 2017	Hospital
Pestanta, Dorothy	January 24, 2017	Public Health
Jensen, Anne	January 28, 2017	Environmental Health
Calderon, Cesar	February 1, 2017	Medical Center
Ward, Margaret	February 2, 2017	Chope Hospital
Bullert, Marilyn	February 10, 2017	Health Dept

<u></u>	
Scott Hood	Kristina Perez
Chief Executive Officer	Retirement Executive Secretary

# SAN MATEO COUNTY EMPLOYEES' RETIREMENT ASSOCIATION Board of Retirement

March 28, 2017 Agenda Items 4.1- 4.9

**TO:** Board of Retirement

FROM: Elizabeth LeNguyen, Retirement Benefits Manager

**SUBJECT:** Approval of Consent Agenda Items 4.1 – 4.9

#### 4.1 Disability Retirements

a) The Board (1) accept the proposed findings and recommendations of the Hearing Officer, John Simonson, (2) find that **Mary Burns** is able to perform her duties as a Corrections Officer and (3) deny her application for a service-connected disability retirement.

- b) The Board find that **Florinda De Leon** is (1) not permanently incapacitated for the performance of her usual and customary duties as a Fiscal Office Specialist, and (2) deny her application for a service-connected disability retirement.
- c) The Board (1) accept the proposed findings and recommendations of the Hearing Officer, George Camerlengo, (2) find that **Teresa Magana** is able to perform her duties as a Medical Assistant II and (3) deny her application for a service-connected disability retirement.
- d) The Board find that **Stephen Mroz** is (1) permanently incapacitated for the performance of his usual and customary duties as a Deputy Sheriff, (2) find that his disability was the result of an injury arising out of and in the course of his employment and (3) grant his application for a service-connected disability retirement.
- e) The Board find that **Teresa Thomas** is (1) permanently incapacitated for the performance of her usual and customary duties as a Court Reporter, (2) find that her disability was the result of an injury arising out of and in the course of her employment and (3) grant her application for a service-connected disability retirement.
- f) The Board find that **Myra Yapching** is (1) permanently incapacitated for the performance of her usual and customary duties as a Human Resources Manager I, (2) find that her disability was not a result of an injury arising out of and in the course of her employment, (3) deny her application for a service-connected disability retirement, and (4) grant her a non-service-connected disability retirement.

#### **4.2 Survivor Death Benefits**

None

### 4.3 Service Retirements

The Board ratifies the actions as listed below for the following members regarding service retirements:

Member Name	Effective Retirement Date	Department
Avila Summerville, Cristina	January 8, 2017	District Attorney
Bates, Robert	January 25, 2017	Deferred from Sheriff's
Cisneros, Maria E	January 28, 2017	Medical Center
De La Rocha, Dana	January 17, 2017	Deferred from Sheriff's
Federico, Judith	February 1, 2017	Aging & Adult Services
Freitas, Sheralynn	January 31, 2017	Deferred from Probation
Gorham, Danamaya	January 13, 2017	Medical Center
Griffin, Marie	January 4, 2017	Superior Court
Guier, Holly	December 27, 2016	Deferred from Environmental Health
Holman, Richard	February 1, 2017	Human Services Agency
Isaacs, Jean	January 12, 2017	Deferred from Social Services
Magana, Octavio	January 27, 2017	Deferred from Probation
Mason-Cook, Patricia	January 28, 2017	Human Services Agency
McFarren-Nave, Ellen	January 27, 2017	(Plan 3 Service Retirement Activated)
Moran, Bruce	December 31, 2016	Deferred from Sheriff's
Pedemonte, Eduardo	January 15, 2017	Probation
Reddy, Harish	January 28, 2017	Human Services Agency
Schumaker, Larry	January 29, 2017	Sheriff's
Shirk, Peter	January 26, 2017	Deferred from ARC
Simmons, Lorraine	January 28, 2017	Sheriff's
Tissier, Adrienne	January 3, 2017	Board of Supervisors
Tse, Conny	January 28, 2017	Human Services Agency
Wales, Roxane	January 7, 2017	Superior Court
Young, Keith	January 6, 2017	Human Services Agency

### 4.4 Continuances

The Board ratifies the actions as listed below for the following members regarding continuances:

Survivor's Name	Beneficiary of:
Theiss, Margie	Theiss, Leonard

### 4.5 <u>Deferred Retirements</u>

The Board ratifies the actions as listed below for the following members regarding deferred retirements:

Member Name	Retirement Plan Type
Ernst, Heidemarie	G4, Vested
Quinn, Patrick B	G5, Non-vested - Reciprocity
Valdez, Anthony	G7, Non-vested - Reciprocity
Margarita, Venecia	G4, Vested - Reciprocity
Campos, Robert	G5, Non-vested - Reciprocity
Kumar, Kritika	G5, Non-vested - Reciprocity
Perez, Alexander	G4, Vested - Reciprocity
Byrne, Michael	G7, Non-vested - Reciprocity
Sanchez-Ortiz, Irene	G5, Non-vested - Reciprocity
Myszka, Emmy	G4, Vested - Reciprocity
Tercero, Ursula	G4, Vested
Wang, Betty	G4, Vested - Reciprocity

### 4.6 Member Account Refunds

The Board ratifies the actions as listed below for the following members regarding refunds:

Member Name	Retirement Plan Type
Alvarado, Maria	G7, Non-vested
De Leon, Ruth	G4, Vested
Sanchez, Medelyn	G4, Vested
Solaiza, Ernesto	G7, Non-vested
Villa Landron, Julio	G7, Non-vested

### 4.7 Member Account Rollovers

The Board ratifies the actions as listed below for the following members regarding rollovers:

Member Name	Retirement Plan Type
Brooks, Amy	G7, Non-vested
Bundy, Jessica	G7, Non-vested
Espenida, Jason	G7, Non-vested
Manchia, Beverly (QDRO)	G2, Vested
Winston, Erin	G7, Non-vested
Wu, Serine	G4, Non-vested

### 4.8 Member Account Redeposits

None

### 4.9 Report of Trustee Education Received

# SAN MATEO COUNTY EMPLOYEES' RETIREMENT ASSOCIATION Board of Retirement

March 28, 2017

Agenda Item 4.9

TO:

**Board of Retirement** 

FROM:

Kristina Perez, Executive Secretary

SUBJECT:

Trustees' Reports of Educational Activities

#### Staff Recommendation

Accept the following reports from Board of Retirement trustees who recently attended educational events.

#### **Background**

SamCERA's Education Policy was amended in December 2016. Section 1D states "Prior to the next regularly scheduled meeting of the Board following the Board member's participation in an educational activity, the Board member shall submit for inclusion on the Consent Agenda, a summary written report on the content of educational activities. The report shall substantially reflect the information contained in the attached sample report."

The "reporting out" requirement was changed from an oral report given by individual Trustees under agenda item 2.2, Oral Communications from the Board, to a written report submitted on the Consent Agenda.

#### Discussion

This is the first report submitted related to the change in policy. SamCERA Trustees attended the following educational events, and their reports are attached:

CALAPRS Trustee Round Table, February 3, 2017, San Jose, CA David Spinello Eric Tashman

CALAPRS General Assembly, March 5-7, 2017, Monterey, CA Mark Battey Susan Lee David Spinello

IFEBP Investments Institute, March 13-15, Phoenix, AZ Paul Hackleman Shirley Tourel

#### **Attachments**

Trustee Education Proof of Participation Certificates and Summary



Trustee Name DAVID SPINELLO	FEB 3,2017
Education Event Name CALAPRS TRUSTEE ROUND TABLE (SAN S	JOSE)
Event Provider CALAPRS	
Type of Participation:  Attended Event ☒  Listened to Audio/Watched Video ☐  Listened to Audio/Watched Video ☐  Certificate that reflects difference in the control of the control of the certificate that reflects difference in the certificate	he provider issues an education
This event satisfies the following requirements of the Board of Retirer Government Code section 31522.8:	ment's Education Policy and
Topic: (Check all that apply)  ☐ Fiduciary responsibilities ☐ Ethics ☐ Fair hearings ☐ Benefits administration ☐ Pension fund go ☐ New board med ☐ Pension funding ☐ Pension fund investments and investment program management  Summary Report  What concepts or information did you learn about?  CHANGING ☐ AMOGIA PATCA LAW UPD	governance ember orientation
4	
Would you recommend this event to other trustees?	
☐ Yes ☐ No ☐ Maybe	
You may provide additional comments to SamCERA's CEO.	
By signing below, I certify that I participated in the activities described claim the indicated amount of education credit hour(s).	above and am entitled to
Trustee Signature (print this form and sign)  D. SPUNELLO LLO	2/28/17

**NOTE:** Please return this completed form to SamCERA's Executive Secretary prior to the mailing of the Board packet, so it can be included in that month's Consent Agenda.



Trustee Name ERIC TASHMAN		Date(s) of Event FEB 3,2017
Education Event Name CALAPRS TRUSTEE RO	UND TABLE (SAN JO	SE)
Event Provider		<u> </u>
CALAPRS		
Type of Participation: Attended Event ☒ Listened to Audio/Watched Video ☐	Eligible Credit: Total hours for sessions you p (Staff may adjust hours if the certificate that reflects differe	provider issues an education
This event satisfies the following requirer Government Code section 31522.8:	ments of the Board of Retireme	nt's Education Policy and
Topic: (Check all that apply)		
☐ Fiduciary responsibilities	☐ Disability evaluat	ion
☐ Ethics	☐ Fair hearings	
☐ Benøfits administration	☐ Pension fund gov	rernance ·
Actuarial matters	☐ New board mem	ber orientation
☐ Pension funding	□ Other:	
$\square$ Pension fund investments and invest	ment	
program management		
Summary Report		
What concepts or information did you lea	arn about?	
IN DEPTH DISCUSS	ion of Action	LAZ AJSUMTUNS
COHOALATUE ANALY	210	
REVIEW OF INVESTIRE	NI PRACTANITES	USING FUTURES
240MD CUA		
Would you recommend this event to other	er trustees?	
□-Yes □ No	□ Maybe	
You may provide additional comments to	SamCERA's CEO.	
By signing below, I certify that I participal claim the indicated amount of education		bove and am entitled to
Trustee Signature for this form and si	gn) Dațe	12817
	T	, ,

**NOTE:** Please return this completed form to SamCERA's Executive Secretary prior to the mailing of the Board packet, so it can be included in that month's Consent Agenda.



Trustee Name		Date(s) of Event
Mark Batte	Mar 5-6 2017	
Education Event Name	L & 3 a	
Calaprs General	Assembly	
Event Provider		
Calaprs		Ì
Type of Participation:	Eligible Credit:	12
Attended Event 🖸	Total hours for sessi	ons you participated in: 12
Listened to Audio/Watched Video	○ □   (Staff may adjust ho certificate that reflec	urs if the provider issues an education
This event satisfies the following re Government Code section 31522.8	,	Retirement's Education Policy and
	, <b>,</b>	•
Topic: (Check all that apply)	pmmps 0 . 3 4346	
☑ Fiduciary responsibilities		ty evaluation
☐ Ethics ☐ Benefits administration	☐ Fair hea	_
☑ Actuarial matters		fund governance ard member orientation
☑ Pension funding		ard member offendation
☐ Pension fund investments and		1-1-1-1-1-1-1-1-1-1-1-1-1-1-1-1-1-1-1-
program management	mvesement	
Summary Report		
· ·		
What concepts or information did		a nublic manaina alama. Hadata an
		ig public pension plans. Update on king the portfolio. Remarks on how pensi
funds can access a California		ding the portiono. Hernanks of now pensi
Tarras Carr accouss a Camorria	THIO VALIOTE FOR COLO	
Would you recommend this event	to other trustees?	
☑ Yes ☐ No	□ Maybe	,
You may provide additional comm	ents to SamCERA's CEO.	
By signing below, I certify that I pa claim the indicated amount of edu	•	scribed above and am entitled to
Trustée Signature (print this form	and sign)	Date
1/1/1/18		3/9/2017
Y CC CC		UIUIL
NOTE: Please return this complete	d form to SamCERA's Execut	ive Secretary prior to the mailing of the
Board packet, so it can be included	,	, ,

File Name: TrusteeParticipationSummaryReport.docx



Trustee Name		Date(s) of Event	
Susan Lee		3/5-3/7/2017	
Education Event Name Managatina Deeper	Waters Alrea	d	
Event Provider Calaprs			
Type of Participation: Attended Event \□ _ Listened to Audio/Watched Video □	Eligible Credit: Total hours for sessions (Staff may adjust hours certificate that reflects	if the provider issues an education	
This event satisfies the following requirer Government Code section 31522.8:	ments of the Board of Re	tirement's Education Policy and	
Topic: (Check all that apply)  ☐ Fiduciary responsibilities ☐ Ethics ☐ Benefits administration ☐ Actuarial matters ☐ Pension funding ☐ Pension fund investments and invest program management	□ New board □ Other:		
Summary Report			
What concepts or information did you lea	arn about?		
Factors drawy fracting W	n other imestrect ok = life expects	or Cursis Pusk offset as defined by the Investment Co ucy plans, prombet Condition	insulha rs
Would you recommend this event to other	er trustees?		
□ Yes □ No	Maybe		
You may provide additional comments to	SamCERA's CEO.		
By signing below, I certify that I participal claim the indicated amount of education		ribed above and am entitled to	
Trustee Signature (brint this form and si	ign)	Date 3-22-17	

**NOTE:** Please return this completed form to SamCERA's Executive Secretary prior to the mailing of the Board packet, so it can be included in that month's Consent Agenda.



Frustee Name		Date(s) of Event	
David Spinello		March 5th-7th, 2017	
Education Event Name		ANALYSIA A SANTIA A VALLETIL ON MANY SI E CITE	
CALAPRS GENERAL ASSEMBEL	Υ		
Event Provider			
CALAPRS			
Type of Participation:	Eligible Credit:	//-	
Attended Event 🗔	Total hours for sessions y	ou participated in:	
Listened to Audio/Watched Video 🗆	(Staff may adjust hours if certificate that reflects di	the provider issues an education fferent hours.)	
This event satisfies the following require Government Code section 31522.8:	ements of the Board of Retir	ement's Education Policy and	
Topic: (Check all that apply)	Power		
☐ Fiduciary responsibilities	☐ Disability eva		
☐ Ethics	☐ Fair hearings		
☐ Benefits administration	Pension fund		
Actuarial matters		nember orientation	
APension funding		AND THE RESIDENCE OF TH	
A.Pension fund investments and investments and investment	tment		
Summary Report			
What concepts or information did you le	earn about?		
	#AMAR-II		
Would you recommend this event to otl	nas turetase7	, <u>I. (1).</u>	
vooda you recommend this event to ou	del thagrees:		
Yes 🗆 No	□ Maybe		
You may provide additional comments t	o SamCERA's CEO.		
By signing below, I certify that I particip: claim the indicated amount of education		ed above and am entitled to	
Trustee Signature (print this form) and	sign) D	ate	
DAVID SPINELLO		3/21/17	
		, , , , , , , , , , , , , , , , , , ,	

**NOTE:** Please return this completed form to SamCERA's Executive Secretary prior to the mailing of the Board packet, so it can be included in that month's Consent Agenda.



Trustee Name			Date(s) of Event
PAUL HACKLEMAN		MAN	March 13-15,2017
Education Eve	ent Name		
IFEBP I	Investments Ins	titute	
Event Provide	er		
IFEBP			
Type of Partic	The state of the s	Eligible Credit:	10.5
Attended Eve			ns you participated in: 12.5
Listened to Au	udio/Watched Video 🗆	(Staff may adjust house certificate that reflect	rs if the provider issues an education ss different hours.)
	ofies the following requiode section 31522.8:	rements of the Board of R	etirement's Education Policy and
Topic: (Check	all that apply)		
☐ Fiduciary re	esponsibilities	☐ Disability	evaluation
☐ Ethics		☐ Fair hear	ings
□ Benefits ad	ministration	☐ Pension f	fund governance
☐ Actuarial m	atters	☐ New boa	rd member orientation
☐ Pension fur	nding	☐ Other:	
☑ Pension fur	nd investments and inve	estment	
program man	agement		
Summary Repo	ort		
What concepts	or information did you	learn about?	
			NTERNATION REGIONS, DELEGATING
INVESTMEN	TOECISIONS, PASS	IVE US ACTIVE STIZATI	EGES, SOCIAL SECORITY OPTIONS,
APPROPRIATI	E RESOURE'S FOR	ASSET ALLOCATION	STRATEGIES, USE OF "TAILRISK" AN
			SEN LOSES ACTERNATIVE INVESTING
Would you reco	ommend this event to d	O REAL ESTATE ST other trustees?	(IZALEGES
X Yes	□ No	☐ Maybe	
You may provid	de additional comments	to SamCERA's CEO.	
	w, I certify that I partic ated amount of educati		cribed above and am entitled to
Trustee Signat	ture (print this form an	d sign)	Date
	u ducker		3-22-17
			Company of the state of the

**NOTE:** Please return this completed form to SamCERA's Executive Secretary prior to the mailing of the Board packet, so it can be included in that month's Consent Agenda.

File Name: TrusteeParticipationSummaryReport.docx



Trustee Name		Date(s) of Event	
Shirley Tourel			
<b>Education Event Name</b>			
IFEBP Investmen	ts Institute	:	
Event Provider			
IFEBP			
Type of Participation: Attended Event 🛎	, –	le Credit:	ns you participated in: 10
Listened to Audio/Watched			s if the provider issues an education
	, ,,	•	different hours.)
This event satisfies the follow Government Code section 3:		of the Board of Re	etirement's Education Policy and
Topic: (Check all that apply	)		
☐ Fiduciary responsibilities		☐ Disability	evaluation
☐ Ethics		🗆 Fair heari	ngs
☐ Benefits administration			und governance
☐ Actuarial matters			rd member orientation
☐ Pension funding		☐ Other:	
☑ Pension fund investment	ts and investment		
program management			
Summary Report	. •		
What concepts or information			
Current and future			
			stments, and real estate;
			w the current portfolio
Monta bettorm witer	T cite ecotion?	A TR WOL GO	<u>ing well (e.g. stress</u> test
Would you recommend this	event to other trust	tees?	
□ Yes □ No	ŽMM	1aybe	
You may provide additional o	comments to SamCE	ERA's CEO.	
By signing below, I certify the claim the indicated amount			ribed above and am entitled to
Trustee Signature (print thi	s form and sign)		Date
GWW My	<b>!</b> /		3/22/DN7
/ / T			

**NOTE:** Please return this completed form to SamCERA's Executive Secretary prior to the mailing of the Board packet, so it can be included in that month's Consent Agenda.

# SAN MATEO COUNTY EMPLOYEES' RETIREMENT ASSOCIATION Board of Retirement

March 28, 2017

Agenda Item 4.10

TO:

**Board of Retirement** 

FROM:

Scott Hood, Chief Executive Officer

SUBJECT:

Amendment of SamCERA's Placement Agent Policy

#### Staff Recommendation

Adopt a resolution amending SamCERA's Placement Agent Policy.

#### Background

A placement agent is, generally speaking, a person directly or indirectly retained by an external investment manager or an investment fund, who acts as a finder, solicitor, marketer, consultant, broker, or other intermediary in connection with the offer or sale of the investment to the Board.

In 2010, Government Code Section 7513.85 became effective and it requires all public pension systems to adopt a policy requiring the disclosure of fees paid to placement agents, and requires the disclosure of campaign contributions and gifts made by placement agents to retirement board members. It also prohibits a public pension system from entering into any agreement with an external investment manager that does not provide written consent to comply with the policy. An external investment manager or placement agent that violates the policy is prohibited from soliciting new investments from the system for five (5) years from the time of violation, unless the Board reduces this time period.

In 2010, SamCERA adopted a "Disclosure of Placement Agent Fees, Gifts and Campaign" policy which was amended in 2011 to reflect a statutory change to the definitions "External Manager", "Placement Agent" and other related terms.

#### Discussion

Since the Board's adoption of the Policy, staff has ensured that every investment contract (e.g. public equities, private equity or alternatives) requires compliance with the Placement Agent Policy and that a completed Placement Agent Disclosure Form is timely submitted. Although not required by statute, the original policy directed staff to provide quarterly reports summarizing the disclosure of placement agents. Those reports, for a variety of reasons, were not ultimately submitted to the Board. One of the reasons is that only a couple public equity investments used placement agents, and those placement agents were internal marketing staff. The private equity investments tend to use placement agents, who interact with our investment consultant, not the Board or staff.

# SAN MATEO COUNTY EMPLOYEES' RETIREMENT ASSOCIATION Board of Retirement

Staff recommends that as part of the due diligence write-up given to the Board at the time the investment decision is brought to the Board, staff will include information on whether a placement agent was used, the name of the placement agent, and the compensation methodology used by the external manager for the placement agent's services. Receiving this information at the time of the decision is better than a summary report at a later date. The proposed amended policy reflects this change and makes the following other content changes:

- The Policy currently provides that staff must confirm that the disclosure form is received within 45 days of the time investment discussions are initiated, but in any event, prior to the completion of due diligence and any recommendation to proceed with the contract or amendment. The proposed change provides that the form must be received within 45 days of the time of the execution of the investment contract or amendment. This change is needed because staff currently receives the completed form after the side letter and all documents have been executed.
- The Policy currently provides that the external manager must update the information on the disclosure form with 14 days, the proposed amendment extends it to 30 days. This reflects requests by external managers for more time.
- The Policy currently provides that in the event that there was an intentional material omission or inaccuracy in the form or any other violation of the Policy, SamCERA is entitled to the greater of the reimbursement of any management or advisory fees paid by SamCERA for the prior two years or an amount equal to the amounts paid or promised to be paid to the Placement Agent. Staff believes that it is more appropriate for it to read that "SamCERA reserves the right to reimbursement of any management or advisory fees paid by SamCERA from the date of violation to the date of the imposition of the fees."

The amended Policy would apply to all new investments or amendments to existing investments, as defined in the Policy.

#### Attachments

Proposed Amendments to the Placement Agent Policy (Redlined Version) Resolution Amending the Placement Agent Policy Proposed Amendments to the Placement Agent Policy (Clean Version)





#### PLACEMENT AGENT FEES, GIFTS, AND CAMPAIGN DISCLOSURE POLICY

#### **This-CONTRIBUTIONS**

Adopted by the Board of Retirement
December 14, 2010, last amended October 25, 2011

This policy is effective immediately upon adoption. This policy is intended to supplement any applicable provisions of state or federal law, which shall govern in the event of any inconsistency.

#### I. PURPOSE

This Policy sets is adopted pursuant to the requirements set forth the circumstances under which in Government Code Section 7513.85 to help ensure that the San Mateo County Employees' Retirement Association (SAMCERA) shall require the disclosure of payments to Placement Agents, SamCERA) investment decisions are made solely on the merits of the investment opportunity. This Policy requires broad, timely, and updated disclosure of all Placement Agents, as that term is defined by Government Code section 7513.8, their relationships, compensation and fees.

#### II. APPLICATION

<u>This Policy</u>in connection with <u>SAMCERA</u> investments in or through <u>External Managers</u>, as that term is defined by <u>Government Code section 7513.8</u>. <u>This Policy is intended to apply applies</u> broadly to <u>all of the typesevery type</u> of

<u>SamCERA</u> investment <u>partners</u> with <u>whom SAMCERA</u> does <u>business, managers</u> including the general partners, <u>managers</u>, investment <u>managers and</u> sponsors of hedge funds, private equity funds, real estate funds and infrastructure funds, as well as <u>investment managers retained pursuant to a contract. SAMCERA adopts this Policy to require broad, timely, and <u>updated disclosure of all Placement Agent relationships, compensation and fees. The goal of this public equity investment managers.</u></u>

<u>This</u> Policy is to help ensure that *SAMCERA* investment decisions are made solely on the merits of the investment opportunity by individuals who owe a fiduciary duty to *SAMCERA*.

#### II. APPLICATION

#### -as amended

This Policy applies to all agreements with External Managers that are entered into after the date this Policy is adopted. This Policy also applies to and all existing agreements with External Managers—if, after the date this amended Policy is adopted, the agreement is amended in any way to continue, terminate, or extend the term of the agreement or the investment period, increase the commitment of funds by SAMCERASamCERA or increase or accelerate the fees or compensation payable to the External Manager (Referred to hereafter as "Amendment".) In the case of an Amendment, the disclosure provisions of this Policy shall apply to the Amendment and not to the original agreement.

#### III. RESPONSIBILITIES

#### A.—\_\_The Board is responsible for:

- 1. not Not entering into any agreement with an External Manager that does not agree in writing to comply with this policy.
- 2. <u>notNot</u> entering into any agreement with an External Manager who has violated this policy within the previous five years. However, this prohibition may be reduced by a majority vote of the <u>boardBoard</u> at a public session upon a showing of good cause.

#### B. — Each External Manager is responsible for:

- 1. <u>Providing a statement in writing Executing an agreement</u> that <u>provides</u> the External Manager will comply with this policy.
- 2. Providing the following information to the <u>SAMCERASamCERASamCERAS</u> Investment Staff within 45 days of the time investment discussions are initiated

by the External Manager, but in any event, prior to the completion of due diligence. In the case of Amendments, the Placement Agent Information Disclosure is required prior to execution of the Amendment.

- a. Disclosure of payments or compensation by the External Manager or any of its principals, employees, agents or affiliates, directly or indirectly, to any person or entity to act as a Placement Agent in connection with <u>SAMCERASamCERA</u> investments.
- b. A resume for each officer, partner, principal of the Placement Agent detailing the person's education, professional designations, regulatory licenses and investment and work experience. If any such person is a current or former <u>SAMCERASamCERA</u> Board Member, employee or Consultant or a member of the immediate family of any such person, this fact shall be specifically noted.
- c. A description of any and all compensation of any kind provided or agreed to be provided to a Placement Agent, including the nature, timing and value thereof. Compensation to Placement Agents shall include, but not be limited to, compensation to third parties as well as employees of the External Manager who solicit or market investments to <a href="SAMCERASamCERA">SAMCERASamCERA</a> or who are paid based upon investment commitments secured by such employees.
- d. A description of the services to be performed by the Placement Agent and a statement as to whether the Placement Agent is –utilized by the External Manager with all prospective clients or only with a subset of the External Manager's prospective clients.
- e. A written copy of any and all agreements between the External Manager and the Placement Agent.
- f. A statement whether the placement agent, or any of its affiliates, are registered with the Securities and Exchange Commission or the Financial Industry Regulatory Association, or any similar regulatory agent in a country other than the United States, and the details of that registration or explanation as to why no registration is required.
- g. A statement whether the placement agent, or any of its affiliates, is registered as a lobbyist with any state or national government.
- h. The names of any current or former <u>SAMCERASamCERA</u> Board Members, employees, or Consultants who suggested the retention of the

Placement Agent.

- 3. Providing an update of any changes to any of the information provided pursuant to section B.2 above within 1430 calendar days of the date that the External Manager knew or should have known of the change in information.
- 4. Representing and warranting the accuracy of the information described in section B.2 above.
- 5. Causing its engaged Placement Agent to disclose, prior to acting as a Placement Agent to **SAMCERA**, SamCERA:

all

- a. <u>All</u> campaign contributions made by the Placement Agent to any publicly elected <u>SAMCERASamCERA</u> Board Member during the prior 24-month period. Additionally, any subsequent campaign contribution made by the Placement Agent to any publicly elected <u>SAMCERASamCERA</u> Board Member during the time the Placement Agent is receiving compensation in connection with a <u>SAMCERASamCERA</u> investment shall also be disclosed.
- b. <u>allAll</u> gifts, as defined in Government Code Section 82028, given by the Placement Agent to any <u>SAMCERASamCERA</u> Board Member during the prior 24-month period. Additionally, any subsequent gift made by the Placement Agent to any <u>SAMCERASamCERA</u> Board Member during the time the Placement Agent is receiving compensation in connection with a <u>SAMCERASamCERA</u> investment shall also be disclosed.
- 6. <u>SAMCERASamCERA</u> reserves the right to deem the failure to disclose the information required by 5(a) and 5(b) as a material breach of the agreement with the External Manager.

#### C. SAMCERA SamCERA Investment Staff ("Staff") are responsible for:

- Providing External Managers with a copy of this Policy at the time that discussions are initiated with respect to a prospective investment or engagement.
- 2. Confirming that the information in section B above has been received within 45 days of the time investment discussions are initiated, but in any event, prior to the completion of due diligence and any recommendation to proceed with the the execution of the investment

contract or Amendment.

- 3. For new contracts and amendments to contracts existing as of the date of the initial adoption of this Policy, securing the agreement of the External Manager in the final written agreement between <a href="SAMCERASamCERA">SAMCERASamCERA</a> and the External Manager to provide in the event that there was or is an intentional material omission or inaccuracy in the Placement Agent Information Disclosure or any other violation of this Policy, <a href="SAMCERA">SAMCERA is entitled to SamCERA reserves</a> the <a href="greater of the right to">greater of the right to</a> reimbursement of any management or advisory fees paid by <a href="SAMCERA">SAMCERA for the prior two</a> years or an amount <a href="equal-SamCERA">equal-SamCERA</a> from the date of violation to the amounts paid or promised to be paid to the Placement Agent as a resultdate of the <a href="SAMCERA">SAMCERA</a> investment; and imposition of the fees.
- 4. Prohibiting any External Manager or Placement Agent from soliciting new investments from <a href="SAMCERASamCERA">SAMCERASamCERA</a> for five years after they have committed a material violation of this Policy; provided, however, that <a href="SAMCERA'sSamCERA's">SAMCERA's Board</a>, by majority vote at a noticed, public meeting, may reduce this prohibition upon a showing of good cause.
- 5. Providing a quarterly report to the Board containing (a) the names and amount of compensation agreed to be provided to each with Placement Agent by each External Manager as reported in information relating to each investment at the time the investment is brought to the Board for its decision.
- <u>6 Maintaining Placement Agent Information Disclosures, and (b) as a public record and reporting to the Board any a material violations violation</u> of this Policy; and maintaining the report as a public record.

#### Adopted IV. DEFINITIONS:

The following definitions are current as of October 9, 2011. Should the legislature subsequently amend the definitions below, the definition of these terms as amended shall supersede the definitions contained in this policy.

As defined in California Government Code section 7513.8 "External Manager" means either of the following: (1) a Person who is seeking to be, or is, retained by a board or an Investment Vehicle to manage a portfolio of securities or other assets for compensation; (2) a Person who manages an Investment Fund and who offers or sells, or has offered or sold, an ownership interest in the Investment Fund to a board or an Investment Vehicle. (All code section references are to the Government Code, unless otherwise noted.)

As defined in section 7513.8, "**Person**" means an individual, corporation, partnership, limited partnership, limited liability company, or association, either domestic or foreign.

As defined in section 7513.8, "Investment Vehicle" means a corporation, partnership, limited partnership, limited liability company, association, or other entity, either domestic or foreign, managed by an External Manager in which a board is the majority investor and that is organized in order to invest with, or retain the investment management services of, other External Managers.

As defined in section 7513.8, "Investment Fund" means a private equity fund, public equity fund, venture capital fund, hedge fund, fixed income fund, real estate fund, infrastructure fund, or similar pooled investment entity that is, or holds itself out as being, engaged primarily, or proposes to engage primarily, in the business of investing, reinvesting, owning, holding, or trading securities or other assets. Notwithstanding the preceding sentence, an investment company that is registered with the Securities and Exchange Commission pursuant to the Investment Company Act of 1940 (15 U.S.C. Sec. 80a-1 et seq.) and that makes a public offering of its securities is not an Investment Fund.

As defined in section 7513.8, "Placement Agent" means any Person directly or indirectly hired, engaged, or retained by, or serving for the benefit of or on behalf of, an External Manager or an Investment Fund managed by an External Manager, and who acts or has acted for compensation as a finder, solicitor, marketer, consultant, broker or other intermediary in connection with the offer or sale to a board or an Investment Vehicle either of the following: in the case of an External Manager as defined in subpart (1) of the definition of an External Manager; in the case of an External Manager as defined in subpart (2) of the definition of an External Manager, an ownership interest in an Investment Fund managed by the External Manager. Notwithstanding the preceding sentence, an individual who is an employee, officer, director, equityholder, partner, member, or trustee of an External Manager and who spends one-third or more of his or her time, during a calendar year, managing the securities or assets owned, controlled, invested, or held by the External Manager is not a Placement Agent.



#### SAN MATEO COUNTY EMPLOYEES RETIREMENT ASSOCIATION

#### PLACEMENT AGENT DISCLOSURE AND SEC COMPLIANCE FORM

The Board of Retirement ("Board") of the San Mateo County Employees Retirement Association ("SamCERA") has adopted a Placement Agent Policy ("Policy"), a copy of which is attached as Attachment No.1. For the purposes of compliance with the Policy and the proper completion of this form, please refer to the definitions of "External Manager", "Person", "Placement Agent", "Investment Fund", "Investment Vehicle", and "Compensation" as set forth in California Government Code section 7513.8 and reflected in the attached Policy. Under the Policy, each External Manager must complete and deliver this Disclosure Form to SamCERA prior to SamCERA investing any money with that manager.

For purposes of this disclosure, "you" means the External Manager identified below and its affiliates, including the External Manager's and affiliates' respective officers, directors, partners, members, employees, contractors, and agents.

Name of External Manager

Name of External Manager.
Contact information for External Manager:
Address:
Contact Person:
Contact Information:
PART ONE: USE OF PLACEMENT AGENTS
1. Have you used a Placement Agent in connection with the Proposed Investment?
<u>Yes</u> <u>No</u>
2. Will a Placement Agent receive compensation from you if SamCERA invests in the Proposed Investment?

	Yes	No	=
			complete the remainder of the Disclosure tions, go to directly to PART TWO.
3.	The name of	the Placement Agent	<del>is:</del>
4.	Please descri	be the relationship be	etween you and the Placement Agent.
Agent	detailing the property detailing the property details and the property	person's education, p	ficer, partner, or principal of the Placement rofessional designations, regulatory licenses, ease identify below all persons whose resumes
<del>provid</del> in con	ed, to the Place ection with t	eement Agent or to a he Placement Agent's	ensation of any kind provided, or agreed to be third party at the behest of the Placement Agent, work for the External Manager on the nCERA investing in the Proposed Investment.
		be in detail the service Proposed Investment	res to be performed by the Placement Agent in
			olely responsible for payment of the Placement on if not a monetary fee?

If "No", explain:
b. Will any part of the fee or other compensation be paid or provided directly or indirectly by SamCERA, the Investment Vehicle, the Investment Fund, or any investor(s) in the Investment Vehicle or in the Investment Fund?
<u>Yes</u> <u>No</u>
If "Yes", explain:
<del></del>
9. Please list the name(s) of all current and former Board members, employees, and consultants and member(s) of the immediate family of any such person that are either employed or receiving compensation of any kind provided, or agreed to be provided, directly or indirectly from the Placement Agent in connection with the Proposed Investment or as a result of SamCERA investing in the Proposed Investment. If none, enter "none" below.
10. Please list the name(s) of any current or former Board members, employees, and consultants who suggested the retention of the Placement Agent in connection with the Proposed Investment. If none, enter "none" below.
11. Please confirm that the Placement Agent, and any affiliates, as applicable, is/are registered with the Securities and Exchange Commission or the Financial Industry Regulatory Association or any similar state regulatory agency, or any similar regulatory agency in a country other than the United States. Please describe the details of each registration. If the Placement Agent is not registered with any regulatory agency, please explain why no registration is required.

Any External Manager or Placement Agent that violates the Policy shall not solicit new investments from SamCERA for five years after the violation was committed. However, this prohibition may be reduced by a majority vote of the Board at a public session upon a showing of good cause.

Your attention is drawn to Sections 7513.87 and 7513.9 of the California Government Code relating to Placement Agents. Please note, there may be other laws relevant to Placement Agents, and you and any Placement Agent you engage with respect to managing or seeking to manage SamCERA assets are strongly encouraged to consult your own legal counsel. *Please note that San Mateo County does not have a policy or ordinance regarding lobbyist registration*.

Please further note that these statutes may be amended from time to time and the language below is law as it reads as of October 9, 2011.

#### California Government Code section 7513.87:

- (a) A person acting as a placement agent in connection with any potential system investment made by a local public retirement system shall file any applicable reports with a local government agency that requires lobbyists to register and file reports and shall comply with any applicable requirements imposed by a local government agency pursuant to Section 81013.
- (b) This section does not apply to either of the following:
- —(1) An individual who is an employee, officer, director, equity holder, partner, member, or trustee of an external manager who spends one-third or more of his or her time, during a calendar year, managing the securities or assets owned, controlled, invested, or held by the external manager.
- —(2) An employee, officer, or director of an external manager, or of an affiliate of an external manager, if all of the following apply:
- (A) The external manager is registered as an investment adviser or a broker-dealer with the Securities and Exchange Commission or, if exempt from or not subject to registration with the Securities and Exchange Commission, any appropriate state securities regulator.
- —(B) The external manager is participating in a competitive bidding process, such as a request for proposals, or has been selected through that process and is providing services pursuant to a contract executed as a result of that competitive bidding process.
- (C) The external manager, if selected through a competitive bidding process described in subparagraph (B), has agreed to a fiduciary standard of care, as defined by the standards of conduct applicable to the retirement board of a public pension or retirement system and set forth in Section 17 of Article XVI of the

California Constitution, when managing a portfolio of assets of a public retirement system in California

California Government Code section 7513.89:

(a) Any placement agent, prior to acting as a placement agent in connection with any potential system investment, shall disclose to the board all campaign contributions made by the placement agent to any elected member of the board during the prior 24 month period. Additionally, any subsequent campaign contribution made by the placement agent to an elected member of the board during the time the placement agent is receiving compensation in connection with a system investment shall also be disclosed.

(b) Any placement agent, prior to acting as a placement agent in connection with any potential system investment, shall disclose to the board all gifts, as defined in Section 82028, given by the placement agent to any member of the board during the prior 24 month period. Additionally, any subsequent gift given by the placement agent to any member of the board during the time the placement agent is receiving compensation in connection with a system investment shall also be disclosed.

#### PART TWO: SEC COMPLIANCE

You are expected to comply with all applicable laws, ordinances, rules, and regulations pertaining to investment advisers and the use of placement agents.

The U.S. Securities and Exchange Commission ("SEC") has adopted rules governing political contributions by certain investment advisors to certain officials". "Official" is defined in 17 CFR 275.206(4)-5 as "any person (including any election committee for the person) who was, at the time of the contribution, an incumbent, candidate or successful candidate for elective office of a government entity, if the office: (i) is directly or indirectly responsible for, or can influence the outcome of, the hiring of an investment adviser by a government entity; or (ii) has authority to appoint any person who is directly or indirectly responsible for, or can influence the outcome of, the hiring of an investment adviser by a government entity."<sup>1</sup>

Six members of SAMCERA's Board are elected by various member constituencies (two by general members, one by safety members, one alternate for safety members, one by retired member and one retiree alternate).

The San Mateo County Board of Supervisors, who are elected by the electorate of the County of San Mateo, appoint four members of the Board. The County Treasurer Tax Collector is elected by the electorate of the County of San Mateo.

<sup>&</sup>lt;sup>1</sup> 17 CFR 275.206(4) 5(f)(6)

Generally, investment advisers are prohibited from providing inveservices for compensation within two years after making a politic official in violation of the SEC rule. SAMCERA could be adverse covered associate made a prohibited political contribution.	al contribution to an	<del>a</del>
1. Have you or a "covered associate" made a political "contrast the quoted terms are defined in 17 CFR 205.206(4) 5 (the "Regmake it unlawful under the Regulation for you to provide investment for compensation to SAMCERA?	gulation") that would	
<u>Yes</u> <u>No</u>		
If "Yes", explain:		
		<u>=</u>
Please note, there are other relevant SEC compliance issues apart contributions. You are encouraged to consult your own legal course.		<del>_</del>
By signing below, you are certifying you are in compliance with a regulations relating to investment advisers and placement agents.	all SEC rules and	
PART THREE: CERTIFICATION		
This form, completed and signed by you, will be incorporated into contract or other agreement pursuant to which you manage assets		a <del>ny</del>
By signing below, you represent and warrant that the information attached hereto, is true and correct. Furthermore, you understand relying upon your representations and warranties in determining to provide investment advisory services to SAMCERA. You agree information in writing within ten days of any happenings that rend untrue or inaccurate.	that SAMCERA is whether to engage you be to update this	<del>U</del>
The execution and delivery of this form has been duly authorized by the undersigned.	by all necessary action	<del>)n</del>
Name of External Manager:		
By:	<del>_</del>	
Name:		
Title:	= December	1.4
Date:	<u> </u>	14,

Page 13 of 14

2010 Amended October 25, 2011 Amended March 28, 2017

#### SAN MATEO COUNTY EMPLOYEES' RETIREMENT ASSOCIATION

#### RESOLUTION 2017-06

#### **RESOLUTION AMENDING SAMCERA'S PLACEMENT AGENT POLICY**

WHEREAS, pursuant to Government Code §7513.85, in 2010, the Board adopted a policy requiring the disclosure of payments to placement agents in connection with SamCERA investments in or through external managers; and

Whereas, through its experience of implementing the Policy since 2010, staff recommends and this Board has determined that, in addition to formatting and editorial changes, the Policy should be modified to provide that: (a) as part of the due diligence write-up given to the Board at the time of the investment decision, staff will include information relating to placement agent disclosure; (b) if any information needs to be updated on the disclosure form, the external manager shall provide the update within 30 days; and (c) for certain violations of the Policy, SamCERA reserves the right to reimbursement of any management or advisory fees paid by SamCERA from the date of violation to the date of the imposition of the fees.

**WHEREAS**, the Board has reviewed the proposed amendments to the policy and also now desires to make such changes;

**Now, THEREFORE, BE IT RESOLVED**, that the SamCERA Placement Agent Policy be revised to read as set forth in the attached document.

\* \* \* \* \*

Regularly passed and adopted, by the San Mateo County Employees' Retirement Association, Board of Retirement, on March 28, 2017.

Ayes, Trustees:	
Noes, Trustees:	
Absent, Trustees:	
Abstain, Trustees:	
Shirley Tourel, Secretary	
SamCERA	



#### PLACEMENT AGENT DISCLOSURE POLICY

This amended policy is effective immediately upon adoption. This policy is intended to supplement any applicable provisions of state or federal law, which shall govern in the event of any inconsistency.

#### I. PURPOSE

This Policy is adopted pursuant to the requirements set forth in Government Code Section 7513.85 to help ensure that the San Mateo County Employees' Retirement Association (SamCERA) investment decisions are made solely on the merits of the investment opportunity. This Policy requires broad, timely, and updated disclosure of all Placement Agents, as that term is defined by Government Code section 7513.8, their relationships, compensation and fees.

#### II. APPLICATION

This Policy applies broadly to every type of SamCERA investment manager including general partners, sponsors of hedge funds, private equity funds, real estate funds and infrastructure funds, as well as public market investment managers.

This Policy, as amended, applies to all agreements with External Managers that are entered into after the date this Policy is adopted and all existing agreements if, after the date this amended Policy is adopted, the agreement is amended to continue, terminate, or extend the term of the agreement or the investment period, increase the commitment of funds by SamCERA or increase or accelerate the fees or compensation payable to the External Manager (Referred to hereafter as "Amendment".) In the case of an Amendment, the disclosure provisions of this Policy shall apply to the Amendment and not to the original agreement.

#### III. RESPONSIBILITIES

#### A. The Board is responsible for:

- 1. Not entering into any agreement with an External Manager that does not agree in writing to comply with this policy.
- 2. Not entering into any agreement with an External Manager who has violated this policy within the previous five years. However, this prohibition may be reduced by a majority vote of the Board at a public session upon a showing of good cause.

#### B. Each External Manager is responsible for:

- 1. Executing an agreement that provides the External Manager will comply with this policy.
- 2. Providing the following information to SamCERA Investment Staff within 45 days of the time investment discussions are initiated by the External Manager, but in any event, prior to the completion of due diligence. In the case of Amendments, the Placement Agent Information Disclosure is required prior to execution of the Amendment.
  - a. Disclosure of payments or compensation by the External Manager or any of its principals, employees, agents or affiliates, directly or indirectly, to any person or entity to act as a Placement Agent in connection with SamCERA investments.
  - b. A resume for each officer, partner, principal of the Placement Agent detailing the person's education, professional designations, regulatory licenses and investment and work experience. If any such person is a current or former SamCERA Board Member, employee or Consultant or a member of the immediate family of any such person, this fact shall be specifically noted.
  - c. A description of any and all compensation of any kind provided or agreed to be provided to a Placement Agent, including the nature, timing and value thereof. Compensation to Placement Agents shall include, but not be limited to, compensation to third parties as well as employees of the External Manager who solicit or market investments to SamCERA or who are paid based upon investment commitments secured by such employees.
  - d. A description of the services to be performed by the Placement Agent and a statement as to whether the Placement Agent is utilized by the External Manager with all prospective clients or only with a subset of the External Manager's prospective clients.

- e. A written copy of any and all agreements between the External Manager and the Placement Agent.
- f. A statement whether the placement agent, or any of its affiliates, are registered with the Securities and Exchange Commission or the Financial Industry Regulatory Association, or any similar regulatory agent in a country other than the United States, and the details of that registration or explanation as to why no registration is required.
- g. A statement whether the placement agent, or any of its affiliates, is registered as a lobbyist with any state or national government.
- h. The names of any current or former SamCERA Board Members, employees, or Consultants who suggested the retention of the Placement Agent.
- 3. Providing an update of any changes to any of the information provided pursuant to section B.2 above within 30 calendar days of the date that the External Manager knew or should have known of the change in information.
- 4. Representing and warranting the accuracy of the information described in section B.2 above.
- 5. Causing its engaged Placement Agent to disclose, prior to acting as a Placement Agent to SamCERA:
  - a. All campaign contributions made by the Placement Agent to any publicly elected SamCERA Board Member during the prior 24-month period. Additionally, any subsequent campaign contribution made by the Placement Agent to any publicly elected SamCERA Board Member during the time the Placement Agent is receiving compensation in connection with a SamCERA investment shall also be disclosed.
  - b. All gifts, as defined in Government Code Section 82028, given by the Placement Agent to any SamCERA Board Member during the prior 24-month period. Additionally, any subsequent gift made by the Placement Agent to any SamCERA Board Member during the time the Placement Agent is receiving compensation in connection with a SamCERA investment shall also be disclosed.
- 6. SamCERA reserves the right to deem the failure to disclose the information required by 5(a) and 5(b) as a material breach of the agreement with the External Manager.

#### C. SamCERA Investment Staff ("Staff") are responsible for:

- 1. Providing External Managers with a copy of this Policy at the time that discussions are initiated with respect to a prospective investment or engagement.
- 2. Confirming that the information in section B above has been received within 45 days of the time the execution of the investment contract or Amendment.
- 3. For new contracts and amendments to contracts existing as of the date of the initial adoption of this Policy, securing the agreement of the External Manager in the final written agreement between SamCERA and the External Manager to provide in the event that there was or is an intentional material omission or inaccuracy in the Placement Agent Information Disclosure or any other violation of this Policy, SamCERA reserves the right to reimbursement of any management or advisory fees paid by SamCERA from the date of violation to the date of the imposition of the fees.
- 4. Prohibiting any External Manager or Placement Agent from soliciting new investments from SamCERA for five years after they have committed a material violation of this Policy; provided, however, that SamCERA's Board, by majority vote at a noticed, public meeting, may reduce this prohibition upon a showing of good cause.
- 5. Providing the Board with Placement Agent information relating to each investment at the time the investment is brought to the Board for its decision.
- 6. Maintaining Placement Agent Information Disclosures as a public record and reporting to the Board any a material violation of this Policy.

Adopted December 14, 2010 Amended October 25, 2011 Amended March 28, 2017

## SAN MATEO COUNTY EMPLOYEES' RETIREMENT ASSOCIATION Board of Retirement

March 28, 2017

Agenda Item 4.9

TO:

**Board of Retirement** 

FROM:

Kristina Perez, Executive Secretary

SUBJECT:

Trustees' Reports of Educational Activities

#### Staff Recommendation

Accept the following reports from Board of Retirement trustees who recently attended educational events.

#### **Background**

SamCERA's Education Policy was amended in December 2016. Section 1D states "Prior to the next regularly scheduled meeting of the Board following the Board member's participation in an educational activity, the Board member shall submit for inclusion on the Consent Agenda, a summary written report on the content of educational activities. The report shall substantially reflect the information contained in the attached sample report."

The "reporting out" requirement was changed from an oral report given by individual Trustees under agenda item 2.2, Oral Communications from the Board, to a written report submitted on the Consent Agenda.

#### Discussion

This is the first report submitted related to the change in policy. SamCERA Trustees attended the following educational events, and their reports are attached:

CALAPRS Trustee Round Table, February 3, 2017, San Jose, CA David Spinello Eric Tashman

CALAPRS General Assembly, March 5-7, 2017, Monterey, CA Mark Battey Susan Lee David Spinello

IFEBP Investments Institute, March 13-15, Phoenix, AZ Paul Hackleman Shirley Tourel

#### **Attachments**

Trustee Education Proof of Participation Certificates and Summary

## SamCERA Board of Retirement Trustee Education Proof of Participation Certificate and Summary



Trustee Name DAVID SPI	NELLO	· .	Date(s) of Event FEB 3,2017
Education Event Name			
CALAPRS TR	JSTEE ROUND TA	BLE (SAN JC	OSE)
Event Provider CALAPRS	,		
Type of Participation: Attended Event 区 Listened to Audio/Watch	ied Video 🗆 🏻   <i>(Staff ma</i> )	rs for sessions you p	provider issues an education
This event satisfies the fol Government Code section		e Board of Retireme	nt's Education Policy and
Topic: (Check all that app  ☐ Fiduciary responsibilit ☐ Ethics ☐ Benefits administratio ☐ Actuarial matters ☐ Pension fund investment program management	n	☐ Disability evaluat☐ Fair hearings☐ Pension fund gov☐ New board mem☐ Cother:	vernance ber orientation
Summary Report			
What concepts or informa		LAW UPDA	TE
Would you recommend th	is event to other trustees?	3	
`\\\Yes \\\\\\\\\\\\\\\\\\\\\\\\\\\\\\\\\	lo □ Mayb	e	
You may provide addition	al comments to SamCERA's	s CEO.	
By signing below, I certify claim the indicated amoun			bove and am entitled to
Trustee Signature (print of SPUNELL	. 111	Date 0	2/28/17
		•	•

**NOTE:** Please return this completed form to SamCERA's Executive Secretary prior to the mailing of the Board packet, so it can be included in that month's Consent Agenda.

## SamCERA Board of Retirement Trustee Education Proof of Participation Certificate and Summary



Trustee Name ERIC TASHMAN		Date(s) of Event FEB 3,2017
Education Event Name CALAPRS TRUSTEE RO	UND TABLE (SAN JO	SE)
Event Provider		<u> </u>
CALAPRS		
Type of Participation: Attended Event ☒ Listened to Audio/Watched Video ☐	Eligible Credit: Total hours for sessions you p (Staff may adjust hours if the certificate that reflects differe	provider issues an education
This event satisfies the following requirer Government Code section 31522.8:	ments of the Board of Retireme	nt's Education Policy and
Topic: (Check all that apply)	• .	
☐ Fiduciary responsibilities	☐ Disability evaluat	ion
☐ Ethics	☐ Fair hearings	
☐ Benefits administration	☐ Pension fund gov	ernance
Actuarial matters	☐ New board mem	ber orientation
☐ Pension funding	□ Other:	
$\square$ Pension fund investments and invest	ment	
program management		
Summary Report		
What concepts or information did you lea	arn about?	
IN DEPTH DISCUSS	ion Of Action	LAZ AJSUHTZUNS
COMPANATUE ANALY	210	
REVIEW OF INVESTIRE	NI PRADUTANITIES	USING FUTURES
240MD CUA		
Mould you recommend this event to other	er trustees?	
□-Yes □ No	□ Maybe	
You may provide additional comments to	SamCERA's CEO.	
By signing below, I certify that I participat claim the indicated amount of education		bove and am entitled to
Trustee Signature for this form and si	gn) Date	12817
	L	, ·

**NOTE:** Please return this completed form to SamCERA's Executive Secretary prior to the mailing of the Board packet, so it can be included in that month's Consent Agenda.

## SamCERA Board of Retirement Trustee Education Proof of Participation Certificate and Summary



Trustee Name		Date(s) of Event
Mark Battey		Mar 5-6 2017
Education Event Name		
Calaprs General	Assembly	
Event Provider		
Calaprs		
Type of Participation:	Eligible Credit:	12
Attended Event 🗵	Total hours for session	ons you participated in: 12
Listened to Audio/Watched Video	(Staff may adjust how certificate that reflect	ns if the provider issues an education
This event satisfies the following re Government Code section 31522.8	,	Retirement's Education Policy and
	•	•
Topic: (Check all that apply)	, A . 3 414.	
☑ Fiduciary responsibilities		y evaluation
☐ Ethics ☐ Benefits administration	☐ Fair hea	_
☑ Actuarial matters		fund governance ard member orientation
☑ Pension funding ☐ Other: ☐ Pension fund investments and investment		
program management	mvestment	
Summary Report		
What concepts or information did y		
		g public pension plans. Update on
funds can access a California I		ing the portfolio. Remarks on how pensi
turius can access a Camornia i	Imovation Portiono	
Would you recommend this event t	to other trustees?	
☑ Yes ☐ No	□ Maybe	,
You may provide additional comme	ents to SamCERA's CEO.	
By signing below, I certify that I par claim the indicated amount of educ	•	cribed above and am entitled to
Truștée Signature (print this form	and sign)	Date
1/1/1/18		3/9/2017
Y Color		0/0/2011
NOTE: Please return this completed	form to SamCFRA's Executi	ve Secretary prior to the mailing of the
Board packet, so it can be included	,	, ,

File Name: TrusteeParticipationSummaryReport.docx

## SamCERA Board of Retirement Trustee Education Proof of Participation Certificate and Summary



Trustee Name		Date(s) of Even	t
Susan Lee		3/5-3/7	2017
Education Event Name Navigating Deeper	Waters Ahead		
Event Provider Calaprs			
Type of Participation: Attended Event \( \subseteq \_\) Listened to Audio/Watched Video □	Eligible Credit: Total hours for sessions you (Staff may adjust hours if th certificate that reflects diffe	e provider issues d	3 n education
This event satisfies the following requires Government Code section 31522.8:	ments of the Board of Retiren	nent's Education P	olicy and
Topic: (Check all that apply) ☐ Fiduciary responsibilities ☐ Ethics ☐ Benefits administration	☑ Disability evalu □ Fair hearings ☑ Pension fund g	overnance	
<ul> <li>Actuarial matters</li> <li>Pension funding</li> <li>Pension fund investments and invest program management</li> </ul>	□ New board me □ Other: ment		
Summary Report			
What concepts or information did you lea	arn about?		
including fixed theme and o	ok = life expectancy	defred by	
□ Yes □ No	Maybe		
You may provide additional comments to	SamCERA's CEO.		
By signing below, I certify that I participal claim the indicated amount of education		above and am en	titled to
Trustee Signature (brint this form and sa	ign) Dat	e 3-22-17	
			<del></del>

**NOTE:** Please return this completed form to SamCERA's Executive Secretary prior to the mailing of the Board packet, so it can be included in that month's Consent Agenda.

### SamCERA Board of Retirement Trustee Education Proof of Participation Certificate and Summary



			Date(s) of Event		
David Spine	ello		March 5th-7th, 2017		
Education Event Nan					
CALAPRS GENE	RAL ASSEMB	ELY			
Event Provider	-manuschen oder process of the Authorities of the A				
CALAPRS					
Type of Participation	+:	Eligible Credit:	1		
Attended Event 🗔		Total hours for sessions you part	dicipated in:		
Listened to Audio/W	atched Video E	(Staff may adjust hours if the pro certificate that reflects different	ovider issues an education		
his event entirfies the	following regu	lirements of the Board of Retirement'	s Education Policy and		
Government Code sec		mements of the bodies of netherneme	s coucation i only and		
Topic: (Check all that	t apply)				
☐ Fiduciary responsi	bilities	☐ Disability evaluation	1		
☐ Ethics		☐ Fair hearings			
☐ Benefits administr	ation	🗀 Pension fund gover	nance		
			and the season of the season o		
إكار Actuarial matters -		□ New Doard member	ronençacion		
Actuarial matters Pension funding					
Pension funding  Pension fund inves		Other:			
Pension funding		Other:			
Pension funding  Pension fund inves		Other:			
Pension funding Pension fund investors program management Summary Report	nt	□ Other:			
Pension funding Pension fund investors program management Summary Report	nt	□ Other:			
Pension funding Pension fund inves program managemen Summary Report	nt	□ Other:			
Pension funding Pension fund inves program managemen Summary Report	nt	□ Other:			
Pension funding Pension fund investors program managemen	nt irmation did yo	□ Other: vestment u learn about?			
Pension funding Depension fund investor fund investor fund investor fund investor funding program management  Nound you recomment	nt irmation did yo	□ Other: vestment u learn about?			
Pension funding Depension fund investor fund investor fund investor fund investor funding program management  Nound you recomment	rmation did yo	Other: vestment u learn about?  other trustees?  Maybe			
Pension funding Pension fund investor program management Summary Report What concepts or info  Would you recomment Yes You may provide additional	rmation did yo	Other:  vestment  u learn about?  other trustees?			
Pension funding Pension fund investors program management Summary Report What concepts or info  Vould you recomment Yes You may provide additionally signing below, I cere	ormation did you did this event to lional comment	Other:  vestment  u learn about?  other trustees?			
Pension funding Pension fund investor program management Summary Report What concepts or info  Would you recomment Yes You may provide additional	ormation did your did this event to library that I particularly th	Other:			

**NOTE:** Please return this completed form to SamCERA's Executive Secretary prior to the mailing of the Board packet, so it can be included in that month's Consent Agenda.

## SamCERA Board of Retirement Trustee Education Proof of Participation Certificate and Summary



Trustee Name		Date(s) of Event
PAUL HACKLEMAN		March 13-15,2017
Education Event Name		
IFEBP Investments Inst	itute	
Event Provider IFEBP		
Type of Participation:	Eligible Credit:	
Attended Event 🖾	Total hours for sessions you	participated in: 12.5
Listened to Audio/Watched Video	(Staff may adjust hours if the certificate that reflects differ	provider issues an education ent hours.)
This event satisfies the following require Government Code section 31522.8:	ements of the Board of Retirem	ent's Education Policy and
Topic: (Check all that apply)		
☐ Fiduciary responsibilities	☐ Disability evalua	ition
☐ Ethics	☐ Fair hearings	
☐ Benefits administration	☐ Pension fund go	vernance
☐ Actuarial matters	□ New board men	nber orientation
☐ Pension funding	☐ Other:	
図 Pension fund investments and inves	tment	
program management		
Summary Report		
INVIESTMENT DECISIONS, PASSIVAPPROPRIATE RESOURES FOR A	IN DOMESTICAND INTER IE US ACTIVE STRATEGIES SSET ALLOCATION STRA	KTEGIES, USE OF "TAILIZISK" AN
CRISIS RISK "STRATIES TO ST AND PRIVATES MARKET AND Would you recommend this event to oth	REAL ESTATE STIZATE	LOSES ACTERNATIVE INVESTIN
X Yes □ No	☐ Maybe	
You may provide additional comments t	o SamCERA's CEO.	
By signing below, I certify that I participal claim the indicated amount of education		above and am entitled to
Trustee Signature (print this form and	sign) Date	
, au dukon	on	3-22-17
NOTE: Please return this completed for	n to SamCERA's Executive Secre	etary prior to the mailing of the

File Name: TrusteeParticipationSummaryReport.docx

Board packet, so it can be included in that month's Consent Agenda.

## SamCERA Board of Retirement Trustee Education Proof of Participation Certificate and Summary



Trustee Name		Date(s) of Event
Shirley Tourel		March_13-15,2017
<b>Education Event Name</b>		
IFEBP Investments	Institute	
Event Provider		
IFEBP		
Type of Participation: Attended Event ፟፟	Eligible Credit:	essions you participated in:10
Listened to Audio/Watched Vic		hours if the provider issues an education
	1 ' ''	flects different hours.)
This event satisfies the following Government Code section 31522	-	of Retirement's Education Policy and
Topic: (Check all that apply)		
☐ Fiduciary responsibilities	□ Disal	bility evaluation
☐ Ethics	□ Fair I	hearings
☐ Benefits administration		ion fund governance
☐ Actuarial matters		board member orientation
☐ Pension funding		er:
☑ Pension fund investments are	nd investment	
program management	·	
Summary Report	.*	
What concepts or information d		•
		vestment types e.g
		nvestments, and real estate;
		how the current portfolio
would betlorm when a	ne economy is nou	doing well (e.g. stress test
Would you recommend this eve	nt to other trustees?	
□ Yes □ No	☑ Maybe	
You may provide additional com	ments to SamCERA's CEO.	
By signing below, I certify that I claim the indicated amount of e		described above and am entitled to
Trustee Signature (print this fo	rm and sign)	Date
GWW hul		3/22/2017

**NOTE:** Please return this completed form to SamCERA's Executive Secretary prior to the mailing of the Board packet, so it can be included in that month's Consent Agenda.

## SAN MATEO COUNTY EMPLOYEES' RETIREMENT ASSOCIATION Board of Retirement

March 28, 2017

Agenda Item 6.1

TO:

**Board of Retirement** 

FROM:

Michael Coultrip, Chief Investment Officer

SUBJECT:

Report on Preliminary Monthly Portfolio Performance Report for the Period Ended

mif Rent

February 28, 2017

#### Staff Recommendation

Accept the preliminary performance report dated February 28, 2017.

#### Background

This preliminary report is intended to provide a high-level view of the portfolio and its trends. It is not intended to provide short-term performance upon which the Board would act. As discussed previously, preliminary performance estimates are now included for AQR Risk Parity, AQR Delta, PanAgora Risk Parity, and Beach Point Select. The quarterly performance metrics are not yet available for our private equity, private real asset, and real estate portfolios. The performance for these portfolios will be reflected in the quarterly performance report generated by Verus.

The attached performance report shows both net and gross of fee returns for the total plan on page one, with net composite returns (pages 2-3) and net manager returns (pages 4-9) also shown.

#### Discussion

The fund's net preliminary return for February was 1.8%, while the preliminary trailing twelvemonth return ending February 2017 was 15.5% net. The twelve-month return trails SamCERA's Total Plan Policy Benchmark return of 16.6% but is higher than the Actuarial Assumed Earnings Rate of 7.0%.

Most broad-based equity indices were positive on the month. The broad U.S. equity market (as measured by the S&P 500 Index) was up 4% on the month (and hit another record high in February), while developed international equity (as measured by MSCI EAFE) was up 1.4%. Emerging markets were also higher and returned 3.1%.

Economic data were strong in February. Manufacturing continued to show strength, advancing for the sixth straight month and reaching the highest level in two years. The labor market also remained healthy as the unemployment rate remains near a ten-year low. Lastly, consumer confidence also increased in February to a 15-year high.

The general U.S. fixed income market was up 0.7% during the month, as interest rates modestly decreased during the month. The 10-year U.S. Treasury yield decreased by 9 basis points during

the month with the yield ending at 2.36% by month-end. Credit spreads tightened again during the month, leading the high yield market higher by 1.5%, while emerging debt returned 2.0%.

#### Attachments

Verus February 2017 Capital Markets Update Northern Trust Performance Report



# Market commentary

#### **ECONOMIC CLIMATE**

- Headline CPI increased by 2.5% year-over-year in January, up 45 bps from the prior month, mainly driven by rising energy prices.
   Core CPI increased 2.3% over the previous year, up 4 bps from the prior month.
- Consumer spending increased in January by 0.4% month-overmonth, above the consensus estimate of 0.1%. Furthermore, December's retail sales growth rate was revised upwards from 0.6% to 1.0%.
- The Conference Board Consumer Confidence Index rose 3.2 points to a 15-year high of 114.8 in February. The increase was attributed to optimistic expectations of employment and wage growth.
- The ISM manufacturing index increased 1.7% in February to a 2-year high of 57.7, above the consensus estimate of 56.4.
   Readings above 50 indicate a general expansion in manufacturing activity.

#### **DOMESTIC EQUITIES**

- Domestic equities provided a positive return for the fourth consecutive month, as the S&P 500 returned 4.0% in February.
- The Dow Jones Industrial Average tied it's longest streak of consecutive record high closes at 12 sessions, and briefly topped 21,000 points before ending the month at 20,812.
- With 98% of companies in the index reporting results for the fourth quarter thus far, the blended earnings growth rate for the S&P 500 was 4.9% as of March 2<sup>nd</sup>.

#### DOMESTIC FIXED INCOME

- Domestic fixed income returns were positive in February, as the Bloomberg Barclays U.S. Aggregate returned 0.7%.
- U.S. interest rates fell modestly as the 10-year Treasury yield dropped 9 bps and ended the month at 2.36%.
- The U.S. Treasury curve flattened slightly in February, with the 10-year minus 2-year Treasury yield spread contracting from 1.26% to 1.14%.

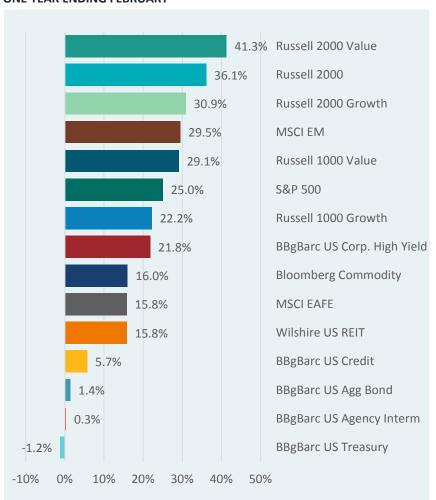
#### INTERNATIONAL MARKETS

- International equities underperformed domestic equities (S&P 500 4.0%) as the unhedged MSCI ACWI ex US returned 1.6% (1.9% hedged).
- Inflation in the U.K. approached the Bank of England's annual target of 2.0% for the first time since 2013, as CPI grew at 1.8% year-over-year in January, influenced by increased energy and food prices.
- Japanese headline inflation was 0.4% year-over-year in January, well below the Bank of Japan's annual target of 2.0%. Core inflation increased 0.1% year-over-year, the first positive change since December of 2015.
- According to Bloomberg, emerging market debt and equity ETFs have received inflows of more than \$7 billion year-to-date. Russia, Brazil and Turkey were the largest beneficiaries of the investment flows.



# Major asset class returns

#### **ONE YEAR ENDING FEBRUARY**



#### **TEN YEARS ENDING FEBRUARY**



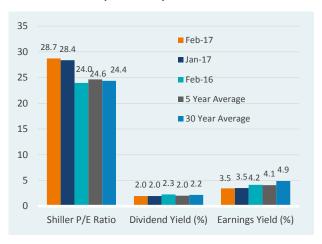
Source: Morningstar, as of 2/28/17



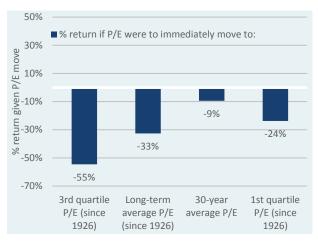
# U.S. large cap equities

- The S&P 500 returned 4.0% in February and reached a new intraday high on February 27<sup>th</sup> of 2,372.
- Minutes from the FOMC meeting in January revealed members were monitoring the low levels of implied volatility given the uncertainty of potential changes in fiscal, regulatory, and other government policies. The VIX, a measure of 30-day implied volatility for the S&P 500, ended February at 12.92, below the 3-year average of 15.39.
- The 1-year trailing P/E ratio of the S&P 500 increased to 21.9 in February, as Q4 earnings were revised down and the index rose.
- Health Care outperformed the S&P 500 index (4.0%) in February, as the sub-index returned 6.4%. The two worst performing sectors were Energy and Telecom Services, returning -2.2% and -0.4%, respectively.

#### US LARGE CAP (S&P 500) VALUATION SNAPSHOT

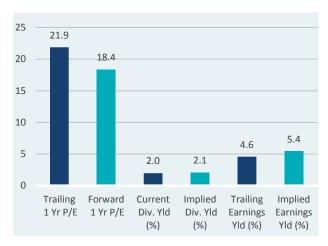


#### RETURNS IF P/E MOVED TO HISTORIC LEVEL



Source: Yale/Shiller, Verus, as of 2/28/17

#### **S&P 500 VALUATION SNAPSHOT**



Source: Bloomberg, as of 2/28/17



Source: Yale/Shiller, as of 2/28/17

## Fixed income

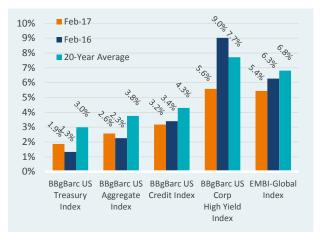
- The U.S. Treasury curve flattened slightly in February, as yields with shorter maturities between 3-months and 3-years increased, and longer maturities decreased. The 10-year minus 2-year Treasury yield spread contracted from 1.26% to 1.14%.
- The yield of the Bloomberg Barclays U.S. Aggregate ended the month at 2.6% (annualized), above 2.3% from 1-year prior, but well below the 20-year average of 3.8%.
- U.S. high yield option-adjusted spreads continued their downward trend to the lowest point since June of 2014, as they fell 26 bps and ended the month at 3.7%.
- U.S. outstanding student loan debt reached \$1.4 trillion in Q4 2016. According to the New York Fed, 11.2% of outstanding debt was delinquent by 90+ days or in default, above the average delinquency rate of 8.7% since 2003.

#### U.S. TREASURY YIELD CURVE



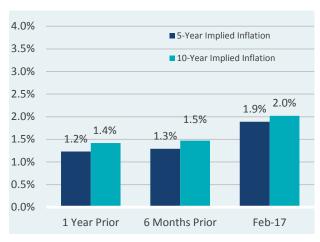
Source: Federal Reserve, as of 2/28/17

#### NOMINAL FIXED INCOME YIELDS



Source: Morningstar, as of 2/28/17

#### IMPLIED INFLATION (TIPS BREAKEVEN)



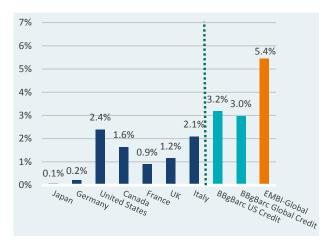
Source: Federal Reserve, as of 2/28/17



## Global markets

- Global sovereign bond yields decreased in February.
   U.K. and German 10-year yields experienced the largest change, falling by 27 and 23 bps, respectively.
- The U.S. major currency index decreased -0.5% to 107.6 in February against a trade weighted basket of currencies. The index remained well above the longterm average of 93.8.
- Real GDP in Greece decreased at a -4.7% annualized rate in the fourth quarter of 2016 (-1.1% year-overyear), further complicating bailout discussions with the country's international creditors.

#### **GLOBAL SOVEREIGN 10 YEAR INDEX YIELDS**



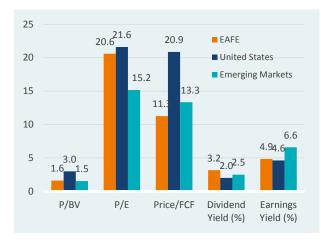
#### 6 5 1 10 60/00/47

#### **U.S. DOLLAR MAJOR CURRENCY INDEX**



#### Source: Federal Reserve, as of 2/28/17

## MSCI VALUATION METRICS (3 MONTH AVERAGE)



Source: Bloomberg, as of 2/28/17



# Style tilts: U.S. large value vs. growth

- Growth equities narrowly outperformed value equities in February, as the Russell 1000 Growth Index and Russell 1000 Value Index returned 4.2% and 3.6%, respectively.
- The P/E ratio of both growth and value equities increased in February but the relative P/E ratio remained materially unchanged at 0.88. This metric remains slightly above its long-term average of 0.77.
- The underperformance of value equities in February was partially attributable to a higher concentration of Energy companies in the Russell 1000 Value relative to the Russell 1000 Growth. The Russell 1000 Energy sub-index returned -2.3% in February.

#### RELATIVE PE RATIO OF U.S. VALUE VS. GROWTH



Source: Russell, Bloomberg, as of 2/28/17

## U.S. VALUE VS. GROWTH ABSOLUTE PERFORMANCE

	RUSSELL 1000 GROWTH ANNUALIZED RETURN TO DATE %	RUSSELL 1000 VALUE ANNUALIZED RETURN TO DATE %
QTD	7.7	4.3
YTD	7.7	4.3
1 YEAR	22.2	29.1
3 YEARS	10.5	9.9
5 YEARS	13.8	14.0
10 YEARS	9.1	6.2
20 YEARS	6.9	8.2
	SHARPE RATIO	SHARPE RATIO
3 YEARS	0.94	0.94
5 YEARS	1.26	1.29
10 YEARS	0.60	0.42
20 YEARS	0.35	0.46

Source: Morningstar, as of 2/28/17

U.S. VALUE VS. GROWTH RELATIVE PERFORMANCE





# Style tilts: U.S. large vs. small

- U.S. large cap equities outperformed small cap equities in February, as the Russell 1000 index and Russell 2000 index returned 3.9% and 1.9%, respectfully.
- The relative P/E ratio of small to large equities remained elevated at 2.34, well above the long-term average of 1.39, mainly due to recent increases in small cap valuations.
- Quarter-to-date, large cap equities have outperformed small cap equities by 3.6%, a short-term reversal from the trend in 2016, when small caps equities outperformed large by 9.3% over a 1-year period.

#### **RELATIVE PE RATIO OF U.S. SMALL VS. LARGE**



Source: Russell, Bloomberg, as of 2/28/17

## U.S. LARGE VS. SMALL ABSOLUTE PERFORMANCE

	RUSSELL 1000 INDEX ANNUALIZED RETURN TO DATE %	RUSSELL 2000 INDEX ANNUALIZED RETURN TO DATE %
QTD	6.0	2.3
YTD	6.0	2.3
1 YEAR	25.5	36.1
3 YEARS	10.2	6.9
5 YEARS	13.9	12.9
10 YEARS	7.7	7.2
20 YEARS	7.8	8.4
	SHARPE RATIO	SHARPE RATIO
3 YEARS	0.96	0.49
5 YEARS	1.31	0.91
10 YEARS	0.51	0.42
20 YEARS	0.43	0.40

Source: Morningstar, as of 2/28/17

U.S. SMALL VS. LARGE RELATIVE PERFORMANCE





# Commodities

- The Bloomberg Precious Metals sub-index outperformed the overall Bloomberg Commodity Index (0.2%) in February and returned 3.9%. Gold increased 2.3% and ended the month at \$1,252 per ounce. Silver rose 5.3% and finished the month at \$18.47 per ounce.
- The Bloomberg Industrial Metals sub-index also outperformed as it returned 2.2% in the month.
   Aluminum and Nickel were positive contributors as

- they increased by 5.8% and 10.2%, respectively.
- WTI Crude Oil ended the month up 2.3% at \$54.01 per barrel and continued to trade within a narrow \$3 range. U.S. Crude Oil inventory rose by 34 million barrels in February to a record high of 528 million barrels. OPEC is set to review its current production cut plan at their next official meeting in June.

#### INDEX AND SECTOR PERFORMANCE

	QTD	YTD	1 Year	3 Year	5 Year	10 Year
Bloomberg Commodity	0.3	0.3	16.0	(13.0)	(9.8)	(5.9)
Bloomberg Agriculture	3.0	3.0	9.1	(10.1)	(6.9)	(1.1)
Bloomberg Energy	(10.1)	(10.1)	24.3	(28.5)	(18.3)	(16.8)
Bloomberg Grains	4.0	4.0	0.0	(12.6)	(7.6)	(2.7)
Bloomberg Industrial Metals	9.9	9.9	29.3	(2.6)	(6.9)	(5.5)
Bloomberg Livestock	(0.1)	(0.1)	(7.8)	(8.5)	(5.1)	(7.8)
Bloomberg Petroleum	(4.1)	(4.1)	28.3	(27.5)	(18.1)	(9.8)
Bloomberg Precious Metals	10.5	10.5	5.9	(3.1)	(8.1)	4.9
Bloomberg Softs	1.5	1.5	24.6	(8.2)	(9.8)	(1.2)

Source: Morningstar, as of 2/28/17

#### **COMMODITY PERFORMANCE**



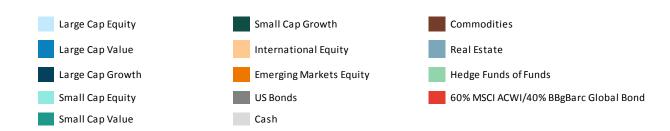
Source: Bloomberg, as of 2/28/17



# Appendix

# Periodic table of returns

BE		1994	1995	1996	1997	1998	1999	2000	2001	2002	2003	2004	2005	2006	2007	2008	2009	2010	2011	2012	2013	2014	2015	2016	YTD	5-Year	10-Year
1	Emerging Markets Equity	16.6	38.4	23.2	35.2	38.7	66.4	31.8	14.0	25.9	56.3	26.0	34.5	32.6	39.8	5.2	79.0	29.1	14.3	18.6	43.3	13.5	13.3	31.7	8.7	14.0	9.1
	Large Cap Growth	8.1	37.8	23.1	32.9	27.0	43.1	22.8	8.4	10.3	48.5	22.2	21.4	26.9	16.2	1.4	37.2	26.9	7.8	18.1	38.8	13.2	5.7	21.3	7.7	13.9	8.0
	Large Cap Equity	6.4	37.2	22.4	31.8	20.3	33.2	12.2	7.3	6.7	47.3	20.7	20.1	23.5	15.8	-6.5	34.5	24.5	2.6	17.9	34.5	13.0	0.9	17.3	6.0	13.8	7.7
	International Equity	4.4	31.0	21.6	30.5	19.3	27.3	11.6	3.3	1.6	46.0	18.3	14.0	22.2	11.8	-21.4	32.5	19.2	1.5	17.5	33.5	11.8	0.6	12.1	4.4	13.4	7.2
	Large Cap Value	3.2	28.5	21.4	22.4	16.2	26.5	7.0	2.8	1.0	39.2	16.5	7.5	18.4	11.6	-25.9	28.4	16.8	0.4	16.4	33.1	6.0	0.0	11.8	4.3	12.9	6.9
	Small Cap Growth	2.6	25.7	16.5	16.2	15.6	24.3	6.0	2.5	-5.9	30.0	14.5	7.1	16.6	10.9	-28.9	27.2	16.7	0.1	16.3	32.5	5.6	-0.4	11.3	4.1	12.3	6.3
	60/40 Global Portfolio	0.4	19.6	14.4	13.9	8.7	21.3	4.1	-2.4	-6.0	29.9	14.3	6.3	15.5	10.3	-33.8	23.3	16.1	-2.1	15.3	23.3	4.9	-0.8	11.2	4.0	10.9	6.2
	Small Cap Equity	-1.5	18.5	11.3	12.9	4.9	20.9	-3.0	-5.6	-11.4	29.7	12.9	5.3	15.1	7.0	-35.6	20.6	15.5	-2.9	14.6	12.1	4.2	-1.4	8.0	2.3	5.2	4.3
	Hedge Funds of Funds	-1.8	15.2	10.3	10.6	1.2	13.2	-7.3	-9.1	-15.5	25.2	11.4	4.7	13.3	7.0	-36.8	19.7	13.1	-4.2	11.5	11.0	3.4	-2.5	7.1	1.9	5.1	4.1
	US Bonds	-2.0	11.6	9.9	9.7	-2.5	11.4	-7.8	-9.2	-15.7	23.9	9.1	4.6	10.4	5.8	-37.6	18.9	10.2	-5.5	10.5	9.0	2.8	-3.8	5.7	0.9	3.1	2.9
	Small Cap Value	-2.4	11.1	6.4	5.2	-5.1	7.3	-14.0	-12.4	-20.5	11.6	6.9	4.6	9.1	4.4	-38.4	11.5	8.2	-5.7	4.8	0.1	0.0	-4.4	2.6	0.7	2.2	1.3
	Commodities	-2.9	7.5	6.0	2.1	-6.5	4.8	-22.4	-19.5	-21.7	9.0	6.3	4.2	4.8	-0.2	-38.5	5.9	6.5	-11.7	4.2	-2.0	-1.8	-7.5	1.0	0.3	0.1	1.0
	Cash	-3.5	5.7	5.1	-3.4	-25.3	-0.8	-22.4	-20.4	-27.9	4.1	4.3	3.2	4.3	-1.6	-43.1	0.2	5.7	-13.3	0.1	-2.3	-4.5	-14.9	0.5	0.1	-0.4	0.6
$\downarrow$	Real Estate	-7.3	-5.2	3.6	-11.6	-27.0	-1.5	-30.6	-21.2	-30.3	1.0	1.4	2.4	2.1	-9.8	-53.2	-16.9	0.1	-18.2	-1.1	-9.5	-17.0	-24.7	0.3	N/A	-9.8	-5.9



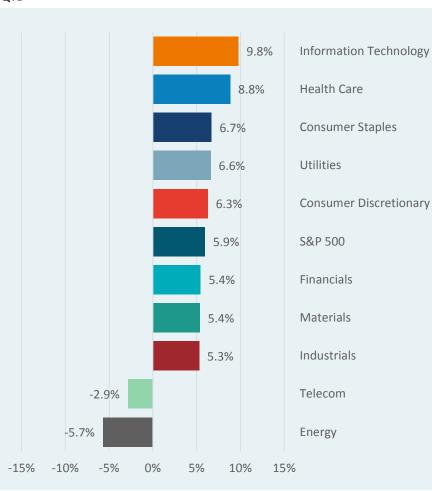
Source Data: Morningstar, Inc., Hedge Fund Research, Inc. (HFR), National Council of Real Estate Investment Fiduciaries (NCREIF). Indices used: Russell 1000, Russell 1000 Value, Russell 1000 Value, Russell 2000 Growth, MSCI EAFE, MSCI EM, BBgBarc US Aggregate, T-Bill 90 Day, Bloomberg Commodity, NCREIF Property, HFRI FOF, MSCI ACWI, BBgBarc Global Bond. NCREIF Property Index performance data as of 12/31/16.



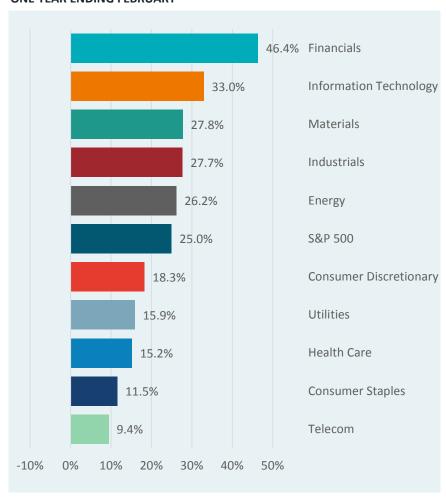
ST

## S&P 500 and S&P 500 sector returns

#### QTD



#### **ONE YEAR ENDING FEBRUARY**



Source: Morningstar, as of 2/28/17



# Detailed index returns

DOMESTIC EQUITY	
-----------------	--

	Month	QTD	YTD	1 Year	3 Year	5 Year	10 Year
Core Index							
S&P 500	4.0	5.9	5.9	25.0	10.6	14.0	7.6
S&P 500 Equal Weighted	3.2	5.4	5.4	26.7	9.8	14.6	8.8
DJ Industrial Average	5.2	5.8	5.8	29.3	11.2	12.8	8.3
Russell Top 200	4.3	6.2	6.2	25.0	11.0	14.1	7.6
Russell 1000	3.9	6.0	6.0	25.5	10.2	13.9	7.7
Russell 2000	1.9	2.3	2.3	36.1	6.9	12.9	7.2
Russell 3000	3.7	5.7	5.7	26.3	9.9	13.9	7.6
Russell Mid Cap	2.8	5.3	5.3	26.8	8.4	13.6	8.0
Style Index							
Russell 1000 Growth	4.2	7.7	7.7	22.2	10.5	13.8	9.1
Russell 1000 Value	3.6	4.3	4.3	29.1	9.9	14.0	6.2
Russell 2000 Growth	2.5	4.1	4.1	30.9	5.4	12.3	8.0
Russell 2000 Value	1.4	0.7	0.7	41.3	8.4	13.4	6.3

#### **FIXED INCOME**

	Month	QTD	YTD	1 Year	3 Year	5 Year	10 Year
Broad Index							
BBgBarc US Treasury USTIPS	0.5	1.3	1.3	3.4	1.9	0.8	4.3
BBgBarc US Treasury Bills	0.0	0.1	0.1	0.4	0.2	0.2	0.8
BBgBarc US Agg Bond	0.7	0.9	0.9	1.4	2.6	2.2	4.3
Duration							
BBgBarc US Treasury 1-3 Yr	0.1	0.2	0.2	0.4	0.7	0.6	2.0
BBgBarc US Treasury Long	1.6	2.0	2.0	(4.5)	6.3	3.4	6.7
BBgBarc US Treasury	0.5	0.7	0.7	(1.2)	2.0	1.4	3.9
Issuer							
BBgBarc US MBS	0.5	0.4	0.4	0.4	2.6	2.0	4.2
BBgBarc US Corp. High Yield	1.5	2.9	2.9	21.8	4.7	6.8	7.5
BBgBarc US Agency Interm	0.2	0.5	0.5	0.3	1.3	1.1	3.1
BBgBarc US Credit	1.1	1.5	1.5	5.7	3.6	3.6	5.3

#### **INTERNATIONAL EQUITY**

Broad Index							
MSCI ACWI	2.8	5.6	5.6	22.1	4.8	8.3	4.1
MSCI ACWI ex US	1.6	5.2	5.2	19.3	(0.2)	3.5	1.4
MSCI EAFE	1.4	4.4	4.4	15.8	(0.6)	5.2	1.0
MSCI EM	3.1	8.7	8.7	29.5	1.4	(0.4)	2.9
MSCI EAFE Small Cap	2.2	5.9	5.9	17.5	2.7	8.8	3.1
Style Index							
MSCI EAFE Growth	2.2	5.7	5.7	11.3	0.4	5.5	2.0
MSCI EAFE Value	0.7	3.2	3.2	20.3	(1.7)	4.7	(0.1)
Regional Index							
MSCI UK	2.0	3.3	3.3	10.8	(4.1)	2.9	0.7
MSCI Japan	1.1	4.9	4.9	20.3	5.7	7.2	0.5
MSCI Euro	0.9	2.1	2.1	14.1	(3.3)	5.0	(0.5)
MSCI EM Asia	3.6	9.7	9.7	27.3	3.9	3.0	4.6
MSCI EM Latin American	3.6	11.4	11.4	47.5	(1.4)	(6.8)	1.5

#### OTHER

Index							
Bloomberg Commodity	0.2	0.3	0.3	16.0	(13.0)	(9.8)	(5.9)
Wilshire US REIT	3.6	2.9	2.9	15.8	11.6	11.5	4.4
CS Leveraged Loans	0.6	1.1	1.1	12.6	3.8	5.0	4.3
Regional Index							
JPM EMBI Global Div	2.0	3.5	3.5	12.1	6.6	5.8	7.1
JPM GBI-EM Global Div	1.8	4.1	4.1	12.4	(2.5)	(2.5)	4.2
Hedge Funds							
HFRI Composite	1.0	2.2	2.2	10.7	2.7	4.0	3.4
HFRI FOF Composite	0.9	1.9	1.9	6.5	1.4	3.1	1.3
Currency (Spot)							
Euro	(1.7)	0.7	0.7	(2.2)	(8.4)	(4.5)	(2.2)
Pound	(1.1)	0.7	0.7	(10.7)	(9.4)	(4.9)	(4.4)
Yen	0.6	4.2	4.2	0.9	(3.0)	(6.3)	0.6



## **Definitions**

**Conference Board Consumer Confidence Index** – a barometer of the health of the U.S. economy from the perspective of the consumer. The index is based on consumers' perceptions of current business and employment conditions, as well as their expectations for six months hence regarding business conditions, employment, and income. (<a href="www.conference-board.org">www.conference-board.org</a>)

ISM Manufacturing Index – based on data compiled from purchasing and supply executives nationwide. Survey responses reflect the change, if any, in the current month compared to the previous month. For each of the indicators measured (New Orders, Backlog of Orders, New Export Orders, Imports, Production, Supplier Deliveries, Inventories, Customers' Inventories, Employment and Prices), this report shows the percentage reporting each response, the net difference between the number of responses in the positive economic direction and the negative economic direction, and the diffusion index. (www.instituteforsupplymanagement.org)



# Notices & disclosures

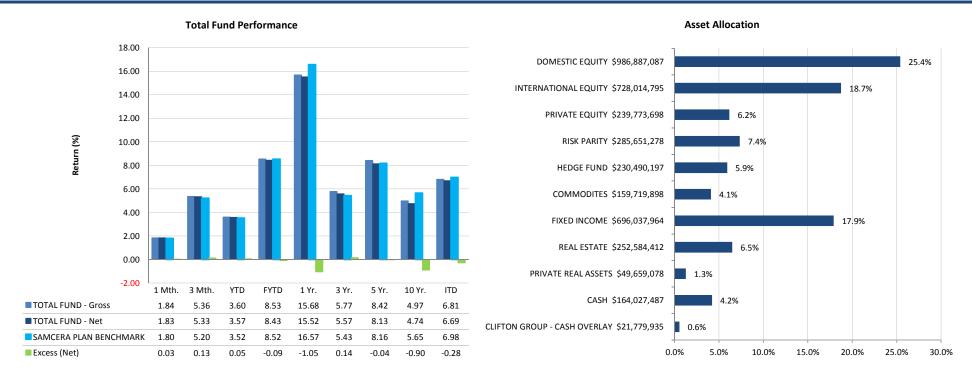
Past performance is no guarantee of future results. This document is provided for informational purposes only and is directed to institutional clients and eligible institutional counterparties only and is not intended for retail investors. Nothing herein constitutes investment, legal, accounting or tax advice, or a recommendation to buy, sell or hold a security or pursue a particular investment vehicle or any trading strategy. This document may include or imply estimates, outlooks, projections and other "forward-looking statements." No assurance can be given that future results described or implied by any forward looking information will be achieved. Investing entails risks, including possible loss of principal. Verus Advisory Inc. and Verus Investors, LLC ("Verus") file a single form ADV under the United States Investment Advisors Act of 1940, as amended. Additional information about Verus Advisory, Inc. and Verus Investors, LLC is available on the SEC's website at www.adviserinfo.sec.gov.



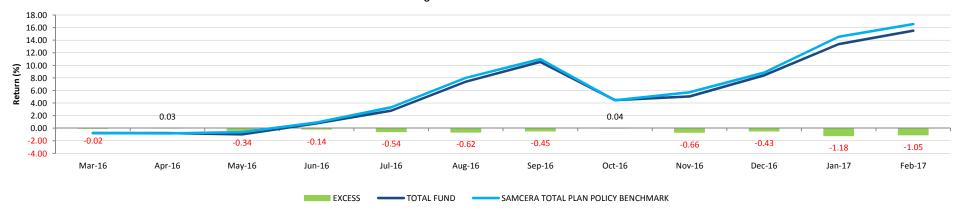
# San Mateo County Total Fund Characteristics

# SamCERA MN HATEO COUNTY EPROPRIES RETREPRINT AND COUNTRY

#### February 28,2017



#### Rolling Month End Annual Returns

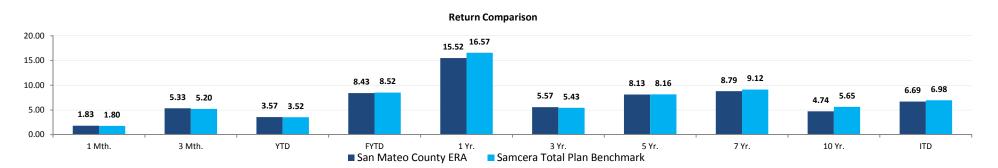




# San Mateo County Composite Return Summary



#### February 28,2017



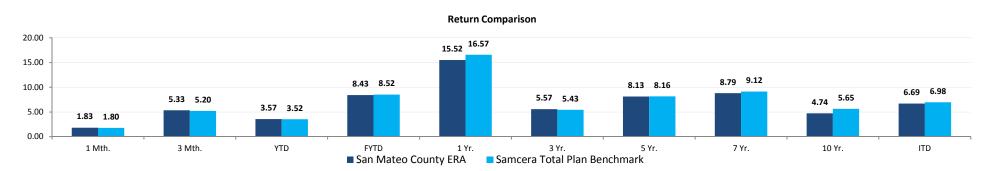
Composite Returns (Net of Manager Fees)	Market Value (\$)	1 Mth.	3 Mth.	YTD	FYTD	1 Yr.	3 Yr.	5 Yr.	7 Yr.	10 Yr.	ITD
San Mateo County ERA	3,885,972,570	1.83	5.33	3.57	8.43	15.52	5.57	8.13	8.79	4.74	6.69
Samcera Total Plan Benchmark		1.80	5.20	3.52	8.52	16.57	5.43	8.16	9.12	5.65	6.98
Excess		0.03	0.13	0.05	-0.09	-1.05	0.14	-0.04	-0.33	-0.90	-0.28
San Mateo Ex-Clifton Overlay	3,864,192,636	1.82	5.28	3.54	8.60	15.47	5.51	8.10	8.75	4.63	6.62
Samcera Total Plan Benchmark		1.80	5.20	3.52	8.52	16.57	5.43	8.16	9.12	5.65	6.98
Excess		0.02	0.08	0.02	0.08	-1.09	0.09	-0.07	-0.37	-1.02	-0.36
Total Equity	1,714,901,882	2.71	8.52	6.17	12.62	22.34	5.80	9.99	10.19	4.41	7.58
Samcera Total Equity Benchmark		3.28	7.83	5.61	14.96	25.97	7.77	11.31	11.43	6.10	8.22
Excess		-0.57	0.69	0.55	-2.34	-3.63	-1.97	-1.33	-1.23	-1.69	-0.64
Total Fixed Income	696,037,964	0.49	2.64	1.57	4.44	9.95	3.84	4.23	5.56	5.13	5.66
Samcera Fixed Income Benchmark		0.74	1.64	1.28	0.16	4.68	2.82	2.35	3.77	4.49	5.13
Excess		-0.25	1.00	0.29	4.28	5.27	1.01	1.88	1.79	0.64	0.54
Total Risk Parity	285,651,278	2.88	5.40	3.74	1.98	13.12	5.06	5.20			6.03
Samcera Risk Parity Benchmark		1.93	4.76	3.49	7.83	15.56	7.03	9.18			8.71
Excess		0.94	0.64	0.25	-5.84	-2.45	-1.97	-3.97			-2.68



# San Mateo County Composite Return Summary



#### February 28,2017



<b>Composite Returns (Net of Manager Fees)</b>	Market Value (\$)	1 Mth.	3 Mth.	YTD	FYTD	1 Yr.	3 Yr.	5 Yr.	7 Yr.	10 Yr.	ITD
Total Hedge Fund Composite	230,490,197	1.82	3.22	2.00	5.96	3.60	8.20	6.39			5.44
Samcera LIBOR + 4%		0.39	1.16	0.78	3.03	4.53	4.31	4.27			4.27
Excess		1.44	2.06	1.22	2.93	-0.93	3.89	2.12			1.17
Total Private Real Assets	49,659,078	1.43	5.50	1.82	28.53						47.51
SamCera Custom Real Asset Inde		0.42	5.28	2.85							
Excess		1.01	0.22	-1.04							
Total Real Estate	252,584,412	0.00	2.02	0.05	3.77						8.73
Samcera NCREIF ODCE EW (gross)		0.00	2.16	0.00	4.39						6.66
Excess		0.00	-0.14	0.05	-0.62						2.07
Total Cash	164,027,487	0.07	-0.11	-0.18	0.60	0.73	0.48	0.54	0.64	0.77	2.03
Samcera Cash Benchmark		0.04	0.13	0.09	0.27	0.39	0.16	0.14	0.13	0.73	1.88
Excess		0.02	-0.24	-0.26	0.33	0.34	0.32	0.40	0.51	0.04	0.16



## San Mateo County Manager Return Summary



February 28,2017

Composite Returns (NET)	Market Value (\$)	1 Mth.	3 Mth.	YTD	FYTD	1 Yr.	3 Yr.	5 Yr.	7 Yr.	10 Yr.	ITD
Total Equity	1,714,901,882	2.71	8.52	6.17	12.62	22.34	5.80	9.99	10.19	4.41	7.58
Samcera Total Equity Benchmark	, ,,	3.28	7.83	5.61	14.96	25.97	7.77	11.31	11.43	6.10	8.22
Excess		-0.57	0.69	0.55	-2.34	-3.63	-1.97	-1.33	-1.23	-1.69	-0.64
Total Domestic Equity	986,887,087	3.53	9.13	6.75	15.82	26.36	9.13	13.01	13.17	6.33	8.48
Samcera Dom. Equity Benchmark	960,667,067	3.72	7.73	5.67	15.82	26.80	9.13	13.68	13.17	7.60	8.84
Excess		-0.19	1.40	1.08	0.56	-0.45	-0.31	-0.67	-0.63	-1.27	-0.36
EXCESS		-0.19	1.40	1.06	0.56	-0.45	-0.51	-0.67	-0.03	-1.27	-0.50
Total Large Cap Equity	860,617,297	3.90	9.88	7.64	15.85	26.33	10.54	13.77	13.36	6.74	9.24
Russell 1000		3.87	7.95	5.96	14.45	25.53	10.19	13.94	13.91	7.69	9.57
Excess		0.03	1.93	1.68	1.39	0.81	0.34	-0.17	-0.55	-0.95	-0.33
Barrow Hanley	145,601	0.06	6.66	4.58	19.83	29.38	9.22	14.06	13.39		14.32
Russell 1000 Value	1.0,001	3.59	6.94	4.33	15.17	29.13	9.90	14.02	13.36		14.26
Excess		-3.53	-0.28	0.25	4.66	0.26	-0.68	0.03	0.03		0.06
Displayed COD FOO to day Freed	0	0.00	2.77	1.70	0.72	20.05	0.24				12.14
Blackrock S&P 500 Index Fund	0	0.00	3.77	1.76	9.73	20.05	9.21				13.14
S&P 500		3.97	8.04	5.94	14.23	24.98	10.63				14.22
Excess		-3.97	-4.27	-4.18	-4.51	-4.93	-1.42				-1.08
Brown Advisory	27,212	0.07	10.44	11.24	9.94	17.23	6.86				10.62
Russell 1000 Growth		4.15	9.00	7.66	13.73	22.15	10.47				13.83
Excess		-4.09	1.44	3.58	-3.79	-4.92	-3.61				-3.22
Blackrock Russell 1000	722,631,596	3.87									
Russell 1000	, ,	3.87									
Excess		0.00									
DE Chaus Commingled Fund	127.012.000	4.07	12.05	C F1	15.00	20.20					10.71
DE Shaw Commingled Fund Russell 1000	137,812,888	4.07 3.87	12.05 7.95	6.51 5.96	15.96 14.45	28.29 25.53					10.71 8.70
Excess		0.20	4.10	0.55	1.50	25.53					2.01
			3		3						
Total Small Cap Equity	126,269,790	1.09	5.05	1.56	16.11	26.96	3.12	10.12	12.46	4.57	6.41
Russell 2000		1.93	5.20	2.33	21.45	36.11	6.93	12.89	13.51	7.22	7.90
Excess		-0.84	-0.15	-0.77	-5.34	-9.15	-3.80	-2.77	-1.05	-2.65	-1.49





Composite Returns (NET)	Market Value (\$)	1 Mth.	3 Mth.	YTD	FYTD	1 Yr.	3 Yr.	5 Yr.	7 Yr.	10 Yr.	ITD
QMA US Small Cap	126,269,790	1.09	5.05	1.56							14.79
Russell 2000		1.93	5.20	2.33							12.94
Excess		-0.84	-0.15	-0.77							1.85
Total International Equity	728,014,795	1.61	7.65	5.34	7.93	16.45	0.41	4.47	4.48	0.67	5.17
MSCI ACW ex US-IMI		1.74	8.02	5.38	11.04	19.33	0.08	3.86	4.76	1.63	4.73
Excess		-0.13	-0.36	-0.05	-3.11	-2.88	0.33	0.61	-0.27	-0.96	0.44
Total Developed Markets Equity	647,749,394	1.56	7.44	5.08	7.66	15.43	0.49	4.97	4.87	1.10	3.95
MSCI ACW ex US-IMI		1.74	8.02	5.38	11.04	19.33	0.08	3.86	4.76	1.63	4.48
Excess		-0.18	-0.58	-0.30	-3.38	-3.90	0.41	1.11	0.11	-0.53	-0.53
Baillie Gifford	218,252,349	0.97	6.46	6.29	7.00	15.28	1.27				6.73
MSCI ACWI ex US Growth		2.02	7.72	6.14	6.24	15.09	0.99				4.88
Excess		-1.06	-1.26	0.15	0.76	0.20	0.28				1.85
Blackrock EAFE Index Fund	137,360,096	1.43	7.95	4.37	10.39	16.19	-0.35				0.09
MSCI EAFE ND		1.43	7.94	4.37	10.30	15.75	-0.62				-0.18
Excess		0.00	0.01	0.00	0.10	0.44	0.27				0.27
Mondrian Investment Partners	218,356,464	2.42	8.28	4.31	7.19	15.31	0.05	3.98	4.80	1.53	5.05
MSCI ACWI ex US Value		1.22	8.16	4.36	16.41	24.80	-0.56	3.51	4.27	1.25	4.91
Excess		1.20	0.12	-0.05	-9.22	-9.49	0.61	0.47	0.53	0.28	0.15
FIAM Intl Small Cap	73,780,485	0.99	6.96	5.19	6.05	14.88	1.27				5.48
MSCI ACWI Small Cap ex US Net		2.63	8.83	6.57	10.95	19.52	1.80				6.35
Excess		-1.65	-1.87	-1.37	-4.90	-4.64	-0.53				-0.87





Composite Returns (NET)	Market Value (\$)	1 Mth.	3 Mth.	YTD	FYTD	1 Yr.	3 Yr.	5 Yr.	7 Yr.	10 Yr.	ITD
Total Francisca Markets Facility	90 205 401	2.00	0.20	7 44	10.15	25.52	0.24				0.40
Total Emerging Markets Equity	80,265,401	2.08	9.39	7.44	10.15 13.58	25.52	-0.34				0.48
MSCI Emerging Markets ND		3.06 -0.98	8.94 0.45	8.70 -1.26	-3.43	29.46 -3.94	1.35 -1.70				0.31
Excess		-0.98	0.45	-1.26	-3.43	-3.94	-1.70				0.17
EV Parametric EM	80,265,401	2.08	9.39	7.44	10.15	25.52					4.99
MSCI Emerging Markets GD		3.07	9.03	8.71	13.82	29.94					4.92
Excess		-0.98	0.36	-1.27	-3.67	-4.42					0.07
Total Fixed Income	696,037,964	0.49	2.64	1.57	4.44	9.95	3.84	4.23	5.56	5.13	5.66
Samcera Fixed Income Benchmark		0.74	1.64	1.28	0.16	4.68	2.82	2.35	3.77	4.49	5.13
Excess		-0.25	1.00	0.29	4.28	5.27	1.01	1.88	1.79	0.64	0.54
Total Domestic Fixed Income	589,534,881	0.58	2.52	1.85	4.00	9.55	4.09	4.26	5.59	5.20	5.80
Samcera US Fixed Inc Benchmark	200,00 1,000	0.74	1.69	1.24	1.06	5.29	3.35	2.66	4.10	4.72	5.34
Excess		-0.16	0.84	0.61	2.95	4.25	0.74	1.60	1.49	0.48	0.46
Total Core Fixed Income	426,364,075	0.64	1.78	1.22	1.30	6.39	3.65	3.48	4.86	4.68	5.50
Bloomberg Barclays US Aggregate	420,304,073	0.67	1.01	0.87	-1.68	1.42	2.64	2.24	3.47	4.08	5.09
Excess		-0.03	0.77	0.35	2.98	4.98	1.01	1.25	1.38	0.40	0.41
FIAM Core Bond	246,624,117	0.71	1.53	1.16	-0.34	4.19	3.20	3.07	4.39	4.79	4.87
Bloomberg Barclays US Aggregate		0.67	1.01	0.87	-1.68	1.42	2.64	2.24	3.47	4.28	4.39
Excess		0.04	0.52	0.29	1.34	2.78	0.56	0.84	0.92	0.51	0.48
Western Total Return	109,533,060	0.69	2.71	1.71	5.57	12.10					4.27
Bloomberg Barclays US Aggregate		0.67	1.01	0.87	-1.68	1.42					2.19
Excess		0.02	1.70	0.84	7.25	10.68					2.08
Blackrock Inter Gov	70,206,897	0.32									
Bloomberg Barclays US Aggregate	. , -	0.67									
Excess		-0.36									
Total Opportunistic Credit	163,170,806	0.43	4.24	3.34	10.38	17.26	5.88	8.96	9.74		9.89
BB Barc BA Intermediate HY Ind	, ,,	0.98	3.09	1.88	6.66	13.41	4.79	6.21	7.70		8.00
Excess		-0.55	1.15	1.45	3.72	3.85	1.09	2.75	2.04		1.89





Composite Returns (NET)	Market Value (\$)	1 Mth.	3 Mth.	YTD	FYTD	1 Yr.	3 Yr.	5 Yr.	7 Yr.	10 Yr.	ITD
AG Opportunistic Whole Loan	16,663,195	0.00	0.00	0.00	6.57	5.52					2.03
BB Barc BA Intermediate HY Ind		0.98	3.09	1.88	6.66	13.41					4.80
Excess		-0.98	-3.09	-1.88	-0.09	-7.89					-2.77
Angelo Gordon	20,733,118	2.27	7.82	2.27	10.20	6.61	7.96				9.18
BB Barc BA Intermediate HY Ind		0.98	3.09	1.88	6.66	13.41	4.79				5.51
Excess		1.29	4.73	0.39	3.54	-6.80	3.17				3.67
Beach Point Select Fund	45,448,200	0.14	4.46	4.01	11.01	18.73					10.03
BB Barc BA Intermediate HY Ind		0.98	3.09	1.88	6.66	13.41					5.52
Excess		-0.84	1.37	2.12	4.35	5.32					4.51
Brigade Cap Mngmt	71,489,584	-0.01	4.25	4.25	12.06	28.65	3.88	6.32			7.11
BB Barc BA Intermediate HY Ind		0.98	3.09	1.88	6.66	13.41	4.79	6.21			7.21
Excess		-0.99	1.16	2.37	5.40	15.23	-0.90	0.11			-0.09
TCP Direct Lending VIII	8,836,709	2.05	2.05	2.05							
BB Barc BA Intermediate HY Ind		0.98	3.09	1.88							
Excess		1.07	-1.04	0.17							
Total Global Fixed Income	106,503,083	0.01	3.14	0.13	6.50	12.02	2.29	3.71			4.48
Samcera Global Fixed Benchmark		0.52	1.42	1.73	-4.07	1.67	-0.26	0.48			1.56
Excess		-0.51	1.72	-1.60	10.57	10.35	2.55	3.23			2.91
Franklin Templeton	106,503,083	0.01	3.14	0.13	6.50	12.02	1.83	3.43			4.25
BB Barclays Multiverse Index		0.52	1.42	1.73	-4.07	1.67	-0.26	0.48			1.56
Excess		-0.51	1.72	-1.60	10.57	10.35	2.09	2.95			2.68
Total Risk Parity	285,651,278	2.88	5.40	3.74	1.98	13.12	5.06	5.20			6.03
Samcera Risk Parity Benchmark		1.93	4.76	3.49	7.83	15.56	7.03	9.18			8.71
Excess		0.94	0.64	0.25	-5.84	-2.45	-1.97	-3.97			-2.68
AQR Global Risk III	133,436,141	3.06	4.94	3.94	3.92	13.44	2.31	3.55			4.64
Samcera Risk Parity Benchmark		1.93	4.76	3.49	7.83	15.56	7.03	9.18			8.71
Excess		1.13	0.18	0.45	-3.91	-2.12	-4.72	-5.63			-4.07





Composite Returns (NET)	Market Value (\$)	1 Mth.	3 Mth.	YTD	FYTD	1 Yr.	3 Yr.	5 Yr.	7 Yr.	10 Yr.	ITD
Panagora	152,215,137	2.72	5.81	3.56	0.34	12.84					6.06
Samcera Risk Parity Benchmark		1.93	4.76	3.49	7.83	15.56					6.36
Excess		0.78	1.05	0.07	-7.48	-2.73					-0.30
Total Alternatives	470,263,895	2.43	3.65	3.12	11.19	9.11	5.95	5.19	-6.29	-7.48	-3.13
Samcera Alternatives Benchmark		2.04	4.74	3.26	10.45	16.59	5.04	8.08	9.18	6.26	7.39
Excess		0.39	-1.09	-0.14	0.74	-7.48	0.91	-2.89	-15.47	-13.74	-10.52
Total Private Equity	239,773,698	3.02	4.12	4.14	15.90	14.07	14.33	12.65			-25.14
Samcera PE Benchmark		3.97	8.51	6.18	17.21	30.01	13.11	17.18			17.18
Excess		-0.94	-4.40	-2.04	-1.31	-15.94	1.22	-4.53			-42.31
Total Hedge Fund Composite	230,490,197	1.82	3.22	2.00	5.96	3.60	8.20	6.39			5.44
Samcera LIBOR + 4%		0.39	1.16	0.78	3.03	4.53	4.31	4.27			4.27
Excess		1.44	2.06	1.22	2.93	-0.93	3.89	2.12			1.17
AQR Delta XN	160,915,697	2.27	3.71	2.60	6.96	4.38	8.77	6.73			5.73
Samcera LIBOR + 4%		0.39	1.16	0.78	3.03	4.53	4.31	4.27			4.27
Excess		1.89	2.55	1.82	3.93	-0.16	4.46	2.45			1.46
Standard Life GARS	69,574,500	0.80	2.10	0.38	2.62	1.22					-1.39
Samcera LIBOR + 4%		0.39	1.16	0.78	3.03	4.53					4.46
Excess		0.41	0.94	-0.40	-0.41	-3.31					-5.85
Total Inflation Hedge	533,310,129	0.29	2.84	0.90	6.64						12.46
SamCERA Inflation Hedge Index		0.24	3.35	1.41	3.62						8.17
Excess		0.04	-0.51	-0.51	3.02						4.29
Total TIPS	71,346,741	0.28	1.11	1.16	1.77						2.64
BBG Barclays US TIPS		0.47	1.22	1.32	-0.17						1.53
Excess		-0.19	-0.10	-0.16	1.94						1.11





Composite Returns (NET)	Market Value (\$)	1 Mth.	3 Mth.	YTD	FYTD	1 Yr.	3 Yr.	5 Yr.	7 Yr.	10 Yr.	ITD
Brown Brothers Harriman	71,346,741	0.28	1.11	1.16	1.77	4.37	1.11	0.29			2.76
BBG Barclays US TIPS	7 2,3 10,7 12	0.47	1.22	1.32	-0.17	3.36	1.89	0.77			3.11
Excess		-0.19	-0.10	-0.16	1.94	1.01	-0.78	-0.48			-0.35
Total Real Estate	252,584,412	0.00	2.02	0.05	3.77						8.73
Samcera NCREIF ODCE EW (gross)		0.00	2.16	0.00	4.39						6.66
Excess		0.00	-0.14	0.05	-0.62						2.07
Invesco Core Real Estate	241,432,991	0.00	2.08	0.00	3.71	8.86	11.99	11.59	12.90	5.41	7.81
Samcera NCREIF ODCE EW (gross)		0.00	2.16	0.00	4.39	9.27	12.25	12.22	13.30	5.63	7.68
Excess		0.00	-0.08	0.00	-0.67	-0.40	-0.26	-0.63	-0.41	-0.22	0.13
Invesco US Val IV	11,151,420	0.00	1.05	1.05	5.81	5.50					13.51
Samcera NCREIF ODCE EW (gross)	11,131,120	0.00	2.16	0.00	4.39	9.27					10.28
Excess		0.00	-1.11	1.05	1.43	-3.77					3.23
Liquid Real Assets	159,719,898	0.40	4.57	2.24							
SamCera Custom Real Asset Index		0.42	5.28	2.85							
Excess		-0.02	-0.71	-0.62							
SSGA CST REAL ASSET NL	159,719,898	0.40	4.57	2.24							
SamCera Custom Real Asset Index		0.42	5.28	2.85							
Excess		-0.02	-0.71	-0.62							
Total Private Real Assets	49,659,078	1.43	5.50	1.82	28.53						47.51
SamCera Custom Real Asset Inde	-,,-	0.42	5.28	2.85							
Excess		1.01	0.22	-1.04							
Total Cash	164,027,487	0.07	-0.11	-0.18	0.60	0.73	0.48	0.54	0.64	0.77	2.03
Samcera Cash Benchmark	104,027,467	0.07	0.11	0.09	0.80	0.73	0.48	0.34	0.04	0.77	1.88
Excess		0.04	-0.24	-0.26	0.27	0.34	0.10	0.14	0.13	0.73	0.16
LXCESS		0.02	-0.24	-0.20	0.55	0.34	0.32	0.40	0.31	0.04	0.10
SamCera General Account	153,052,495	0.07	0.20	0.14	0.45	0.61	0.37	0.27	0.28	0.94	2.02
County Treasury Pool	10,842,193	0.00	0.00	0.00	0.00	0.00	0.07	0.36	0.56	0.64	2.71
San Mateo County ERA	3,885,972,570	1.83	5.33	3.57	8.43	15.52	5.57	8.13	8.79	4.74	6.69
Samcera Total Plan Benchmark		1.80	5.20	3.52	8.52	16.57	5.43	8.16	9.12	5.65	6.98
Excess		0.03	0.13	0.05	-0.09	-1.05	0.14	-0.04	-0.33	-0.90	-0.28

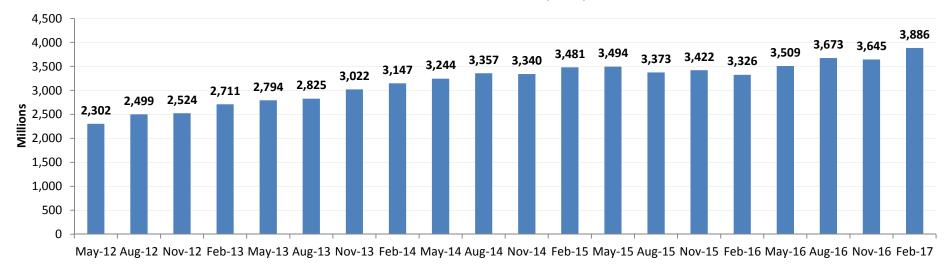




### **Record of Asset Growth**

	Three Months	One Year
TOTAL FUND		
Beginning Market Value	3,644,666,077	3,325,598,045
Contributions	1,406,827,279	1,654,949,125
Withdrawals	-1,363,709,946	-1,620,800,665
Income Received	7,150,044	37,621,848
Gain/Loss	190,843,848	487,003,293
Ending Market Value	3,885,972,570	3,885,972,570

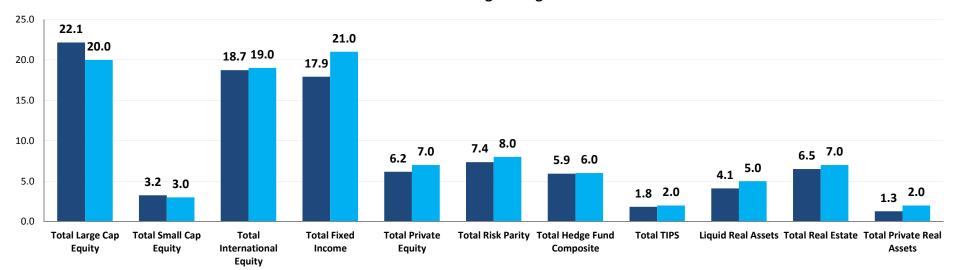
### **Net Asset Values Over Time (\$000)**







### **Actual vs Target Weights**



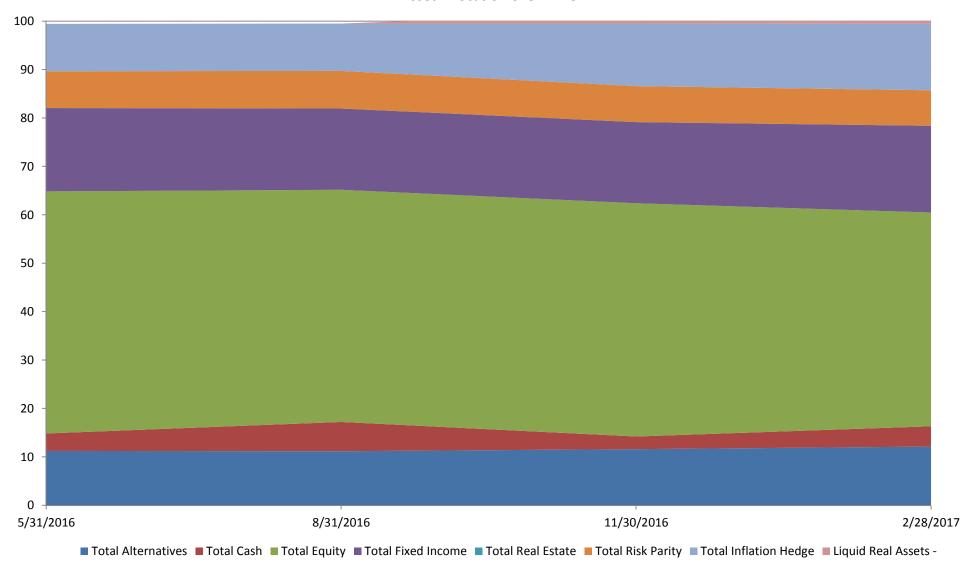
■ Actual ■ Target

	Min	Actual	Target	Deviation	Max
Total Large Cap Equity	18.0	22.1	20.0	2.1	22.0
Total Small Cap Equity	1.0	3.2	3.0	0.2	5.0
<b>Total International Equity</b>	17.0	18.7	19.0	-0.3	21.0
Total Fixed Income	19.0	17.9	21.0	-3.1	23.0
Total Private Equity	5.0	6.2	7.0	-0.8	9.0
Total Risk Parity	6.0	7.4	8.0	-0.6	10.0
<b>Total Hedge Fund Composite</b>	4.0	5.9	6.0	-0.1	8.0
Total TIPS	0.0	1.8	2.0	-0.2	4.0
Liquid Real Assets	3.0	4.1	5.0	-0.9	7.0
Total Real Estate	5.0	6.5	7.0	-0.5	9.0
Total Private Real Assets	0.0	1.3	2.0	-0.7	4.0



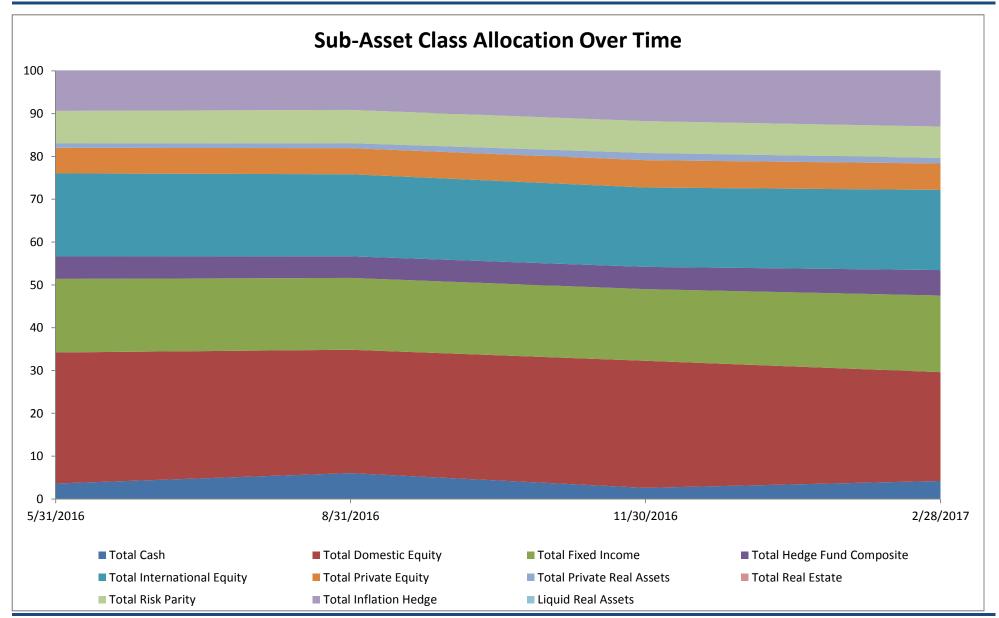
#### February 28,2017

#### **Asset Allocation over Time**











#### SAN MATEO COUNTY EMPLOYEES' RETIREMENT ASSOCIATION Board of Retirement

March 28, 2017 Agenda Item 6.2

**TO:** Board of Retirement

**FROM:** Lilibeth Dames, Investment Analyst

**SUBJECT:** Report on Global Custodian (Northern Trust) Annual Review

#### **Staff Recommendation**

Accept the report on the annual review of SamCERA's custodian bank.

#### **Background**

Northern Trust became SamCERA's custodian effective July 1, 2014. Northern Trust provides SamCERA with global custody and securities lending services.

#### Discussion

On March 2<sup>nd</sup>, SamCERA staff held the annual review meeting in SamCERA's office for Northern Trust. Gary Guibert, Patrick Mauloff, Maria Frommelt and Nivia Gilkey attended from Northern Trust.

The meeting lasted approximately 1.5 hours, and consisted of a firm/organizational update, global custody overview and a service performance review. In addition, Northern Trust reviewed some of the latest enhancements rolled out in their Risk Analytics area and its new partnership with CEM for cost benchmarking services.

Northern Trust continues to provide excellent levels of service to staff in accordance with expectations. There were no major concerns identified during the review.

#### **Attachment**

Northern Trust Custodial Annual Review Questionnaire 2017





Response to the Annual Review Questionnaire for:

SAN MATEO COUNTY EMPLOYEES' RETIREMENT ASSOCIATION – SAMCERA



# **CONFIDENTIALITY STATEMENT**

<u>Confidentiality Notice:</u> All materials contained in this Request For Proposal (RFP) response or later provided or referred to as part of the tendering process, including the description of Northern Trust, its systems, processes and pricing methodology, are proprietary information of Northern Trust. In consideration of acceptance of this RFP response, the recipient agrees that it will keep all such materials strictly confidential and that it will not, without the prior written consent of Northern Trust, distribute such materials or any part thereof to any person outside the recipient's organization or to any individual within the recipient's organization who is not directly involved in reviewing this RFP response, unless required to do so by applicable law.

If the recipient is a consultant acting on behalf of a third party client, the recipient may share such materials with its client if it includes a copy of these restrictions with such materials. In such event, the client agrees to comply with these restrictions in consideration of its accepting such materials.

Confidentiality Notice: This communication is confidential, may be privileged, and is meant only for the intended recipient. If you are not the intended recipient, please notify the sender as soon as possible.

#### Corporate Social Responsibility

As part of our Corporate Social Responsibility initiatives, Northern Trust has implemented several "green" processes into our RFP production. As such, our proposal response is printed double-sided on paper which is both FSC and Green Seal Certified, and contains 50% Post Consumer and 50% Recycled Content. If your organization would prefer a single-sided printed copy, please contact the Salesperson listed on the inside of the Title Page and we would be pleased to arrange delivery.



# **CONTACT DETAILS**

### **Gary Guibert**

Client Executive

**Tel** 312.444.5913

Email Gig1@ntrs.com

The Northern Trust Company 50 South LaSalle Street Chicago, IL 60603

www.northerntrust.com



# TABLE OF CONTENTS

Organizational Update	5
Custodial/Accounting Review	12
Securities Lending Review	21
Performance & Analytical Review	21
Outlook/Conclusion	26

# **EXHIBITS**

SOC 1

Exhibit 01

Exhibit	02	Insurance Certificate
Exhibit	03	Code of Conduct and Ethics
Exhibit	04	Business Continuity and Disaster Recovery Plan Brochur
Exhibit	05	Subcustodian Network List



# NORTHERN TRUST'S RESPONSE TO THE ANNUAL REVIEW OUESTIONNAIRE FOR SAMCERA

## ORGANIZATIONAL UPDATE

Provide an update on The Northern Trust's organization, with particular emphasis on (a) changes to your management structure over the past eighteen months and (b) additions/deletions in clients and (c) change in assets that you custody. All significant changes should be accompanied by an explanation.

#### CHANGES TO MANAGEMENT STRUCTURE

As our clients' needs continue to grow in both the domestic and international marketplace, wewill continue to proactively realign our services to incorporate one global arena. We have detailed below any significant changes to our management staff, but confirm these did not disrupt client servicing in any manner.

#### 2017

- On January 17, 2017, Northern Trust announced several leadership changes designed to enhance opportunities
  for strategic growth, effective February 1, 2017, with the exception of Teresa Parker's position which is subject
  to regulatory approval.
  - Pete Cherecwich, former President, C&IS-Americas and President of Global Fund Services (GFS), was appointed President of C&IS. Pete will remain on Management Group and report to Mike O'Grady, President, Northern Trust.
  - Jeff Cohodes, former Chief Risk Officer, was appointed President of C&IS-Americas. He will also serve as Chief Advisor for Global Counterparty Strategy. Jeff will remain on Management Group and report to Pete Cherecwich
  - Wilson Leech, former President, Northern Trust-Europe, Middle East & Africa (EMEA), was appointed Chief Risk Officer. Wilson will remain on Management Group and report to CEO Rick Waddell. He will be based in Chicago.
  - Teresa Parker, former Chief Operating Officer for C&IS, was appointed President, Northern Trust-EMEA. Teresa will join the Management Group and report to Pete Cherecwich.

#### 2016

- On July 19, 2016, Northern Trust announced that President William L. Morrison was appointed to a new role as Vice Chairman, effective October 1, 2016.
- On October 26, 2016, Northern Trust announced that Caroline Higgins was appointed as head of Global Fund Services business in Asia.
- On November 15, 2016, President of C&IS, Mike O'Grady, was appointed President of Northern Trust and a director of the Corporation and Bank, effective January 1, 2017. He will maintain his responsibilities as President of C&IS until his replacement is determined.

#### CLIENTS GAINED/LOST

The following table represents the number of clients gained and lost and their market value over the past 18 months.

	CLIENTS GAINED			CLIENTS LOST				
Year	Number of Clients	Market Value (\$ billions)	Year	Number of Clients	Market Value (\$ billions)			
2016	117	\$243.67	2016	47	\$19.25			



#### CHANGE IN ASSETS

As of December 31, 2016, Northern Trust had 2,279 institutional trust and custody clients with approximately \$6.2 trillion in assets.

As of December 31, 2015, Northern Trust had 2,181 institutional trust and custody clients with approximately \$5.6 trillion in assets.

#### 2) What is Northern's philosophy and current policy regarding new business?

We review our staffing needs, both on a corporate-wide and division-specific basis, throughout every year to determine the appropriate staffing levels to meet our annual growth expectations. Based on the results of these reviews, we increase staff if appropriate to continue to provide our clients the highest level of service.

#### Provide a list of services available through your firm, including the number of staff supporting those services.

Northern Trust delivers comprehensive global custody capabilities, customized to help meet our client's specific requirements, including:

- Safekeeping: Hold and protect assets
- Trade Settlement: Transmit precise, timely trade information and execute settlements
- Tax Reclamation: Recover taxes in markets that have tax treaties and exemptions
- Income Collection: Collect income on portfolio holdings promptly
- Corporate Actions: Monitor events thoroughly and settles entitlements
- Proxy Voting: Submit votes per client instructions
- Accounting: We offer multicurrency trade date accounting with full accruals
- Daily Unitized Valuation: Provide NAV services to commingled fund and segregated mandates.

To help derive maximum value from the client's portfolio, we also offer:

- Benefit Payments: Comprehensive benefit disbursement capabilities which offer you a full array of tax, payment and mailing options.
- Risk and Analytics: Monitor and evaluate performance with our suite of analytical tools
- Securities Lending: Enhance overall performance with this fully collateralized investment activity
- Foreign Exchange: Conduct transactions accurately and at competitive exchange rates
- Commission Management: Reduce commission exposure and enhance performance through effective transaction cost control
- Transition Management: Minimize the cost and risk of asset reallocation
- Fund Administration: Accounting and administration for onshore and offshore collective investment programs, including services for alternative investments
- Trade Services: Selectively outsource components of the post-execution trade process
- Trade Execution Analysis: Evaluate the client's execution and post-trade processing charges including commissions, trade execution and local fees
- Investment Operations Outsourcing: Outsourcing components or fully outsourcing the client's investment management operation to Northern Trust.



#### MASTER TRUST/MASTER CUSTODY - STAFF FIGURES

As of December 31, 2016, Northern Trust had 17,414 total active employees worldwide. Of this figure, 12,145 individuals are dedicated to supporting our worldwide institutional asset servicing business.

We have broken this figure down by functional category below.

Department	Total
Accounting	554
Alternative Assets	784
Asset Coding & Pricing	119
Asset Servicing	1,402
Banking	219
Client Servicing	451
Executive	81
Finance	495
Foreign Exchange and Cash	411
Human Resources & Training	318
Investment Manager Servicing (GFS)	4,519
Investment Risk & Analytical Services (IRAS)	368
Legal	105
Marketing/Business Development	141
NTSI/Brokerage	99
Product Management & Support	129
Risk Management	666
Securities Lending	215
Technology & Other Operations Support	1,069
Total	12,145

# 4) Has your firm or any of its employees been involved in regulatory or litigation actions related to your business in the past eighteen months? If yes, please provide details.

As one of the world's leading providers of asset servicing, Northern Trust and its subsidiaries are occasionally named as a defendant in custody related litigation. However, in the past 18 months, Northern Trust has not been subject to any litigation that has had a material effect on its ability to perform services for its clients.

Further, Northern Trust and its subsidiaries occasionally receive requests for information from government and regulatory agencies. Northern Trust frequently does not know if such requests are related to a formal government or regulatory investigations or, assuming an investigation is underway, whether Northern Trust is a target of such investigation or simply thought to be in possession of information pertinent to such investigation. Northern Trust is not currently involved in any government or regulatory investigation or proceeding that would have a material impact on its ability to provide custody services to its clients.



5) Provide an assessment of the most recently conducted internal and external audits of your firm as they relate to the areas of custody, accounting, performance and/or security lending. Please note any material findings or recommendations if applicable.

#### INTERNAL AUDIT

Northern Trust maintains an internal audit staff (known as Audit Services) who are financial, operational, risk, compliance, and information technology (IT) specialists located globally.

Audit Services reports directly to the Audit Committee chairman, a member of the Board of Directors. All worldwide auditors ultimately report to the Executive Vice President/General Auditor, who reports directly to the Audit Committee and administratively reports to the Chairman & CEO.

#### PROCESS AND METHODOLOGY

Audit Services is organized to parallel the corporation's business unit structure, producing benefits such as increased contact with, and access to, business unit managers.

Audit Services uses a risk-based methodology to arrive at a rolling 12 month plan based on assessment of inherent risk and an evaluation of controls in order to arrive at residual risk. In addition, this risk-based plan is overlaid with coverage of the key operating risks and controls as part of the SOC 1 Report.

Audits and SOC 1 testing are executed on a global basis to ensure adequacy of coverage and to promote consistency in policies and control procedures. The annual Audit Plan is assessed based on the Audit Services continuous monitoring and risk assessment effort which includes:

- Regular meetings with regulators, external auditors, and risk management/compliance
- Participation as a non-voting member in risk committees, councils, and task forces, as well as in product risk and service provider reviews
- Quarterly call programs and discussions with Executive and Senior Management
- Audit Watch Lists developed and Audit Plan adjusted quarterly based on ongoing assessments of risks and issues

A rated report is issued for all audits performed, and the results are shared with senior management and relevant internal governance committee(s), as well as with the Audit Committee. Audit Services monitors the closure of issues reported and performs follow-up workusing a risk-based approach.

#### EXTERNAL AUDIT

Northern Trust's consolidated financial statements are audited annually by KPMG. As part of its annual review, KPMG provides an opinion of our accounting methodology as being in conformity with U.S. Generally Accepted Accounting Principles (GAAP).

In addition, Northern Trust prepares an in-depth report (SOC 1 Report) on the internal controls applicable to processing client transactions. We engage KPMG to perform an examination of our SOC 1 Report in accordance with The American Institute of Certified Public Accountants' (AICPA) Statement on Standards for Attestation Engagements (SSAE) No. 16 "Reporting on Controls at a Service Organization" and give us an opinion as to the operating effectiveness of the controls identified.

Northern Trust's SOC 1 Report, inclusive of the opinion provided by KPMG, is intended to relieve a client's auditor of the necessity of a similar study of its procedures during the audit of a particular plan. The Custody and Fund Services SOC 1 Report is produced on a semi-annual basis and accompanies our clients' annual reporting package.

Please refer to the attached Exhibits for our most recent SOC 1 Report.



#### MATERIAL FINDINGS

There have been no material issues noted by internal and external audits since the last audit.

6) Describe the levels of insurance coverage maintained by your firm. E-mail a current certification of insurance to Investments@samcera.org.

Northern Trust maintains the following corporate insurance coverage to protect Northern Trust against extraordinary events:

- Bankers Blanket Bond. USD 50 Million limit. Insured with Chubb, AIG, Houston Casualty, Great American, and CNA. The Bankers Blanket Bond covers criminal acts of officers and employees, loss of property (cash-securities) through burglary, robbery, false pretenses, mysterious disappearance, on premises, in-transit, forgery, alteration of securities, forgery with loan participation or trading. This policy conforms to Section 412 of the Employee Retirement Income Security Act of 1974 (ERISA). This policy is required for FDIC insured institutions. This policy expires on June 1, 2017. Lead Policy #81865905
- Electronic Computer Crime Policy. USD 250 Million limit. Insured with Chubb, AIG, Houston Casualty, Great American, CNA, QBE, Berkshire Hathaway, Syndicates of Lloyds of London and Everest National. Protects Northern from dishonest acts of loss resulting directly from the Insured having transferred, paid or delivered any money or property as the direct result of fraudulent input or modification of electronic data into the Insured's computer systems or computer programs; fraudulent voice initiated money transfers or electronic communications to or from the Insured; forged telefax, acts of hacker, virus, causing damage or destruction to data or media, including robbery, burglary, larceny, theft, extortion. This policy expires on June 1, 2017. Lead Policy #81944186
- Excess Bond and Computer Crime Policy. USD 100 Million limit. Insured with Chubb, Liberty, Zurich, Houston Casualty, Axis, CNA, Great American, Lloyds of London. Provides additional excess limits upon the exhaustion of limits under the Bankers Blanket Bond and the Electronic Computer Crime Policy. This policy expires on June 1, 2017. Lead Policy #81944189
- All Risk Physical Loss of Securities. USD 50 Million limit, insured with Lloyds of London syndicates. This insurance provides protection for loss of customer's securities while in our custody or held at any other assigned custodial location. This policy serves in conjunction with the exhaustion of the Bankers Blanket Bond to provide excess limits for securities held at other than the bank premises and while in transit. This annual policy expires on June 1, 2017. Policy #FS1690403
  - The Depository Trust & Clearing Corporation (DTCC) provides additional levels of protection for on-premises and transit coverage as well as numerous other policies designed to protect institutions that use DTCC services: Fidelity Bond/Electronic Computer Crime/Professional Liability coverage USD 100 Million insured through Lloyds of London Syndicates; All Risk Premise & Transit coverage USD 700 Million (excess to Bond/ECCP/PL limit) insured through Lloyds of London Syndicates; Mail Insurance coverage USD 20 Million limit insured through Travelers Casualty & Surety Co. of America. These policies expire October 31, 2017.
- Bankers Professional Liability Errors & Omissions. USD 100 Million limit, insured with CNA, Zurich, Chubb, Liberty, Houston Casualty, Axis, Arch, Freedom Specialty, QBE. This policy protects Northern against a legal liability incurred from an act, error or omission committed in our performance of professional services. This policy includes cover for Lender Liability and Fiduciary Liability. This annual policy expires on June 30, 2017. Lead Policy #267890702



- Directors & Officers Liability. USD 125 Million limit and Side A Liability USD 125 Million limit insured with, CNA, Travelers, Houston Casualty, Chubb, Arch, Liberty, Axis, Freedom Specialty, Zurich, AIG, Berkshire Hathaway, Zurich (Zeus). Protects directors and officers against judgments, settlements and expenses arising from litigation brought against them while acting in their capacity as a director or officer. Policy also reimburses the Corporation for indemnification expenses and securities litigation. This annual policy expires on June 30, 2017. Lead Policy #267890702
- Comprehensive Domestic General Liability. USD 2 Million Aggregate limit insured with Federal Insurance Company/Chubb. This policy has several lines of coverage protecting Northern from third party liability claims made against Northern. Per Occurrence Limit USD 1 Million; Aggregate Limit USD 2 Million; Personal & Advertising Injury USD 1 Million; Damage to premises of others USD 1 Million, Medical USD 10,000; products and completed operations included in cover. This annual policy expires on 31st December 2017. Policy #35762845
- Comprehensive Foreign General Liability. USD 2 Million Aggregate limit insured with Federal Insurance Company/Chubb. This policy has several lines of coverage protecting Northern from third party liability claims made against Northern. Per Occurrence Limit USD 1 Million; Aggregate Limit USD 2 Million; Personal & Advertising Injury USD 1 Million; Damage to premises of others USD 1 Million, Medical USD 10,000; products and completed operations included in cover. This annual policy expires on December 31, 2017. Policy #36028384
- Auto Liability. USD 1 Million insured with Federal Insurance Company/Chubb. This policy provides protection
  for bodily injury and property damage liability claims made against Northern for any owned, leased, borrowed or
  hired vehicle (any auto coverage) by Northern Trust Corporation, its affiliated and subsidiary companies. This
  annual policy expires on December 31, 2017. Policy #73508655
- Workers Compensation/Employers Liability. Statutory for Workers Compensation. USD 1 Million E.L. Each Accident/USD 1 Million E.L. Each Disease/each employee/USD 1 Million E.L. Disease Policy Limit insured with Zurich North America. This policy serves two purposes: provides medical and indemnity for employees who are injured on-the-job including coverage for occupational illness; and, provides liability coverage to the employer for alleged negligence for on-the-job injuries. This annual policy expires on December 31, 2017. Policy #WC9308127-14
- Employers Liability for United Kingdom. GBP 25 Million insured by Zurich Insurance plc. This policy provides liability coverage to the employer for alleged negligence for on-the-job injuries. Several countries are included in this policy. This annual policy expires on December 31, 2017. Policy #054/2C01/JJ352979/2
- Um bre lla Liability. USD 75 Million Aggregate limit insured with Federal Insurance Co/Chubb; Continental Casualty Company/CNA. This policy serves in an excess limits capacity upon the exhaustion of liability policies so noted in the Schedule of Underlying on file with the insurance carriers. This annual policy expires December 31, 2017. Lead Policy #79219585

Recognizing significant and well-thought out controls, the limits of insurance in place protecting our Corporation have been determined to be adequate by the Business Risk Committee of the Board of Directors of Northern Trust Corporation as reviewed on an annual basis. All policies are for Named Insured: Northern Trust Corporation ET AL, which includes all subsidiary and affiliated companies. Insurance coverage is placed with well-respected insurance carriers, having an AM Best, Moody's and/or Standard & Poor rating of A- or better, financial sufficiency of "X" or better. Carrier's financial stability is reviewed annually by the Credit Risk Committee.



Insurance limits do not extend to third party clients, but rather act to reimburse Northern for its' insured loss. Client obligations and fiduciary responsibilities are not limited by insurance coverage terms, conditions, deductibles and limits, as insurance is never a guarantee that a claim may be covered by a policy of insurance. The Corporation remains responsible for legal liabilities imposed against it and to that end; the capital of the Corporation is available.

A current certification of insurance has been submitted to Investments@samcera.org, and is also attached as an Exhibit.

# 7) Do you have a written policy on ethics? If so, please e-mail the policy to <a href="mailto:lnvestments@samcera.org">lnvestments@samcera.org</a>.

A current copy of Northern Trust's Ethics Policy has been submitted to Investments@samcera.org, and is also attached as an Exhibit.

#### 8) Update all significant personnel changes to the "SamCERA Team".

From inception of the relationship, Maria Frommelt has been added as Client Service Manager. She succeeds Patrick Fitzgibbons who took on a new role within Northern Trust. Also Kim Cole has been added as Division Manager to Public Funds, replacing Jeff Porta, who has also taken on a new role with the Bank.

#### 9) Provide an overview of your firm's business continuity plan.

Northern Trust's business continuity philosophy and ongoing review efforts emphasize disaster prevention, mitigation and recovery. Our work environment is regularly reviewed to identify, avoid and/or minimize potential sources of risk and the likelihood of significant service interruptions.

Because we view data security and business continuity as mission-critical, we have devoted significant planning, resources and staff to the development and implementation of our plans. The primary components of these plans are summarized below:

- 24/7 / 365 monitoring of critical support systems, using staff and electronic tools.
- Two peer Corporate Data Centers in separate geographic locations each complete with total system redundancy, data back-up, and sufficient processing and bandwidth capacity to run the critical workloads of both centers.
  - In the event of a disaster at one of our Corporate Data Centers, the other data center can recover all critical processing within 12 hours or less. Individual applications, whether disrupted by an entire data center outage or other incident, may be recovered in 5 hours or less.
  - Data centers are connected to multiple Internet entry points to ensure connectivity, and supported by a network with a highly redundant, self-healing where possible, diverse and easily re-routable design.
  - Critical production data is continuously mirrored between both centers via a private, dedicated point-to-point fiber optic network. An electronic data vaulting program is in place between both centers to further protect client data and ensure continuity. Robotic tape backups are also created daily, and stored in both data
- State-of-the-art security and fire protection systems for all data processing facilities.
- Alternate work locations for staff, including our own recovery space, contracted recovery space, and work-from-home programs.
- Regularly scheduled site hazard analyses to identify potential vulnerabilities and mitigate known risks.

All of our BC/DR plans are reviewed, tested and updated on a continual basis. Please refer to the attached Exhibits for a more detailed description of our BC/DR program.



# CUSTODIAL/ACCOUNTING REVIEW

10) Provide a full review of the custodial process, including (a) who is responsible for various stages of the process, (b) your assessment of the value added by your policies and procedures, (c) what are the advantages/disadvantages of your international custodial relationships, (d) your assessment of the risks associated with SamCERA's use of your services and (e) which parts of your procedures are not functioning as well as you would expect.

#### REVIEW OF CUSTODIAL PROCESS

The following outlines the key areas of custodial process:

At its most basic level, Northern Trust's services are built on our ability to hold client assets in a safe, efficient, and secure environment without impeding the trading of those assets. Highlights of our custody and safekeeping services for SamCERA include:

- Scale and Coverage: Northern Trust maintains assets in physical and book entry form in 104 global markets, holding more than \$3.97 trillion in assets worldwide.
- Automation and Efficiency: We support direct connectivity with brokers and depositories to facilitate the automated transfer of your assets.
- A strong network: Our network of subcustodians is rigorously monitored, and agent banks are selected based
  on a combination of creditworthiness, service levels, and ability to support best practices. All of our
  subcustodians are SWIFT-capable, allowing for automation in trade communication and reconciliation.

All of our subcustodians are held to high standards of quality. Our network management team continuously reviews subcustodian performance, and our credit committee re-evaluates each subcustodian's creditworthiness on an ongoing basis. Finally, we have structured reviews for every subcustodian to ensure that your assets are held in the most secure environment possible.

A broader review of our custody includes:

Northern Trust's **Straight-through Processing (STP)** solution offers an end-to-end trade settlement capability for depository-eligible assets, incorporating automation, accuracy, and transparency. Our clients benefit from higher settlement rates and are able to view up-to-date information on the status of their assets.



#### Trade Capture

- >99% auto capture rate on all trades
- Automated capture via SWIFT or other e-formats
- Automated validation of trade information
- · Exceptions routed to a repair queue and chased by IMLG experts

#### Asset Setup

- Automated comparison against our security master file
- Instant setup of new assets with information required to facilitate processing -system can process hundreds of securities in seconds
- · Nightly feeds from data vendors with auto updates, ensuring accuracy

### Communication

- · Electronic connectivity via SWIFT, flatfile, and other methods
- · Auto confirmation with brokers and investment managers
- · Pre matching using CTM, OASYS, and MISYS
- · Exceptions automatically routed to a repair queue and chased daily

#### Settlement

- · All exceptions are cleared by settlement date
- · Automatic settlement of positions/cash on settlement date
- · Exceptions automatically routed to a repair queue for resolution
- · Daily chasing and reporting of exceptions

#### Reconciliation

- · Automated reconciliation with depositories and investment managers using SmartSteam' TLM
- Daily reconciliation with depositories
- · Reconciliation with investment managers can be daily, weekly, monthly, or quarterly

#### Income Collection

- Income information automatically received from a stable of data sources prior to payable date and verified
- Income Maps" created for each security as data is received
- Income automatically posts to client accounts (contractual vs. actual income varies by market and asset type)

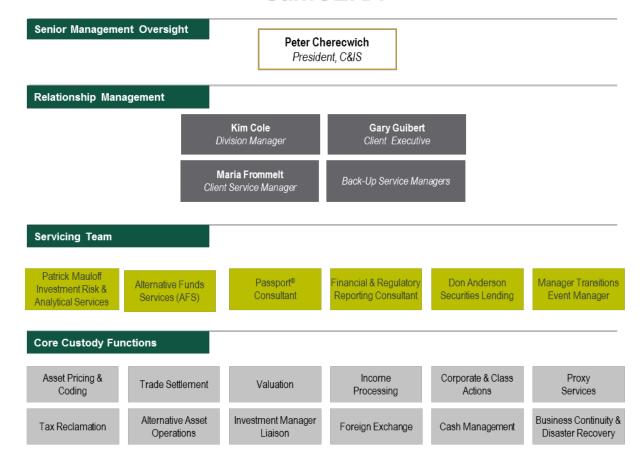
### Reporting

- · Daily and intra day reporting on trade status
- Extensive statistical reporting is available
- Available on demand or via periodic reporting packages
- · Exportable to excel, word, .csv, or .pdf files



#### RESPONSIBILITY FOR VARIOUS STAGES OF THE PROCESS

# **SamCERA**



# VALUE ADDED BY NORTHERN'S PROCESSING AND ADVANTAGES OF GLOBAL OPERATION GLOBAL, ROUND-THE-CLOCK SUPPORT

As a leading global custodian, Northern Trust continually strives to provide the systems and support structure required to support global, round-the-clock trading. With regional client centers in North America, Europe and Asia, we employ a "follow the sun" model that serves our clients' trading requirements in all time zones.

Northern Trust's global operating model is designed to be efficient, flexible, and comprehensive. Because all of our clients are serviced using the same global operating platform in all markets, we are able "pass the book" from office to office and offer 24 hour-a-day, 7-day—a-week processing of our clients' global portfolios. Furthermore, this one-system approach allows for the seamless transfer of portfolio information among clients, their external investment managers, our appointed subcustodians, and Northern Trust personnel, thus increasing efficiency and reducing opportunities for error.





#### ASSESSMENT OF RISKS

Assessment of the risks associated with SamCERA's use custody can be grouped by the functions we believe support the primary role of a custodian bank, which is to hold in safekeeping the assets of SamCERA. The key functions of Northern Trust are to:

- Hold assets in custody. This occurs onshore, offshore with an affiliate, or offshore with a subcustodian. When
  needed, the main custodian is responsible for selecting the sub-custodian.
- Provide daily and/or monthly asset pricing. Pricing information is provided to custodians by third party vendors that are reviewed for accuracy and methodology.
- Monitor and settle depository transactions. Custodians are also critical in monitoring and settling trades. They
  are connected electronically to the depositories, providing operational efficiencies and economies of scale when
  initiating and settling trades.
- Monitor and post income payments. Custodians track and record interest on bonds and equity security dividends. The custody system monitors the scheduled payment date and ensures the correct payment is posted to the right account.
- Provide audited reporting. The custodian provides final market value, transactions, cash positions, and cash activity on a daily or monthly basis.

Also under contracted services to SamCERA is Northern's role in providing proxy voting, tax reclaim services, corporate actions, cash management, performance reporting, risk reporting, securities lending, and foreign exchange. Each carries its ownset of risks. Examples include:

#### CONTRACT RISK DEFINITION

Contract risk is the risk that something material is missing from the custody contract or that key

Operational topics have not been clearly or completely described. Lack of clarity in key areas presents significant risk

#### **EVALUATION CRITERIA**

Investors should conduct a comprehensive evaluation of the custody contract on a periodic basis. There are a number of key operational factors to evaluate within the custodial agreement to ensure they have been clearly defined, including the roles and responsibilities of the custodian and client; the description of services provided by the custodian to ensure that the contract and related service descriptions suitably protects the client from losses due to negligence, fraud and willful misconduct.

#### PROCEDURES NOT FUNCTIONING WELL

We believe the above were well addressed by SamCERA and Northern Trust. Also supported by our SOC 1 Report and independent audits, we believe that our procedures are functioning well.

11) Describe the relative strength and longevity of your staff. Are any of your operations outsourced? If the answer is yes, provide details regarding the firm(s) with which your firm has contracted.

#### STRENGTH AND LONGEVITY OF STAFF

Client Executives average 19 years of service to Northern Trust, and are part of our 451 client servicing staff members worldwide.

#### **OUTSOURCING OPERATIONS**

As is standard in the industry, Northern Trust contracts with various subcustodians to allow our clients to invest in foreign markets. Additionally, Northern Trust receives daily price feeds from various vendors. Finally, Northern Trust partners with Broadridge Financial Solutions for proxy processing. Northern Trust does not consider such partners (pricing and proxy vendors) to be its subcontractors or agents.



All other services are provided in-house by Northern Trust. Please refer to the attached Exhibits for our Subcustodian Network list.

12) What are your mission critical systems? Has your firm experienced any problems with these systems in the past eighteen months? When were these systems implemented and when were they last upgraded? Do you anticipate any changes to these systems in the next eighteen months?

#### MISSION CRITICAL SYSTEMS

Northern Trust's in-house computer facilities include the following systems:

#### **UNIX/LINUX**

There are several operating system alternatives for Unix/Linux applications - Red Hat Linux ES 6 and 7 IBM AIX 6 and 7, or Oracle Solaris 10 and 11.

For the Red Hat Linux (x86) 64-bit operating system, we have standardized on HP ProLiant hardware for standalone, physical servers. We have also virtualized over 90% of our Red Hat Linux environment, employing a mix of consolidated infrastructure solutions including vBlock, and Nutanix hardware.

We also employ Oracle Exalogic and Exadata engineered (consolidated infrastructure) systems running Oracle Enterprise Linux.

Our IBM AIX operating systems run on Logical Partitions within several models of IBM hardware, including the E880, the Power 795, Power 750, and Power 740 systems.

For the Oracle Solaris operating system, we support Oracle servers based on the SPARC processor. Much of our Solaris environment has recently been virtualized on Oracle T4 and T5 systems.

All production systems are built with either a warm standby host available in a second data center or a live/live or master/slave configuration, with the hosts split between data centers. Data is kept in synch by various forms of hardware or software based DASD mirroring.

For applications that can withstand only very short unplanned outages, high availability is provided by creating a "cluster", utilizing Veritas Cluster Server (VCS) in the Solaris environment. High availability in the Linux environment is implemented via horizontal scaling on clustered servers sharing Global File Systems (GFS2) AIX high availability is achieved using Live Partition Mobility.

Our strategic Unix/Linux database platforms are Oracle 11g on Red Hat Linux ES, Solaris and AIX and Oracle 12c within Containerized Databases on Exadata systems.

#### **MICROSOFT**

Northern Trust currently supports 64-bit Windows 2008, 2012 and 2016 for application servers, IIS versions 7.0, 8.0, 8.5 and 10 for web servers and MS-SQL 2008, 2012, and 2014 for database servers.

Physical applications deployed in the Microsoft environment are built on HP Blade and Proliant DL machines with 2 or 4 processors, depending on the application and size of its user base. When feasible multiple applications are consolidated into our VMWare Virtualization environment using VMWare ESXi 5.5 or 6.x. The systems are built on HP Blades, VCE Vblock and Nutanix hardware.

All critical production systems are built with either a warm standby host available in a second data center or a live/live or master/slave configuration, with the hosts split between data centers



For applications less critical that can withstand unplanned outages are recovered from daily back-ups to a designated test system or spare server from Northern's Commvault Galaxy Backup Environment.

#### Z/OS (FORMERLY OS/390) AND Z/LINUX

Northern Trust's production mainframe environment consists of twoz10 Series processors running z/OS version 1.9 in a Parallel SYSPlex environment. Additionally, each mainframe footprint is configured with two integrated facility for Linux (IFL) running RedHat Linux, which is providing a distributed gateway into the mainframe DB2 environment. Northern Trust's mainframe database environment consists of DB/2 Universal Database for z/OS version 8 and IMS version 9.

For business continuity purposes, another Z-series mainframe and an asynchronously maintained copy of the production DASD environment is housed at our second datacenter. Both mainframe complexes are maintained inhouse by Northern Trust at current, industry-standard levels of software and hardware. Additional capacity is added as business demands warrant.

#### **OS/400**

Northern Trust's iSeries (AS/400) environment currently runs i5/OS Version 7 Release 1. DB2 UDB is the relational database and it is integrated into the operating system.

We can advise that there is no reliance on third parties for development and customization to our systems. Northern Trust's mainframes are updated in-house at least once a year. Further, our technology platforms are constantly monitored for performance and capacity.

#### SYSTEM OUTAGES

Northern Trust Technology set goals of scalability, flexibility and availability for its global platform over a decade ago, and set about ensuring that applications and infrastructure are in place to meet those goals. As a result, all major challenges have already been addressed with the outcome of an ongoing robust, reliable and functionally rich environment for clients. This is demonstrated by the fact that Northern Trust's systems have minimal downtime. Due to the careful selection and design of hardware, software and systems personnel, Northern averages 99.9% system availability across our processing and client delivery systems over the last three years.

The average length of time systems take to recover can range from minutes to several hours, depending on the situation. Problem complexity, time of day when the outage occurs, and potential need for external vendor involvement are all factors, which can affect the recovery time. Northern Trust has sophisticated system monitoring, firecall, and escalation procedures to ensure that all appropriate resources are assigned to resolve outages as quickly as possible. In addition, we have sophisticated business continuity and disaster recovery capabilities

As a result of these capabilities, any computer downtime is usually transparent to our clients.

#### SYSTEM IMPLEMENTATION AND UPGRADES

Northern Trust maintains robust and mature platforms, and continues to invest significant capital in each to ensure we have the capabilities and scalability that our clients require. Northern Trust allocates a percentage of capital each year to upgrade or replace applications that it deems at risk or nearing end of life.



System/Function	Year Installed	Life Expectancy	In-house or Vended	Real-Time vs. Batch
Asset Servicing System	1990	Indefinite	In-house	Real-Time
Fund Accounting (Global Invest One)	1983	Indefinite	Vended (FIS)	Real-Time
Transfer Agency (Multifonds 1)	2004	Indefinite	Vended (Multifonds)	Real-Time
Performance Analytics Calculation Engine (Analytical/Performance)	2001	Indefinite	In-house	Batch
Northern Trust Passport (Client/investment manager reporting and information delivery system)	1994	Indefinite	In-house	Real-Time

#### ANTICIPATED CHANGES TO THE SYSTEMS

We do not anticipate any major system changes or conversions in the next eighteen months. Slightly more than 50% of our annual technology budget is invested in systems development and enhancement and slightly less than 50% is spent on operational maintenance. Approximately half of our technology budget is dedicated to our core system developments and upgrades, and the other half supports our front-end online system for clients, Passport<sup>®</sup>.

Unlike many of our competitors (whose technology dollars cover many businesses), our clients can be assured that our investment is targeted at enhancing the asset servicing and asset management services we provide.

#### Discuss the Global Custodian marketplace and Northern Trust's relative success or failure in the current market.

#### NORTHERN TRUST DIFFERENTIATORS IN GLOBAL CUSTODIAN MARKETPLACE

Northern Trust's core differentiators include our well-earned reputation for exceptional client service, technological infrastructure, and our sterling financial strength and stability. As it relates specifically to our capabilities as a global custodian, these are some of the features that separate us from our competitors:

A strong network. Our subcustodians' ability to provide us with quality information on all types of market events ensures the overall quality of our services. We dedicate considerable resources to selecting the highest quality providers and holding them to high standards. Over years of building relationships with subcustodians, we are able to leverage their local market expertise and identify service solutions that go beyond the industry-accepted service levels. Finally, we make this "on-the-ground" market intelligence available to clients, a key added value in our service model.

**Best-in-class reconciliation process.** We perform daily, position-level reconciliations of both stock and cash through what we believe is the most automated reconciliation practice in the market. The ability to ensure the accuracy of our books and records gives clients peace of mind, and positively impacts the accuracy of our event processing for items such as income, corporate action events, taxation issues, and proxy voting.

**Customized support for client requirements.** Our Subcustodian Network Management Team supports our clients with all specialized requirements in emerging or exotic countries. We go to great lengths to assist our clients with market entry, paperwork, and registration requirements.

•

<sup>1</sup> Formerly IGEFI



# 14) What "standards" of measure do other clients employ when evaluating Northern Trust's Global Custodial capabilities? What standards does your firm utilize when performing a self-evaluation?

Trust/global custody is our flagship franchise. We cannot expect to grow if we are unsuccessful in serving our clients. We are advised that clients use these GENERAL standards when evaluating Northern Trust's custody capabilities:

- **Superior Service:** Sustain best-in-class service to clients, as evidenced by exceptional (90%) approval ratings in our annual client satisfaction survey.
- Organic Growth: Expand our capabilities and global reach, while focusing on core business lines and client satisfaction.
- Technological Leadership: Retain industry leadership with enhancements that enable our clients to efficiently serve their constituents.
- Risk Management: Maintain good stewardship of our organization from the perspective of operational, credit, interest rate and reputational risk.
- Performing a self-evaluation is aligned with our internal and external audit reviews combined with customer satisfaction ratings.

#### 15) Discuss the environment, outlook or any trends in both domestic and international class actions.

In the US, Northern Trust monitors the impact that settled class action law suits may have on SAMCERA's portfolios. In order to locate the existence of class actions, we subscribe to several class action notification services, including Securities Class Action Services (SCAS) from ISS, a leading provider of risk management and corporate governance services to the global financial community. More detailed sources for notification of settlement are:

- Security Class Action Services LLC (SCAS) alerts from RiskMetrics (www.riskmetrics.com/scas)
- Legal, Consultancy, and Accounting Newsletter from Mondag.com
- Stanford Law School Securities Class Action Clearinghouse (www.securities.stanford.edu)

#### The notices include:

- Name of class action and description of settlement
- Court-appointed claims administrator
- Website with all court documents and claim forms
- Class period and eligible assets (security identifiers)
- Filing and objection deadlines

The custodian also notifies investment managers of class action settlements via its web-based system. As soon as funds from the claimed settlement are received, the custodian automatically posts them to SamCERA's accounts.

In terms of managing SamCERA's participation in such settled actions, we have a team of market specialists that oversee the filing of class action settlement claims. The team is responsible for the process, from beginning to end, providing consistency across the filing and tracking of class action claims for audit purposes. It performs three primary functions for securities litigation that have settled through the U.S. courts (where claim administration is being handled by U.S. claim administrators):

- Tracking of settled law suits upon request, we supply data to providers who track pending law suits and client notification
- Filing of claims
- Posting of subsequent disbursements to client portfolios



The United States continues to be the primary venue for class action activity worldwide (approximately 97% of class actions take place in the U.S.). For class actions settled through the U.S. courts where a U.S. claims administrator is appointed, our custodian notifies SamCERA via web-based reporting, files the claims in accordance with SamCERA's entitlement, and posts the collected proceeds to SamCERA's accounts.

#### FOREIGN CLASS ACTION:

(Global Class action activity is still low, although growing in non-U.S. jurisdictions.) For class actions outside the U.S. courts, we pass along notifications SamCERA. The Class Action module on Passport allows for Class Action reporting that also specifies the class actions where we are not allowed to autonomously proceed with the action. Conversely, since 2011, we file claims in Canada and the Netherlands, whenever the claim filing occurs after a court settlement and the custodian is allowed.

In summary, for global Class Action, SamCERA must choose to opt-in to a global class action detailed as follows:

- Custodian provides information on a best effort basis of active actions in the global markets that currently
  allow for class litigations.
- SamCERA must choose to opt-in.
- Currently, there are only a few foreign markets that allow for class action law suits, including Canada, and European countries like Austria, Belgium, Denmark, France, Germany, Italy, Netherlands, Portugal, Russia, Switzerland and UK. All are opt-in except Netherlands with is questionably opt-in and opt-out.
- In opt-in cases, SamCERA must work directly with law firms to secure settlement proceeds.
- Northern posts the proceeds to SamCERA's account, once received.

We are also working with external vendors to offer clients with an added solution to Global Class Action. An official release of the information will soon be provided.

# 16) Detail Northern Trust's perspective of SamCERA's performance expectations for Northern's accounting group, as spelled out in the contract and how Northern Trust is doing relative to those expectations.

We are still operating under a 6 business day deadline for issuing audited accounting statements. Page 8 of Schedule A of the custody agreement calls for receipt of "holdings and transaction information" by the 4th business-day from all managers including Alternative investments- LBOs, venture capital, real estate, [hedge funds], etc.

For each of SamCERA's alternative investment funds, Annette Bryan, a Northern Trust technician with industry experience is assigned to handle all aspects of data collection, reconciliation, and problem resolution. She and her team, with the support of Patrick Fitzgibbons actively chase the managers and track receipt of statements. One issue has been that some of the managers have not met deadlines for preliminaries or finals. In those instances, Annette is to contact, and has been contacting, the manager to ensure delivery of the statement.

We have instituted an "official" preliminary performance report which enables us to be better positioned to meet the agreed upon deadlines.



### SECURITIES I ENDING REVIEW

17) Security lending – Any issues in how we utilize your services? What are the current trends in revenue sharing? How does our revenue split compare with your other security lending clients?

There are no issues with how SamCERA utilizes Northern Trust's securities lending program as the program is customized based upon SamCERA's risk tolerances. SamCERA's earnings could potentially be increased through acceptance of additional borrowers. Revenue sharing in Securities Lending continues to be driven by the fee split sharing model. Fee splits have remained fairly stable with a slight increase to the client side over the more recent time frames. SamCERA's current fee split is very favorable to SamCERA relative to other public funds of similar lendable asset size and similar earnings potential. This is likely due to SamCERA being a recent entrant to Northern Trust's securities lending program.

## PFRFORMANCE & ANALYTICAL REVIEW

18) Provide a full review of the performance process, including (a) who is responsible for various stages of the process, (b) your assessment of adequacy of communication between performance and accounting, (c) which parts of your procedures are not functioning as well as you would expect.

#### OVERVIEW OF PERFORMANCE SYSTEM

Our internally developed performance system is a single, flexible, worldwide, multi-currency engine, which supports all asset classes and all clients regardless of geographical location. Our performance module offers tremendous flexibility and customization to properly analyze any investment strategy regardless of mandate or the investment program structure.

Performance data (positions, valuations, and transactions) is sourced directly from our accounting database. An extract from the accounting database to our performance module is triggered after each day's transaction activity and updated valuations have been processed.

Rates of return and other measures are calculated in accordance with CFA Institute, GIPS, and BAI standards.

Prior to producing any periodic performance reporting for the client, we reconcile return calculations using a series of automated on-line tools and exception-based reports to flag items falling outside of defined tolerance levels.

All of the following analytical information is available:

#### **CALCULATION FREQUENCY**

- Accounts, aggregations, and indexes: daily, monthly, and cumulative
- Universe composites and populations: quarterly and cumulative

#### FLEXIBLE CATEGORIZATION

- Total fund gross and net of fees
- Asset class returns
- Regional returns
- Variety of sector returns (GICS, FTSE, Russell, Style and Size, Fixed Income Sectors, and maturity bands, etc.)
- Custom categorization



#### SECURITY LEVEL RETURNS

- Security level returns sorted by market value or greatest asset impact
- Long-term, dollar-weighted rates for alternative assets

#### **ATTRIBUTION**

- Total plan fund
- Arithmetic and geometric equity models (for single currency)
- Arithmetic and geometric equity models (for multiple currencies)
- Stock level
- Arithmetic and geometric fixed income models (for single currency)
- Arithmetic and geometric fixed income models (for multiple currencies)
- Risk decomposition

#### **CHARACTERISTICS**

- Worldwide equity and fixed income security characteristics
- Portfolio vs. benchmark comparisons

#### COMPOSITES AND POPULATIONS

- Trust composites & populations: Corporate ERISA, Public Funds, and Not-for-Profits
- Multiple trust composites and populations based on fund size
- Multiple program universes for comparison to your aggregations
- Multiple asset class and style manager universes
- 3rd party universes from TUCS, Venture Economics, etc.

#### **INDEXES**

- Thousands of indexes from all index vendors
- Custom benchmarking support

#### **MISCELLANEOUS**

- Statistical calculations such as standard deviations, tracking error, Sharpe Ratios, etc.
- Correlation analysis for managers and asset classes
- · Specialized support and analytics for private investment, including private equity, real estate, and hedge funds
- Ex-post Value at Risk
- "Peek-through" on commingled fund accounts

#### PRIVATE MONITOR™

Private Monitor™ is a comprehensive custom report for private equity and real estate investments that includes internal rates of return and funding and distribution ratios grouped by vintage year and type, portfolio asset allocation by partnership type, and opportunity costs analysis. Benchmarking reports depicting the private equity portfolio's value added over the public market, your program versus the returns of other private equity and real estate programs, and universe comparisons by vintage year are included.

#### ADEQUACY OF COMMUNICATION

Our performance and accounting inputs are sourced from the same database. Using one database promotes accuracy of data across all reporting, so there is no need for a special reconciliation process. The benefit of a single database source is that the accounting audit provides the foundation for the performance audit.



Prior to preparing any periodic performance reporting for the client, we reconcile return calculations using a series of automated online tools and exception-based reports to flag items falling outside of client-defined tolerance levels. All potential discrepancies are researched and resolved before results are considered final.

Additionally, we can undertake a monthly performance sign-off with your investment managers. As an initial step, mutually agreed upon tolerances are determined for each fund manager. We then compare rates of return with investment managers and analyze discrepancies that fall outside of the tolerance levels. In the unlikely event that the source of a discrepancy cannot be identified, Northern Trust will stand behind its return calculation as an independent third party.

Our dedicated index staff collects and verifies index results daily. We maintain relationships with the larger providers of index information (Barclays, Russell, Wilshire, MSCI, JPM, etc.) which provides us with additional support regarding source data. Most index data is loaded electronically into our database. Automated audit checks have been implemented to assure that index files have been received and to verify their accuracy.

19) Describe the relative strength and longevity of your staff. Are any of your operations outsourced? If the answer is yes, provide details regarding the firm(s) with which your firm has contracted.

#### IRAS STAFF OVERVIEW

Our clients are supported by our **Investment Risk & Analytical Services (IRAS)** group. The unit is staffed with more than 368 investment professionals, with service teams and support personnel located in all three major regions offering 24-hour processing and coverage.

Clients are assigned a dedicated Senior Consultant and Analyst. The Consultant is responsible for tailoring a performance analysis program that is aligned with a client's specific needs. They also provide ongoing professional support and training to ensure that clients are able to fully utilize the power and utility of our performance product range and introduce new capabilities and enhancements. The Analyst works in support of the Consultant and with our Operations Group to ensure data quality.

Our Senior Consultants have more than 15 years of experience and possess either a graduate degree and/or a CFA designation. These professionals typically have prior experience working at investment management firms, outside consulting firms, plan sponsor organizations, and other areas within Northern Trust.

Recognizing need for specialists in a complex investment environment, we also have three specialist teams dedicated to alternative investments, manager compliance, and ex-ante risk analysis, allowing us to bring additional resources to the relationship, when appropriate. Our IRAS professionals are supported by:

- A dedicated Product Development Team
- Comprehensive Economic Research, Investment Research, and Accounting Teams
- Pow erful systems architecture that provides the flexibility to meet clients' evolving needs, and
- A dedicated staff of over 50 Information Technology professionals.

#### EXTERNAL VENDORS

Northern Trust has developed long-standing, solid working relationships with all of its vendors. The strength of our relationships has resulted in customized changes, excellent support, sufficient testing, and upgrades for our clients.

In order to provide the best capabilities available, we partner with external vendors who can enhance the information and expertise that we bring to our clients. In addition to reviewing vendors regularly, we develop customized solutions with them to meet our clients' unique performance needs. The vendors we work with to provide the client with performance evaluation include:



- BlackRock Solutions
- Bloomberg
- The Burgiss Group
- Compustat (S&P)
- Datastream International
- Frank Russell
- FTSE Group
- Interactive Data Fixed Income Analytics

- Evestment
- Morningstar
- MSCI Barra
- RIMES Technologies
- StatPro
- TUCS (Trust Universe Comparison Service)
- Thompson Reuters

# 20) Discuss the Performance & Analytical marketplace and Northern Trust's relative success or failure in the current market.

We combine over 35 years of performance analysis experience and innovation with our powerful and integrated technology platform to deliver timely, accurate, and customized decision support information to our clients. As a leading global custodian, Northern Trust stands in a class of its own when it comes to our performance analysis capabilities, due to our:

- Experienced professionals All performance measurement and analysis is provided in-house through our Investment Risk & Analytical Services (IRAS) unit. The unit is staffed with more than 350 investment professionals with service teams and support personnel located in three major regions offering 24-hour processing and coverage. Client service teams are comprised of senior consultants who have more than 15 years of experience and usually possess either a graduate degree and/or a CFA designation. These professionals typically have prior experience working at investment management firms, outside consulting firms, plan sponsor organizations, and other areas within Northern Trust.
- Powerful technology Our proprietary, single, multi-currency platform is tightly integrated within our single global operating platform, and provides daily and monthly performance measurement and related analytics to our clients worldwide, regardless of their geographical location. Integration with our custody accounting records ensures consistent processing, data integrity, a full audit trail, and fast turnaround times.
- Sophisticated reporting Northern Trust provides analysis on a daily, monthly, and quarterly basis. All performance returns and analytics are integrated and available on-line in one module using Passport<sup>®</sup>, which provides clients with daily, easy to use, interactive access. In other words, when analyzing a single manager or asset class, it is not necessary to move from module to module to retrieve a complete set of analysis (i.e. from attribution module to universe module to characteristics module, etc.). Our reporting has the flexibility to customize content, display, and formatting of data that populates our standard template-based reporting with the particular strategy employed by an investment manager. Other reporting features include:
  - · Fully customizable dashboards to easily monitor critical fund and manager metrics
  - Support for client written commentary in monthly performance reports
  - A custom benchmark builder that allows us to create virtually any blended benchmark requested. It features flexible rebalancing intervals and component weighting schemes.
  - Support of custom categorization requests. For example, a client may wish to create a non-standard region for both an account and its benchmark.
  - In addition to maintaining standard fund, program and manager universes, our universe module can support requests for parameter-driven custom universes.
  - We offer a full set of attribution capabilities including total fund, equity, and fixed income. Our attribution reporting has a "carve out" feature that is used for investment accounts that employ multiple strategies. This feature allows clients to view results for a specific segment of the portfolio in isolation (in other words, the "carve out" is prorated to 100%).



- As an extension of our attribution capabilities and using standard deviation, tracking error and information ratios, we also offer risk adjusted attribution.
- Leg level returns and exposures for derivatives
- Optional "Cost of Carry" return calculation for options and futures.
- Lagged and non-lagged performance results for alternative investments
- Direct access to returns and analytics through Excel
- Access to performance reporting and dashboards through Northern Trust's iPad app.

Coupled with our 24-hour servicing and support infrastructure, we believe we are able to provide our clients with superior quality decision support content on a daily basis.

### 21) Detail Northern Trust's perspective of SamCERA's performance expectations for Northern's performance group, as spelled out in the contract and how Northern Trust is doing relative to those expectations.

Deliverables related to performance analytics in the contract lists the following:

#### ISSUE PRELIMINARY FUND VALUATION INFORMATION FOR MONTHLY REPORTS.

For those funds that have been identified, Northern generates fund values for monthly account statements using a specified process to estimate the NAV's.

#### PROVIDE MONTHLY PERFORMANCE DATA ON A GROSS AND NET OF FEES BASIS.

For month end performance, preliminary results shall be available on the 1st day after month end and everyday thereafter until final numbers are available. Final "signed-off" monthly performance results shall be available approximately 2-4 business days after accounting has been finalized.

For monthly audited accounts, monthly rates of return are dollar-weighted, based on fully accrued, trade-dated transactions and asset positions. Northern Trust's Investment Risk & Analytical Services (IRAS) uses an industry standard BAI iterative (Newton Raphson method) Internal Rate of Return (IRR) calculation method. The IRR calculation uses an iterative technique, which solves for the rate that would discount all flows to zero.

Transactions are incorporated on the day in which they are executed, at the prevailing conversion rate. In situations where cash flows exceed 10% of the beginning market value, the value of the portfolio (as of the day before the cash flow) is recalculated and the sub-period returns are created for the month and then linked to remove the possible distortion (due to the large cash flow).

Returns for periods longer than one month are time-weighted rates, calculated by linking the monthly dollar-weighted rates together. Non-annualized rates are used for time periods shorter than one year and annualized rates are used for periods longer than one year. For private equity, real estate, and other investments structured as partnerships, IRR returns are available for periods longer than one month.

#### PROVIDE CUSTOMIZED BOARD PERFORMANCE REPORT ON A MONTHLY BASIS.

We verified all the data elements currently on the report. SamCERA acknowledged that there may be some variation in format due to different report writing applications.

#### PROVIDE ACCESS TO BENCHMARK RETURNS AND BUILD CUSTOMIZED BENCHMARKS.

We believe we are meeting each expectation as we workvery closely with SamCERA, when needed to secure each deliverable.



# OUTLOOK/CONCLUSION

#### 22) What is Northern Trust's outlook for the Global Custodial marketplace?

Over the next few years, C&IS has a straightforward plan to grow our asset servicing business:

- Be where our clients need us, when they need us. Northern Trust has global operating hubs in Chicago, London, Singapore and Bangalore. These hubs are supplemented by additional worldwide offices to give Northern Trust a total of 25 global locations. All locations are connected on a global technology platform that allows us to "pass the book" and provide 24/7 support around the world. We intend to expand our international presence, capabilities and client base to keep pace with globalization and client demand.
- Leverage global expertise. We maintain expert global staff and a top-tier subcustodian network which we expand in response to client demand. We aggregate local market expertise to strengthen our services, and share it with clients to support informed investment decisions.
- Maintain our position of industry leadership. Service excellence is a function of first rate people and peerless decision support technology. Sustained investment in such tools as risk management, compliance, performance measurement and online reporting is a central tenet of our plan. By investing in technology and services that alleviate the administrative burdens of our clients, we will continue to help them focus on their core strategies.
- Execute plans for strategic growth. We are deliberate in our growth strategy, balancing our expansion plans with a commitment to sustaining client service. Our clients appreciate this approach, as they derive benefits from added capability, while retaining attentive service.
- Remember all of our stakeholders. Supporting clients is our first priority. As part of that, we must also support shareholders by generating strong, stable returns, as well as provide employees with a positive work environment, competitive benefits and opportunities for professional growth.

#### COMMITMENT TO TECHNOLOGY

Twice a year, Northern Trust sends representatives to Silicon Valley to meet with technology leaders and to preview current innovations to determine potential business alignment. Investment professionals from our private equity group along with executives from our Technology Enterprise group interview Silicon Valley innovators and see first-hand product demos. The private equity research team reviews with an eye for investment (spending in excess of \$750 Million), and the technology executives with an eye for applicability to Northern Trust. This strategy has proven to be effective with Northern Trust deploying and using venture capital start-up technologies. Connections in Silicon Valley provide Northern Trust access to deploy capital start-up technologies leading to faster time to market and resource efficiency.

Additionally, Northern Trust's Chief Technology Officer, Scott Murray, serves on the CIO Advisory Board for a Silicon Valley Investment Fund. Below are examples of our progress:

#### DEPLOY VENTURE CAPITAL START-UP TECHNOLOGIES

- Big Data Cloudera Hadoop
- Software Build Capabilities GIT, Atlassian
- Fraud Behavioral Analytics Guardian Analytics
- Private Cloud Compute VCE Vblock
- Next Generation Virtual Desktop Nutanix

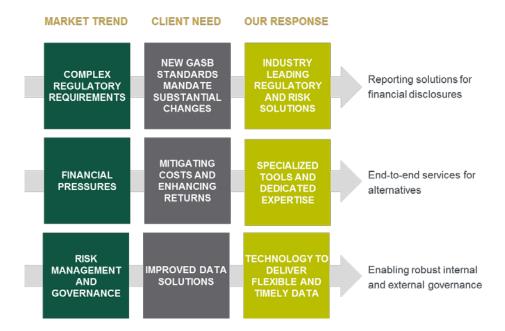


### DEPLOY OPEN SOURCE COMMUNITY TECHNOLOGIES

- Internet Frameworks Spring
- Netw ork Monitoring SmokePing
- Source Code Repository GIT
- Static code Analysis SONAR
- User Interface Library jQuery, JavaScript

# 23) What issues are other clients concerned with in regards to products, markets, education and governance?

Please see the chart below for trend of client concerns:



## 24) Describe your outlook on strategic partnerships.

Our outlook to effective strategic partnership is to marry our strengths with the operations needs of the SamCERA staff. With focus on custody services, the four cells that follow serve as a synopsis of ways that we partner with clients as a way that allows operational tasks to be virtually outsourced to Northern Trust:

### Support to NTAM Investment Pass port® and Web-Investment Accounting and Brokerage based data access Managers appointed Reps by SamĊĖRA A pivotal service that Flocal contacts for Expert in the use of our Primary contact for brings to the forefront investment services, online Web portal. investment managers Available to provide the truest value of including daily sweep of appointed by City of training to the staff of Atlanta. The IMLG team Northern Trust's idle cash and also for relationship SamCERA investment index as well SamCERA and SIS., in oversees Northern That includes GAAP the use of the system, as brokerage related Trust's relationship with products, like aid in designing custom practices, but also investment managers regulatory support. commission recapture report packages, and and serves as a point of all under one institution. working with technology escalation for resolving staff to build out custom reconciliation or trade technology when and related issues. where required .



# 25) Describe your assessment of the relationship between The Northern Trust and SamCERA. How can we better take advantage of your firm's capabilities?

We believe we have developed a productive way of working together; a way that provides you with a high quality and responsive relationship while looking to minimize burden on staff. Reflecting on our experiences with SamCERA, we believe the following are of importance to you as well:

### A STRATEGIST WHO WORKS TO TRACK YOUR RETURN ON INVESTMENT

- Flexible tools for in-depth analysis of performance, risk and alternative assets
- Consultative support from industry experts who understand the public fund sector

### A PARTNER WHO UNDERSTANDS SUPERIOR SERVICE

- Information and communication tools that are customized to help you focus on what's important
- Individualized service solutions built around your needs. One example includes the Preliminary Hedge Fund Reporting that is being done monthly.
- Access to expert professionals who understand your organization and who deliver real value

### AN INDUSTRY LEADER WHO MEETS BOTH CURRENT AND FUTURE NEEDS

- Reporting that gives you control over what you see and when you see it
- An extensive suite of tools to help SamCERA fulfil regulatory reporting obligations accurately and with minimal disruption. SamCERA will continue to benefit from reporting packages and data analysis tools to facilitate reporting for GASB, and any other regulatory reporting required. As these requirements change, our product and accounting experts are looking ahead to your future needs, and are positioned to develop new solutions
- Better ways to take advantage of Northern Trust services include this operational and service oriented review.
   Other ways include product enhancement discussions of items like such as the performance Dashboards. We also recommend:

Board presentations on Class Actions, particularly on the class suit landscape in eth global markets and how Northern is positioned to support its US based clients.

Other periodic presentations to staff and/or the Board to discuss specific industry trends and direction that may clients are taking and product updates.



# SAN MATEO COUNTY EMPLOYEES' RETIREMENT ASSOCIATION Board of Retirement

March 28, 2017

Agenda Item 6.3

TO:

**Board of Retirement** 

FROM:

Doris Ng, Investment Analyst

128

SUBJECT:

Report on Cash Overlay (Parametric Minneapolis) Annual Review

# Staff Recommendation

Accept the report on the annual review of SamCERA's overlay manager.

# Background

Parametric Minneapolis (formerly The Clifton Group) was hired in May 2013 to provide overlay management services to SamCERA. Parametric Minneapolis provided securitization of total fund cash, manager cash equitization, and overlay transition management services initially. Portfolio rebalancing was added in January 2014.

The Clifton Group was acquired by Parametric Associates on December 31, 2012. Parametric rebranded the Clifton Group operations as Parametric Minneapolis. All of the overlay activities are performed out of this office.

### Discussion

On March 2<sup>nd</sup>, SamCERA staff held the annual review meeting in SamCERA's office for the Parametric Minneapolis Overlay strategy. Dan Wamre, Senior Portfolio Manager, attended from Parametric Minneapolis.

The meeting lasted approximately 1.5 hours, and consisted of a firm/organizational update, investment process review, and performance review and attribution.

Overall program results were positive for the year, and in-line with longer-term value-add projections. From inception through January 2017, the overlay activities added approximately \$14.5 million in gains, or 13 bps to the total plan return.

There were no major concerns identified during the review. Meeting notes summarizing the findings from the annual review are attached to this memo.

### **Attachment**

Parametric Cash Overlay Annual Review Meeting Notes 2017

Date of meeting: 3/2/17

Location: SamCERA Office

<u>Manager Representative(s)</u> <u>Verus Representative</u>

Dan Wamre, CFA (Senior PM)

Margaret Jadallah (Managing Director)

Client Representative(s)

Scott Hood (CEO), Lilibeth Dames (Analyst), Doris Ng

(Analyst)

# **Product Description**

Parametric's cash overlay program is an efficient way for SamCERA to maintain its target asset allocation in a systematic fashion through cash securitization at the fund and manager level, transition/reallocation support and asset class rebalancing back to target within defined bands. The cash overlay program is invested synthetically using liquid futures with cash balances reviewed daily. A combination of large and small cap futures implementation is the proxy for private equity. SamCERA's investment guidelines initially allowed only for cash overlay. Rebalancing was added to the SamCERA program in January 2014.

Parametric estimates that their overlay services should add 10-20 basis points to portfolio returns over time using their systematic approach. Since inception through 1/31/17, SamCERA's overlay program has added 13 basis points to portfolio returns since inception, in line with expectations.

### Organization

Parametric Portfolio Associates is a majority-owned subsidiary of Eaton Vance Corp. Eaton Vance owns 93% of the firm with the remaining equity ownership at Parametric distributed among senior management and investment professionals. Parametric is comprised of three investment centers – Seattle, Minneapolis and Westport, CT. The firm's institutional overlay strategies reside within the Minneapolis investment center which was formerly The Clifton Group prior to Parametric's acquisition of the firm in 2012. Eaton Vance, Parametric's parent company, acquired the business assets of Calvert Investments effective January 1, 2017.

Parametric's firm-wide assets under management are currently \$178 billion in total assets with \$106 billion in total institutional assets as of 12/31/16. The firm manages over \$71 billion in overlay strategies representing 190 client relationships managed out of Minneapolis. Over the past year, 15 accounts and \$1.1 billion were gained, while 6 accounts and \$76 million were lost. Gains have generally offset losses with the exception of the post-2008 period where cash outperformed other asset classes and, thus, cash overlay strategies were challenged. The Minneapolis team also manages the firm's Volatility Risk Premium (VRP) strategies where there has been an increase in interest and asset inflows.

There have been no senior personnel changes since SamCERA's last review, and there are no upcoming senior departures anticipated in the near future.



### **Investment Team**

The Minneapolis investment center's team has 88 team members in total. Minneapolis CIO Jack Hansen has been with the firm for more than 30 years. Dan Wamre, Senior Portfolio Manager, has worked at Parametric, and formerly The Clifton Group, since he was an intern in 1995. Parametric uses a team approach whereby no one individual manages a client portfolio.

Parametric's Westport investment center, focusing on options-based strategies for retail investors, was successfully integrated with Minneapolis' investment center over the past year.

# **Investment Strategy**

Parametric's cash overlay services are known internally as Policy Implementation Overlay Services (PIOS). The objectives of PIOS are to: 1) increase day-to-day availability of cash and provide operational efficiency for cash flow management, 2) eliminate performance drag due to unintended cash, 3) enable staff to obtain a daily snapshot of total fund exposures, and 4) maintain asset class exposure during manager changes.

Parametric uses liquid futures in the implementation of PIOS. US equity exposures are maintained using large cap and small cap futures. Non-US equity exposures are replicated using developed and emerging markets futures. Dan Wamre pointed out the slight tracking error that occurs with non-US equity exposure because the futures trade in the US after international markets have already closed. Fixed income Treasury futures are used for bond replication so interest rate sensitivities are addressed. Credit exposure is not addressed so there is some tracking error within the fixed income asset class compared to SamCERA exposures.

Over the past year, SamCERA changed its futures account from Goldman Sachs to Morgan Stanley. As a result of regulatory changes stemming from the Dodd-Frank Act related to multi-party transactions (non-netting vs. capital), GS had reclassified SamCERA as a riskier client and was going to charge the fund more. Morgan Stanley did not make this distinction or reclassification so the switch to MS was cost effective.

Parametric has recently enhanced its reporting and can provide better attribution of alpha from components of the overlay process (fund cash securitization, manager cash securitization, rebalancing, transitions). Most of SamCERA's alpha has resulted from the overlay from fund cash securitization.

### **Performance & Positioning**

Parametric has implemented its overlay strategy within SamCERA's guidelines, reducing cash and maintaining the portfolio target asset allocation within tight tracking error bands. SamCERA experienced three synthetic rebalancing events in 2016 in conjunction with above average volatility in the market. There were also two large inflows in January and July. The overlay program also facilitated the commodity transition during the middle of the year. Parametric is in the process of reallocating the portfolio to SamCERA's new asset allocation target. PIOS has added 18 bps to the portfolio over the past year.



Russell 2000 futures contracts have remained unusually cheap to fair value because of hedge fund shorts and have continued to add more alpha than normal.

Dan used Brexit as an example of where an overlay program is efficient. Post Brexit, Parametric was able to quickly react to the unexpected news and volatility, buying and selling efficiently as the markets recovered. As a reminder, Parametric takes no market views and simply rebalances to target in a disciplined manner.

### Conclusion

Verus-SF continues to have confidence in Parametric's overlay capabilities and the Minneapolis team implementing SamCERA's program. Alpha and tracking to the fund's strategic asset allocation are in line with expectations.



# SAN MATEO COUNTY EMPLOYEES' RETIREMENT ASSOCIATION Board of Retirement

March 28, 2017

Agenda Item 6.4

mil alof

TO:

**Board of Retirement** 

FROM:

Michael Coultrip, Chief Investment Officer

SUBJECT:

Report on Update of Verus Capital Market Assumptions

### Staff Recommendation

Review the attached report on Verus capital markets assumptions and total fund policy expectations.

# Background

In 2016, SamCERA undertook an asset-liability analysis, which utilized the most recent Verus capital market assumptions at the time as inputs into the process. Subsequent to this analysis, in January 2017 Verus updated their capital market assumptions.

### Discussion

The attached report from Verus summarizes their latest asset class capital market assumptions, and the resulting impact on the total fund policy expectations. Margaret Jadallah and Stephen Quirk from Verus will present this report to the Board.

# **Attachment**

Verus Review and Discussion of Total Fund Policy Expectations using 2017 Capital Market Assumptions







### **MARCH 2017**

Review and Discussion of Total Fund Policy Expectations using 2017 Capital Market Assumptions

# **SamCERA**

# Table of contents



### **VERUSINVESTMENTS.COM**

SEATTLE 206-622-3700 LOS ANGELES 310-297-1777 SAN FRANCISCO 415-362-3484

10
14

# 2017 Capital Market Assumptions



# Capital market assumption process

- Verus independently develops and publishes our Capital Market Assumptions each January.
- Assumptions are rooted in extensive research and vetted by the firm's Investment Committee following a comprehensive review process.
- Predicated on a widely accepted "building block" methodology.
- Utilize historical risk and correlation.
- CMAs take a long term outlook and are meant for strategic decision-making.
- While we employ a robust process, they represent "educated guesses" on what the future holds.

# Methodology


### APPROPRIATE FRAME OF REFERENCE

- Over the short-term, capital markets may reflect irrational investor behavior as prices diverge from fair value.
- Mean reversion may occur over the long-run as prices converge to underlying fundamentals due to long-term investor rationality.

— In our opinion, a 10-year outlook is a reasonable time frame to expect fundamental valuation measures to mean-revert.

Asset	Return Methodology	Volatility Methodology
Inflation	25% weight to the University of Michigan Survey 5-10 year ahead inflation expectation and the Survey of Professional Forecasters (Fed Survey), and the remaining 50% to the market's expectation for inflation as observed through the TIPS breakeven rate	-
Cash	Real yield estimate + inflation forecast	Long-term volatility
Bonds	Nominal bonds: current annualized yield Real bonds: real yield + inflation forecast	Long-term volatility, adjusted for autocorrelation
International Bonds*	Current yield + implied currency effect	Long-term volatility, adjusted for autocorrelation
Credit	Current option-adjusted-spread + U.S. 10-year Treasury – default rate	Long-term volatility, adjusted for autocorrelation
International Credit*	Current option-adjusted-spread + foreign 10-year Treasury – default rate + implied currency effect	Long-term volatility, adjusted for autocorrelation
Private Credit	High yield forecast + 2% illiquidity premium	Long-term volatility, adjusted for autocorrelation
Equity	Dividends (current yield) + real earnings growth (historical average) + inflation on earnings (inflation forecast) + expected P/E change	Long-term volatility, adjusted for autocorrelation
International Developed Equity*	Dividends (current yield) + real earnings growth (historical average)** + inflation on earnings (international inflation forecast) + expected P/E change + implied currency effect	Long-term volatility, adjusted for autocorrelation
Private Equity	Small-cap domestic equity forecast + 3% illiquidity premium	1.2 $^{\ast}$ Long-term volatility of U.S. small cap, adjusted for autocorrelation
Commodities	Cash + inflation forecast	Long-term volatility, adjusted for autocorrelation
Hedge Funds	Return coming from traditional betas + 3% (alternative beta and alpha)	1.65 * Long-term volatility, adjusted for autocorrelation
Hedge Funds (FoF)	Return coming from traditional betas + 3% (alternative beta and alpha) – 1% expected fund of funds management fee	1.65 * Long-term volatility, adjusted for autocorrelation
Core Real Estate	Cap rate – capex + Inflation forecast	50% of REIT volatility
REITs	Core real estate	Long-term volatility, adjusted for autocorrelation
Value-Add Real Estate	Core real estate + 2%	Volatility to produce Sharpe Ratio (g) equal to core real estate
Opportunistic Real Estate	Core real estate + 4%	Volatility to produce Sharpe Ratio (g) equal to core real estate
Risk Parity	Expected Sharpe Ratio * target volatility + cash rate	Target volatility

<sup>\*</sup>We use local inflation for international developed equity and fixed income markets. When using local inflation rates, expected returns are adjusted for the implied currency effect based on currency forward contract rates (See Appendix)



# 10 year return & risk assumptions

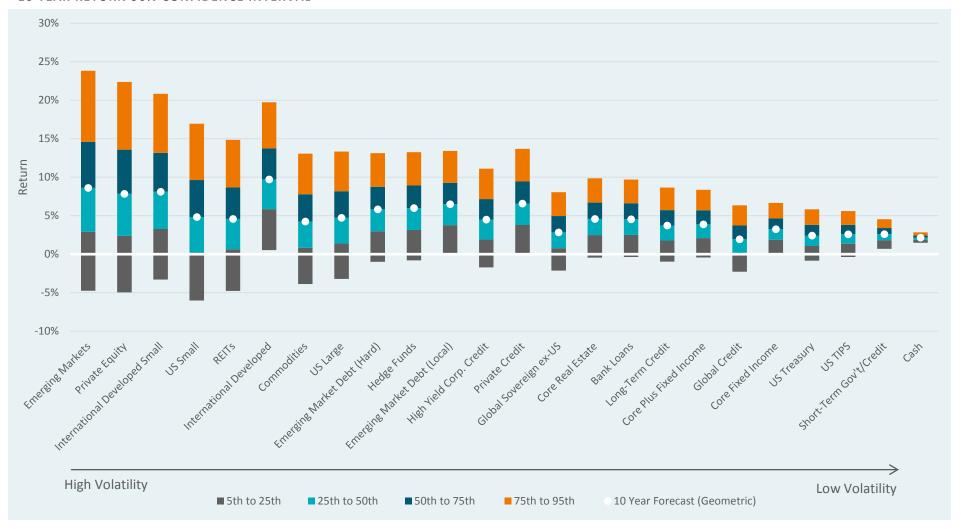
Asset Class	Index Proxy	Ten Year Return Forecast	Standard Deviation Forecast	Sharpe Ratio Forecast	Ten Year Historical Sharpe Ratio
Equities					
US Large	S&P 500	4.7%	15.8%	0.16	0.39
US Small	Russell 2000	4.8%	21.8%	0.12	0.30
International Developed	MSCI EAFE	9.7%	18.9%	0.40	-0.02
International Small	MSCI EAFE Small Cap	8.1%	23.3%	0.26	0.09
Emerging Markets	MSCI EM	8.6%	27.2%	0.24	0.04
Global Equity	MSCI ACWI	7.0%	17.9%	0.27	0.15
Private Equity	Cambridge Private Equity	7.8%	26.2%	0.22	0.88
Fixed Income					
Cash	30 Day T-Bills	2.2%	1.2%	-	-
US TIPS	Barclays US TIPS 5 - 10	2.6%	5.7%	0.08	0.57
US Treasury	Barclays Treasury 7 - 10 year	2.4%	6.9%	0.04	0.70
Global Sovereign ex US	Barclays Global Treasury ex US	2.8%	10.0%	0.07	0.23
Core Fixed Income	Barclays US Aggregate Bond	3.3%	6.5%	0.17	1.07
Core Plus Fixed Income	Barclays US Corporate IG	3.9%	8.5%	0.20	0.75
Short-Term Gov't/Credit	Barclays US Gov't/Credit 1 - 3 year	2.6%	3.7%	0.13	1.45
Short-Term Credit	Barclays Credit 1 - 3 year	2.8%	3.5%	0.17	1.08
Long-Term Credit	Barclays Long US Corporate	3.7%	9.6%	0.17	0.56
High Yield Corp. Credit	Barclays High Yield	4.5%	11.8%	0.20	0.60
Bank Loans	S&P/LSTA	4.5%	10.8%	0.22	0.45
Global Credit	Barclays Global Credit	2.0%	7.8%	-0.03	0.50
Emerging Markets Debt (Hard)	JPM EMBI Global Diversified	5.8%	13.0%	0.28	0.66
Emerging Markets Debt (Local)	JPM GBI EM Global Diversified	6.5%	13.4%	0.35	0.22
Private Credit	High Yield + 200 bps	6.5%	11.8%	0.37	-
Other					
Commodities	Bloomberg Commodity	4.3%	16.1%	0.13	-0.37
Hedge Funds	HFRI Fund of Funds	6.0%	13.2%	0.29	0.08
Hedge Funds (Fund of Funds)	HFRI Fund of Funds	5.0%	13.2%	0.22	-
Core Real Estate	NCREIF Property	4.6%	9.9%	0.25	1.03
Value-Add Real Estate	NCREIF Property + 200bps	6.6%	17.9%	0.25	-
Opportunistic Real Estate	NCREIF Property + 400bps	8.6%	26.0%	0.25	-
REITs	Wilshire REIT	4.6%	19.7%	0.10	0.15
Risk Parity		7.2%	10.0%	0.50	-
Inflation		2.1%	1.4%*	-	-

<sup>\*</sup>Historical volatility of inflation. This is not a forecast.



# Range of likely 10 year outcomes

### 10 YEAR RETURN 90% CONFIDENCE INTERVAL





# Inflation

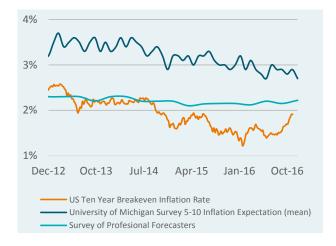
The market's expectations for 10-year inflation can be inferred by taking the difference between the U.S. 10-year Treasury yield and the U.S. 10-year Treasury Inflation-Protected (TIPS) yield (referred to as the breakeven inflation rate).

Breakevens reached very low levels during 2016 but rebounded in the fourth quarter following U.S. elections, which raised the probability of fiscal stimulus and buoyed consumer and business sentiment. Inflation expectations remain relatively low through the downward trend appears to have reversed.

The latest University of Michigan Survey 5-10 year forward inflation expectation, a survey of about 500 households around the nation, is 2.3%, slightly weaker than a year ago. Historically, this survey of inflation tends to be higher than actual future inflation.

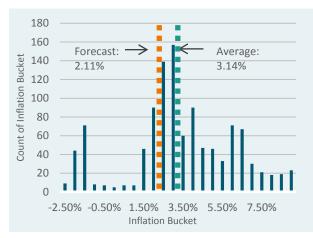
A more stable indicator over time has been the Survey of Professional Forecasters (conducted quarterly). The most recent expectation for long-term inflation is 2.11%.

### **INFLATION EXPECTATIONS**



Source: U. of Michigan, Philly Fed, as of 12/31/16

# US 10YR ROLLING AVERAGE INFLATION SINCE 1923



Source: Bloomberg, as of 10/31/16

### **FORECAST**

	10-Year Forecast
University of Michigan Survey (25% weight)	2.30%
Survey of Professional Forecasters (25% weight)	2.22%
US 10-Year TIPS Breakeven Rate (50% weight)	1.95%
Inflation Forecast	2.11%

Source: Verus



# Credit summary

	Core	Long-Term Credit	Global Credit	High Yield	Bank Loans	EM Debt (USD)	EM Debt (Local)	Private Credit
Index	BC US Aggregate	BC Long US Corporate	BC Global Credit	BC US High Yield	S&P LSTA	JPM EMBI	JPM GBI	BC US High Yield + 2%
Method	OAS + US 10-Year	OAS + US 10-Year	OAS + Global 10-Year Treasuries	OAS + US 10-Year	LIBOR + Spread	OAS + US 10-Year	Current Yield	High Yield + 2% illiquidity premium
Spread to	Intermediate US Treasury	Long-Term US Treasury	Global Long-Term Treasuries	Intermediate US Treasury	LIBOR	Intermediate US Treasury	-	-
Default Assumption	-0.5%	-4.5%	-3.0%	-3.8%	-3.5%	-0.5%	-0.5%	-
Recovery Assumption	80%	95%	40%	40%	90%	60%	40%	-
Spread	0.9%	1.5%	1.2%	4.4%	3.9%	3.6%	-	-
Yield	-	-	-	-	-	-	6.8%	-
Risk Free Yield	2.4%	2.4%	1.9%	2.4%	1.0%	2.4%	-	-
Effective Default	-0.1%	-0.2%	-1.8%	-2.3%	-0.4%	-0.2%	-0.3%	-
Expected Currency Effect	-	-	0.6%	-	-	-	-	-
Nominal Return	3.3%	3.7%	2.0%	4.5%	4.5%	5.8%	6.5%	6.5%
Inflation Forecast	2.1%	2.1%	2.1%	2.1%	2.1%	2.1%	2.1%	2.1%
Real Return	1.2%	2.2%	-0.2%	2.4%	2.4%	3.7%	4.4%	4.4%

<sup>\*</sup>We use local inflation for international developed equity and fixed income markets. When using local inflation rates, expected returns are adjusted for the implied currency effect based on currency forward contract rates (See Appendix)



# Equity summary

Index	S&P 500	Russell 2000	MSCI EAFE Large	MSCI EAFE Small	1400151
	Building Block Approach: curr		=	IVISCI LAI ESIIIdii	MSCI EM
Method		rent dividend yield + historical ave	rage real earnings growth + infla	ation on earnings + repricing + expe	cted currency effect
Current Shiller P/E Ratio	28.0	43.8	14.5	-	8.7
Regular P/E Ratio	20.9	48.7	22.9	34.8**	15.4
2016 Shiller P/E Expansion	14.8%	19.0%	2.1%	-	6.8%
2016 Regular P/E Expansion	14.2%	45.4%	20.5%	48.0%	26.0%
Current Shiller P/E Percentile Rank	85%	100%	17%	-	7%
Current Regular P/E Percentile Rank	81%	98%	68%	78%**	62%
Average of P/E Methods' Percentile Rank	83%	99%	43%	78%**	35%
2016 Total Return	12.0%	21.3%	1.0%	2.2%	11.2%
Shiller PE History	1982	1988	1982	Not Enough History	2005
Long-Term Average Shiller P/E	22.4	29.5	23.0	-	16.2
Current Dividend Yield	2.1%	1.5%	3.2%	2.4%	2.9%
Long-Term Average Real Earnings Growth	1.8%	2.8%	2.2%	2.4%	3.5%
Inflation on Earnings	2.1%	2.1%	1.5%*	1.5%*	2.1%
Repricing Effect (Estimate)	-1.3%	-1.5%	0.5%	-0.5%	0.5%
Implied Currency Effect*	-	-	2.2%*	2.2%*	-
Nominal Return	4.7%	4.8%	9.7%	8.1%	8.6%
Inflation Forecast	2.1%	2.1%	2.1%	2.1%	2.1%
Real Return	2.6%	2.7%	7.6%	6.0%	6.5%

<sup>\*</sup>We use local inflation for international developed equity and fixed income markets. When using local inflation rates, expected returns are adjusted for the implied currency effect based on currency forward contract rates (See Appendix)

NOTE: For all equities, we exclude data prior to 1972, which allows for a more appropriate comparison between data sets.



<sup>\*\*</sup>Average trailing P/E from previous 12 months is used

# Total fund policy expectations



# Enterprise Risk Tolerance results

- Meet Plan liabilities
- 2. Ensure the long-term sustainability of the Plan
- 3. Protect against significant downside events
  - Reduce growth assets
  - Increase income
- 4. Review allocation to inflation assets

**Functional Labels** Growth **Public Equity Private Equity** Opp. Credit **Private Credit** GlobalFixed Diversifying **Inflation** Core Fixed Income Core Real Estate Absolute Return

TIPs



# Asset class roles and AA implementation

- Growth assets
  - Driver of returns higher expected returns with higher equity risk
  - MSCI ACWI global equity market exposure
    - International Equity more attractive relative to US Equity
  - Add to Opportunistic Credit to diversify growth risk profile
    - Allocates more risk to credit and counterparty risk
    - Carved out Private Credit as new sub-asset class
- Diversifying assets
  - Defensive assets that provide stability if equity markets fall
  - Low expected correlation to equity assets
    - Hedge Fund/Absolute Return broadly has a higher correlation to equities than bonds, but SamCERA implementation through lower beta, diversifying strategies.
  - Addition of Treasury manager



# Asset class roles and AA implementation (cont.)

- Inflation assets
  - Hedge against unexpected inflation and provide additional diversification from equity risk
  - Slightly higher return forecasts than Fixed Income
  - Add to and reorient allocation within Inflation assets

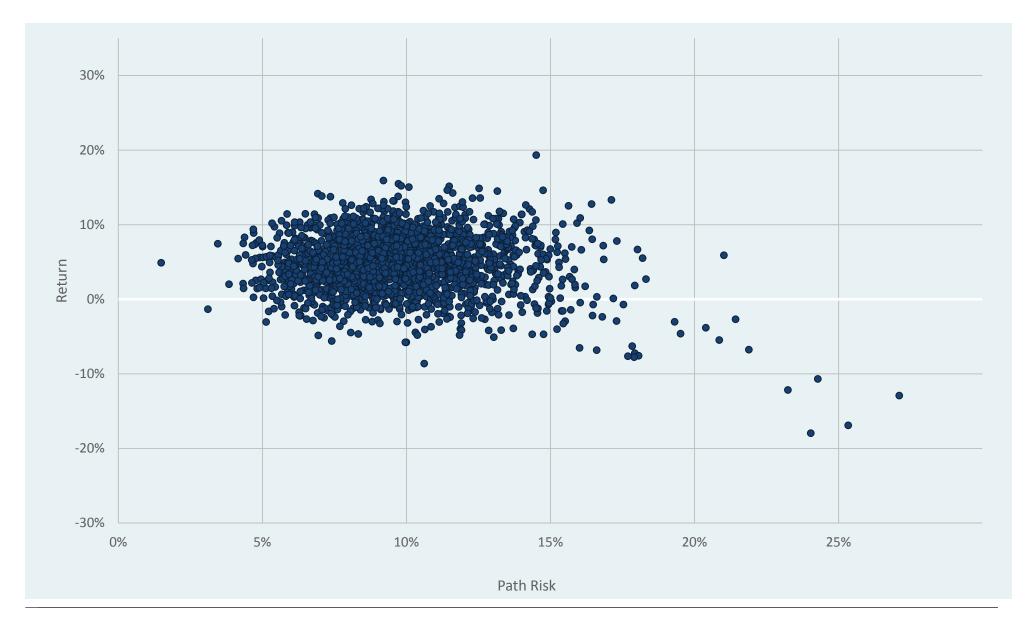
# Policy allocations

US Equity		18.0	
International Developed		18.0	
Private Credit		2.0	
Opportunistic Credit		6.0	
Private Equity		7.0	
Global Fixed Income		3.0	
	Total Growth	54.0	
Core Fixed Income		12.0	
Hedge Fund		6.0	
	Total Diversifying	18.0	
Liquid Pool		6.0	
Core Real Estate		10.0	
Private Real Assets		4.0	
	Total Inflation	20.0	
Risk Parity		8.0	
Total Allocation		100.0	

	SamCERA
Mean Variance Analysis	
Forecast 10 Year Return	6.67
Standard Deviation	11.26
Return/Std. Deviation	0.59
1st percentile ret. 1 year	-20.45
Sharpe Ratio	0.44

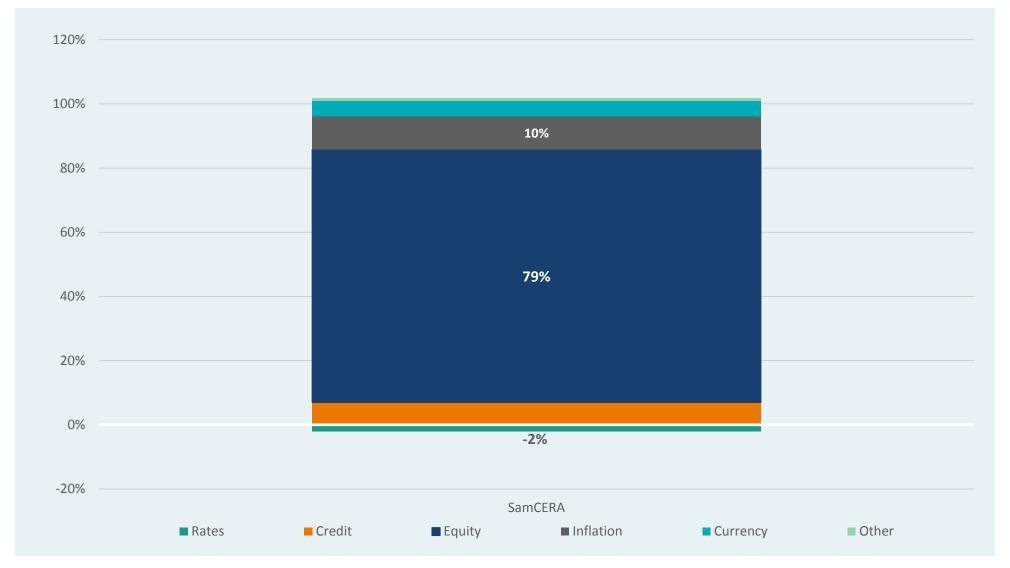


# Monte Carlo





# Risk decomposition





# Appendix

# Correlation assumptions

	Cash	US Large	US Small	Developed Large	Developed Small	EM	Global Equity	PE	US TIPS .	US Treasury	Global Sovereign ex US	US Core	US Core Plus	Short – Term Govt/Credit	Term	Term	US HY	Bank Loans	Global Credit	EMD USD	EMD Local	Commo dities	Hedge Funds	Real Estate	REITs	Risk Parity	Inflation
Cash	1.0																										
US Large	-0.2	1.0																									
US Small	-0.2	0.9	1.0																								
Developed Large	-0.1	0.9	0.8	1.0																							
Developed Small	-0.2	0.8	0.8	1.0	1.0																						
EM	-0.1	0.8	0.7	0.9	0.9	1.0																					
Global Equity	-0.1	1.0	0.9	1.0	0.9	0.9	1.0																				
PE	-0.2	0.7	0.7	0.6	0.5	0.5	0.7	1.0																			
US TIPS	0.1	0.2	0.1	0.3	0.3	0.4	0.3	0.0	1.0																		
US Treasury	0.1	-0.3	-0.3	-0.2	-0.2	-0.2	-0.3	-0.2	0.6	1.0																	
Global Sovereign ex US	0.1	0.2	0.1	0.4	0.4	0.4	0.3	-0.1	0.6	0.5	1.0																
US Core	0.1	0.0	-0.1	0.1	0.1	0.2	0.1	-0.1	0.8	0.9	0.6	1.0															
US Core Plus	-0.1	0.3	0.3	0.5	0.5	0.5	0.5	0.0	0.7	0.5	0.5	0.8	1.0														
Short –Term Govt/Credit	0.4	-0.1	-0.1	0.1	0.1	0.1	0.0	-0.2	0.6	0.6	0.6	0.7	0.5	1.0													
Short-Term Credit	0.1	0.3	0.2	0.5	0.5	0.5	0.4	-0.2	0.5	0.2	0.5	0.5	0.8	0.6	1.0												
Long-Term Credit	-0.1	0.3	0.2	0.4	0.4	0.4	0.4	-0.1	0.6	0.5	0.5	0.8	1.0	0.4	0.6	1.0											
US HY	-0.2	0.7	0.7	0.8	0.8	0.8	0.8	0.4	0.4	-0.2	0.3	0.2	0.6	0.1	0.6	0.5	1.0										
Bank Loans	-0.2	0.6	0.6	0.6	0.6	0.6	0.6	0.2	0.2	-0.4	0.0	0.0	0.4	-0.2	0.5	0.3	0.8	1.0									
Global Credit	-0.1	0.6	0.5	0.8	0.8	0.8	0.7	0.2	0.6	0.2	0.7	0.6	0.8	0.5	0.7	0.8	0.8	0.5	1.0								
EMD USD	-0.1	0.6	0.5	0.7	0.7	0.7	0.7	0.3	0.7	0.3	0.5	0.6	0.8	0.4	0.6	0.7	0.8	0.5	0.9	1.0							
EMD Local	0.1	0.6	0.6	0.8	0.7	0.8	0.7	0.3	0.5	0.1	0.7	0.4	0.6	0.4	0.5	0.5	0.7	0.4	0.8	0.8	1.0						
Commodities	0.0	0.5	0.4	0.6	0.6	0.7	0.6	0.2	0.3	-0.2	0.4	0.1	0.3	0.2	0.4	0.2	0.5	0.4	0.6	0.5	0.6	1.0					
Hedge Funds	-0.1	0.7	0.6	0.8	0.8	0.8	0.8	0.6	0.2	-0.3	0.1	0.0	0.4	0.0	0.4	0.3	0.7	0.6	0.6	0.5	0.5	0.6	1.0				
Real Estate	-0.1	0.3	0.3	0.3	0.3	0.3	0.3	0.2	0.1	0.0	0.1	0.0	0.1	0.0	0.0	0.1	0.2	0.0	0.2	0.2	0.2	0.0	0.2	1.0			
REITs	-0.1	0.7	0.8	0.7	0.6	0.6	0.7	0.5	0.3	0.0	0.3	0.3	0.5	0.1	0.3	0.4	0.7	0.5	0.6	0.6	0.6	0.3	0.4	0.4	1.0		
Risk Parity	0.1	0.5	0.4	0.6	0.6	0.6	0.6	0.0	0.7	0.4	0.6	0.6	0.7	0.5	0.6	0.6	0.5	0.3	0.8	0.7	0.7	0.6	0.5	-0.1	0.4	1.0	
Inflation	0.1	0.1	0.1	0.1	0.1	0.1	0.2	0.2	0.2	-0.2	0.0	-0.1	-0.1	0.0	-0.1	-0.2	0.2	0.3	0.1	0.1	0.1	0.3	0.3	0.1	0.1	0.0	1.0

Note: Correlation assumptions are based on the last ten years. Private Equity and Real Estate correlations are especially difficult to model – we have therefore used BarraOne correlation data to strengthen these correlation estimates.



# Policy allocations- Model

CMA's (10 Yr)

			Return	Standard Deviation	Sharpe Ratio
US Large		16.0	4.7	15.8	
US Small		2.0	4.8	21.8	
	Total Domestic Equity	18.0			
International Developed		14.0	9.7	18.9	
Emerging Markets		4.0	8.6	27.2	
Lineignig Warkets	Total Int'l Equity	18.0	8.0	27.2	
	Total Equity	36.0			
Core Fixed Income		12.0	3.3	6.5	
High Yield Corp. Credit		6.8	4.5	11.8	
Bank Loans		0.8	4.5	10.8	
Global Sovereign ex-US		0.8	2.8	10.0	
Emerging Market Debt (Hard)		0.8	5.8	13.0	
, ,	Total Fixed Income	21.0			
Commodities		3.3	4.3	16.1	
Core Real Estate		10.0	4.6	9.9	
Value Add Real Estate		3.4	6.6	17.9	
	Total Real Assets	16.7			
Hedge Fund		6.0	6.0	13.2	
Risk Parity		8.0	7.2	10.0	
Private Equity		10.3	7.8	26.2	
Private Credit		2.0	6.5	11.8	
	Total Non-Public Investments	26.3			
Total Allocation		100.0			



# Scenario analysis

	SamCERA
Verus Scenario Analysis	
10 Year Return Forecast	
Stagflation	6.6
Weak	3.2
Base CMA	6.6
Strong	10.5
Range of Scenario Forecast	7.2
Shock (1 year)	-18.6
10 Year Real Return Forecast	
Stagflation	0.5
Weak	2.1
Base CMA	4.5
Strong	7.9
Range of Scenario Forecast	7.4

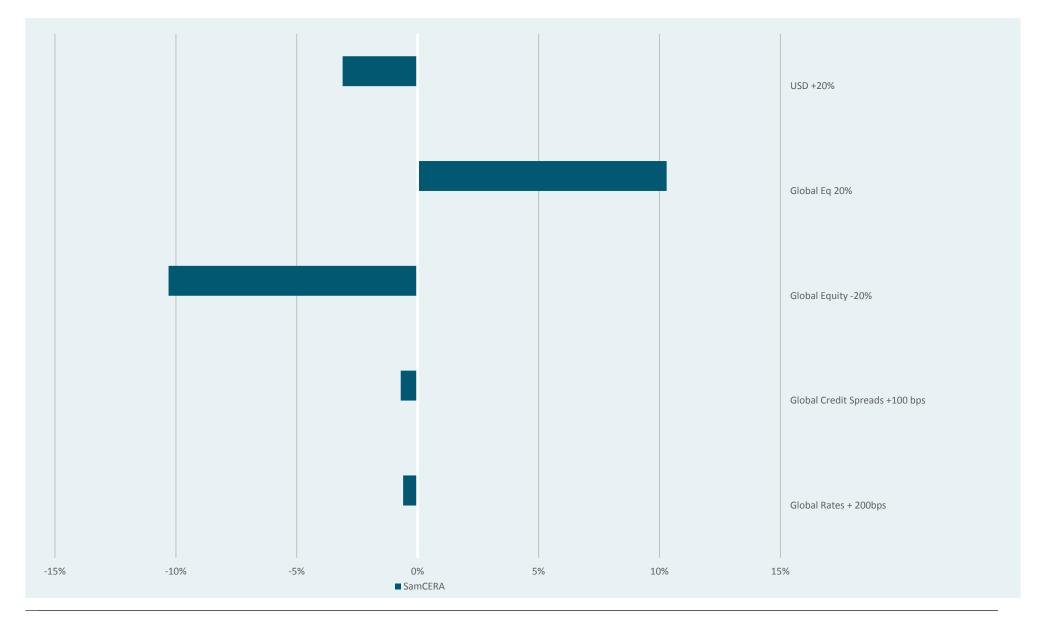
Strong - This scenarios involve a +1 standard deviation move across each asset class <u>return driver / building block</u>, based on that building block's historical movement over 10yr periods.

Weak - This scenarios involve a - 1 standard deviation move across each asset class <u>return driver / building block</u>, based on that building block's historical movement over 10yr periods.

Stagflation - this scenario assumes 4% inflation and a -1.5 standard deviation move in return drivers — consistent with a rise in inflation but broadly weaker growth.

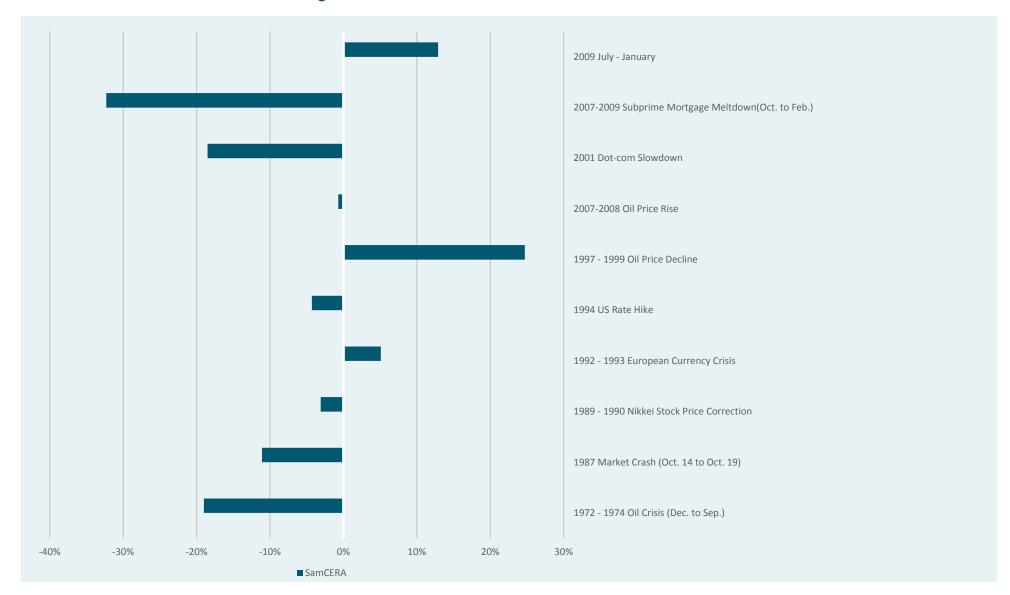


# Stress tests





# Scenario analysis





# Notices & disclosures

Past performance is no guarantee of future results. This report or presentation is provided for informational purposes only and is directed to institutional clients and eligible institutional counterparties only and should not be relied upon by retail investors. Nothing herein constitutes investment, legal, accounting or tax advice, or a recommendation to buy, sell or hold a security or pursue a particular investment vehicle or any trading strategy. The opinions and information expressed are current as of the date provided or cited only and are subject to change without notice. This information is obtained from sources deemed reliable, but there is no representation or warranty as to its accuracy, completeness or reliability. Verus Advisory Inc. and Verus Investors, LLC expressly disclaim any and all implied warranties or originality, accuracy, completeness, non-infringement, merchantability and fitness for a particular purpose. This report or presentation cannot be used by the recipient for advertising or sales promotion purposes.

The material may include estimates, outlooks, projections and other "forward-looking statements." Such statements can be identified by the use of terminology such as "believes," "expects," "may," "will," "should," "anticipates," or the negative of any of the foregoing or comparable terminology, or by discussion of strategy, or assumptions such as economic conditions underlying other statements. No assurance can be given that future results described or implied by any forward looking information will be achieved. Actual events may differ significantly from those presented. Investing entails risks, including possible loss of principal. Risk controls and models do not promise any level of performance or guarantee against loss of principal.

"VERUS ADVISORY™ and VERUS INVESTORS™ and any associated designs are the respective trademarks of Verus Advisory, Inc. and Verus Investors, LLC. Additional information is available upon request.



# SAN MATEO COUNTY EMPLOYEES' RETIREMENT ASSOCIATION **Board of Retirement**

March 28, 2017 Agenda Item 6.5

TO: **Board of Retirement** 

mil Renty FROM: Michael Coultrip, Chief Investment Officer

SUBJECT: Report on Real Estate Debt Short List Managers

### Staff Recommendation

Provide feedback on the proposed mandate and short-list of real estate debt managers for a new real asset strategy within the real estate sub-asset class.

# Background

In October 2016, the Board approved a new asset allocation policy that increased the overall allocation to real estate from 7% to 10% of the total plan.

### Discussion

Given the current valuations in private equity real estate, consultant and staff recommend utilizing a real estate debt strategy to implement part of the increase in the real estate allocation.

The attached memo from Verus outlines a short-list of potential real estate debt strategies currently in the market. Staff and consultant intend to perform further due diligence on these strategies over the next few months, and anticipate making a final investment recommendation to the Board at that time.

### Attachment

Verus Memorandum Real Estate Debt Search







March 2017 Real Estate Debt Search

**San Mateo County Employees' Retirement System** 

# I. Manager overview



# Firm Background

	Angelo Gordon	Brookfield	CIM Group	Invesco Real Estate	PGIM	UBS
FIRM OWNERSHIP	Founders & Employees	Publicly traded	80% 3 Employees 20% Mitsui	Subsidiary of Invesco Ltd.	Subsidiary of Prudential Financial, Inc	Subsidiary of UBS AG
LOCATION	New York, NY	New York, NY	Los Angeles, CA	Dallas, TX	New York, NY	Hartford, CT
FIRM AUM (\$BB)	\$27.0	\$250	\$19.2	\$825.3	\$1,090	\$32
FIRM REAL ESTATE AUM (\$BB)	\$9.7	\$148	\$18.5	\$71.0	\$66.9	\$29.0
FIRM REAL ESTATE DEBT AUM (\$MM)	\$2,600	\$3,800	\$338	\$540	\$6,000	\$2,900



### Fund Backround

	Angelo Gordon	Brookfield	CIM Group	Invesco Real Estate	PGIM	UBS
FUND NAME	AG Real Estate Debt Investment Fund	Brookfield Senior Real Estate Finance Fund	CIM Mortgage Trust	Invesco Real Estate Strategy	PGIM Real Estate US Debt Fund	Trumbull Property Income Fund
FUND NAV (\$MM)	\$205	\$1,000 Target Raise	\$338 (1st close 4Q'16)	Target: \$150 by April 30, \$450 by June 30	Target \$500 by end of 2017 & \$1,000 by 2019	\$2,900
INCEPTION DATE	4/1/2011	2Q 2017	4Q 2016	4/30/2017	April 2017	3/3/1981
TARGET IRR (NET)	10-12%	6-7%	10%	8%	6.25-7.25%	CPI + 5%
NUMBER OF INVESTMENTS	n/a	Target: 20	Current: 5 Target: 20-25	Target: 20	Target:65 (at \$1bb fund size)	52



### Firm Characteristics

	Angelo Gordon	Brookfield	CIM Group	Invesco Real Estate	PGIM	UBS
ESTIMATED TIME TO INVEST NEW CAPITAL	1 Quarter	1-2 Quarters	2-3 Quarters	4 Quarters	1 Quarter	3 Quarters
QUEUE (COMMITTED)	\$0	\$0 - early marketing	\$200	\$150 mm closed	\$100 mm parent seed	\$395 mm
TARGET LEVERAGE	50%	0%	66%	0%	60%	0%
MAX. LEVERAGE	50%	35%	75%	Mezz: 0%	60% (only on senior loans)	0%
AVERAGE LTV	66%	70% Max	75% Max	Current: 67% Target: 70% Max: 75%	Avg: 72% Max: 80%/Loan Max: 75%/Fund	69%
AVERAGE LOAN MATURITY	4.3 Years	3 Years	2-3 Years	3 Years	4-5 Years	7.3 Years



# Target Allocations

	Angelo Gordon	Brookfield	CIM Group	Invesco Real Estate	PGIM	UBS
1st Mortgages		15-20%			70%	
Mezzanine & B-Piece		75%	100%	100%	30%	
Participating Mortgages						91%
Equity						9%
CMBS	100%	5-10%				



## Investment vehicle information

	INVESTMENT VEHICLES	MINIMUM INVESTMENT	MANAGEMENT FEE	FEE SCHEDULE	INCENTIVE FEES	PREF. RETURN	CATCH UP	OTHER FEES
Angelo Gordon	Open-end fund	\$5 million	1.5%	All assets	20% subject to high water mark	n/a	No	
Brookfield	Open-end fund	n/a	1.0%	All assets	None	n/a	No	
CIM Group	Open-end fund	\$5 million	1.0%	All assets	15% subject to high water mark	6.25%	No	
Invesco Real Estate	Open-end fund	n/a	1.0% 0.9% 0.8%	\$0-50mm 50-100mm >100mm	None	n/a	No	0.75% origination fee paid to Invesco by borrowers 0.15% Founders Discount first 6 months.
PGIM	Open-end fund	n/a	0.95% 0.85% 0.75% 0.65%	\$0-50mm 50-100mm 100-150mm >150mm	None	n/a	No	Founders will receive a discount of 0.15% in perpetuity.
UBS	Open-end fund	\$1 million	0.97% 0.85% 0.815%	\$0-10mm 10-25mm 25-100mm	None	n/a	No	



# II. Strategy detail



## Strategy Overview - Angelo Gordon

#### INVESTMENT STRATEGY

- Targeting a 10-12% net return, with annual income of 4-6%, distributed semi-annually.
- Fund will purchase commercial real estate debt including legacy CMBS, CMBS 2.0, agency CMBS and single-asset, single borrower deals.
- They seek to take advantage of volatility and mispricings in the CRE debt market, leveraging their team's underwriting capabilities.
- They will underwrite substantially all loans in a loan pool, with priority given to the largest and riskiest loans. Loan analysis includes location, asset quality, rent rolls, borrower credit, leasing analysis and collateral valuation.
- Ability to hedge interest rates and credit risk
- Target leverage is 50%.

#### **TEAM DESCRIPTION / EXPERIENCE**

- Andrew Solomon joined Angelo Gordon in 2006 to establish the firm's commercial real estate debt business, which currently manages \$2.6 billion in real estate debt.
- There are six senior professionals within the real estate debt group with an average tenure of 6+ years.
- Able to leverage the firm's real estate equity platform and operating partner network for market and property specific information.

- Quarterly liquidity with 60 days notice. One year lock-up. Limited to 25% partial withdrawal quarterly, full withdrawal over four consecutive quarters.
- Eligible for semi-annual distributions of income.
- Contributions available monthly.



### Strategy Overview - Brookfield

#### INVESTMENT STRATEGY

- Brookfield is targeting a \$1 billion open end fund to originate or acquire real estate mezzanine loans (75%), senior whole loans (15-20%) and a small amount of single borrower CMBS (~5%).
- Target returns of 6-7% net, the majority coming from current income.
- Mezzanine loans will typically by jointly originated with a senior lender providing a first mortgage. The mezzanine component will target 50-70% LTV.
- Targeting a maximum loan-to-value for the fund of 70%. Underlying assets will be diversified by property type and geography primarily within the U.S. Assets will be light value added, substantially leased, no construction loans expected.
- Loans will be floating rate, 5-year term with call protection from 18-24 months. Average maturity expected to be 3-years.
- Average loan size \$50 million.
- Targeting a first close in 3Q 2017. Final PPM available late March.

#### **TEAM DESCRIPTION / EXPERIENCE**

- Brookfield has 18 professionals located in New York that provide origination, underwriting, closing and reporting.
- The team is led by Managing Partners Andrea Balkan and Chris Reilly. Andrew has been with Brookfield since 2002 and has 30 years of financing & investing experience. Chris has been with Brookfield for five years and has 24 years of experience.
- Team has managed five prior closed end funds and one separate account totaling \$3.9 billion. The five closed end funds (BREF I-V) have had slightly higher return targets of 9-10% net, with higher loan-to-value limits (75-80%) and slightly more transitional assets.
- They have managed separate accounts with similar risk profile to the proposed fund.

- Quarterly with two year lock-up. Redemptions made on a pro rata basis, based on liquidity.
- Distributions made quarterly.



# Strategy Overview - CIM Group

#### INVESTMENT STRATEGY

- CIM is raising their first open end debt fund. Historically, they have focused on equity transactions.
- CIM focuses on real estate and infrastructure investments within their "Qualified Communities." These are thriving or transitional urban areas with high barriers to entry and improving demographics with proven public/regulatory support and proven institutional investment.
- The fund will seek to originate mezzanine loans, B-notes and senior loans ranging from \$15 million to \$150 million whole loan sizes, leveraging the relationships they have built on the equity side.
- Underlying assets will by a mix of construction projects and heavy transitional assets, pre-development and repositioning assets. Borrowers typically facing capital constraints from bank regulation, transaction size and/or complexity. CIM has internal operating and development experience in the case of default.
- Will be diversified by property type including apartment, retail, office, hotel, land (limited) and other (entertainment, parking, etc.)
- Maximum LTV of 75%
- Terms will typically be 1-3 years with (2) one-year extensions available.

#### **TEAM DESCRIPTION / EXPERIENCE**

- CIM has 615 total employees, including 16 principals and 330 investment professionals.
- CIM's 16 senior professionals average 23 years of experience and 14 years tenure with CIM. The same senior team will mange the debt strategy as their other funds.
- The firm is headquartered in Los Angeles, CA, with offices in San Francisco, CA, Washington DC, Dallas, TX and New York, NY.

- Annual with a two year lock-up. At the end of calendar year, each LP will take a percentage of each loan, then will be repaid as assets wind down. Average maturity on loans will be 2-3 years, maximum 5 years. No obligation to sell assets to meet redemption requests.
- Expect to call new capital in 2-3 quarters.



### Strategy Overview - Invesco Real Estate

#### INVESTMENT STRATEGY

- Raising an open end fund, targeting origination of primarily mezzanine loans, with the ability to selectively include preferred equity, bridge loans, B-notes and participating loans.
- Asset types will be diversified by the four primary property types and selective hotels.
- Market selection will be driven by the firm's research driven "Qualified Markets".
- Focus on shorter term, floating rate loans.
- Focus on value added assets, no land or ground up development assets.
- Maximum LTV 80% at individual loan level, 75% at fund level.
- \$20-\$30 million average loan size.
- First close expect April 30, 2017. PPM still in draft form.

#### **TEAM DESCRIPTION / EXPERIENCE**

- 443 employees globally, managing \$71 billion in real estate assets.
- The North American team has 196 employees, managing asset across all investment sub-styles.
- Since 2013, Invesco has managed over \$500 million in mezzanine positions with \$2.9 billion in total financings, generating a 9.0% gross IRR.
- Invesco has long history with real estate debt strategies, including being selected as a PPIP manager during the financial crisis.

- Quarterly liquidity with 45 days notice.
- Distributions paid quarterly.



# Strategy Overview - PGIM

#### INVESTMENT STRATEGY

- PGIM is starting a new open end fund focusing on a loan origination strategy with a mix of:
  - 20% senior loans, long duration, fixed rate loans on stable assets.
- 60% senior loans, short to medium duration, floating rate on stable and transitional assets(core plus to value added). Fund level leverage used up to 60%.
- 20% mezzanine debt, medium to long duration, fixed and floating rate on stable and transitional assets (core plus to value added).
- Moderate leverage will be used to enhance yield. Leverage only applied to senior loans, to a maximum of 60%.
- Targeting 7-8% gross returns (6.25%-7.25% net returns).
- LTV limit 80% on individual assets, maximum 75% LTV at fund level.
- Average size loans \$20 to \$40 million, diversified by property type.
- 1<sup>st</sup> close expected in April 2017.

#### **TEAM DESCRIPTION / EXPERIENCE**

- Team of five senior investment professionals on the portfolio management team average 22+ years of experience.
- Team is led by Steve Bailey, who recently joined in 2015 from Heitman, has 30 years of investment experience.
- The PM team is supported by a debt origination team of 13 senior professionals and a support staff of 44 professionals. This team has generated approximately \$15 billion of loan originations per year for the firm's General Account, with a focus on core loans. The proposed fund will focus on core plus loans.

- Quarterly, based on available capital.
- Distributions available quarterly. 95% of total return expected in the form of income.



# Strategy Overview - UBS

#### INVESTMENT STRATEGY

- The Trumbull Property Income Fund sis an actively managed portfolio of income-oriented real estate investments having hybrid debt and equity characteristics.
- The fund targets real estate exposure with a lower risk profile, primarily through participating mortgages.
- This is an existing fund with a 35-year track record with a since inception return of 9.6% gross.
- Target return is CPI +5%.
- Currently the fund has \$2.9 billion in 52 investments.
- 91% of the fund is participating mortgages, 9% is in owned real estate.
- All are construction loans that convert to permanent loans.
- The fund receives a coupon payment, then 50% of property operating cash flow and 50% of property value at maturity.
- All sites fully entitled, developer takes the construction risks.
- Average loan maturity is 7.3 years
- Average loan-to-value is 69%.
- Focus on class A assets in major markets

#### **TEAM DESCRIPTION / EXPERIENCE**

- Gary Gowdy, Managing Director is the senior portfolio manager. He has been with the firm since 1972 and has 37 years of real estate experience.
- Christopher Clayton, Executive Director is also a portfolio manager. He has been with the firm for 30 years.
- The team leverages the broader real estate organization, which is comprised of 209 employees based in California, Connecticut and Texas.

- Quarterly liquidity with 60 dyas notice.
- The fund will use 50% of available cash to pay any redemption requests, is not obligated to sell assets to pay redemption requests.



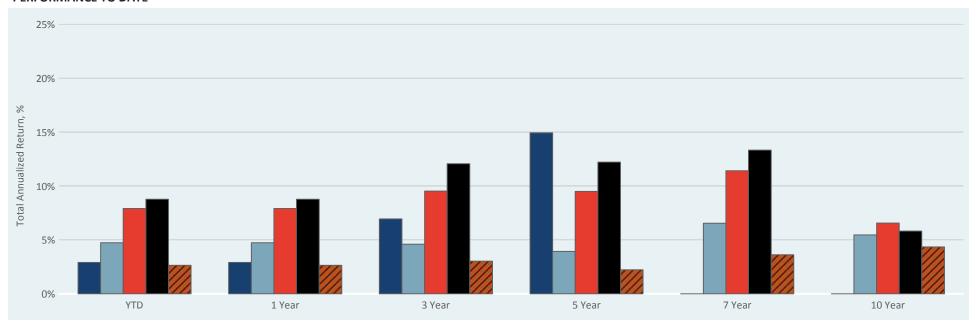
# III. Performance



# Performance comparison - as of December 2016

Angelo Gordon ♣ BBgBarc US Agg Bond TR USD PGIM ♣ NCREIF ODCE

#### **PERFORMANCE TO DATE**



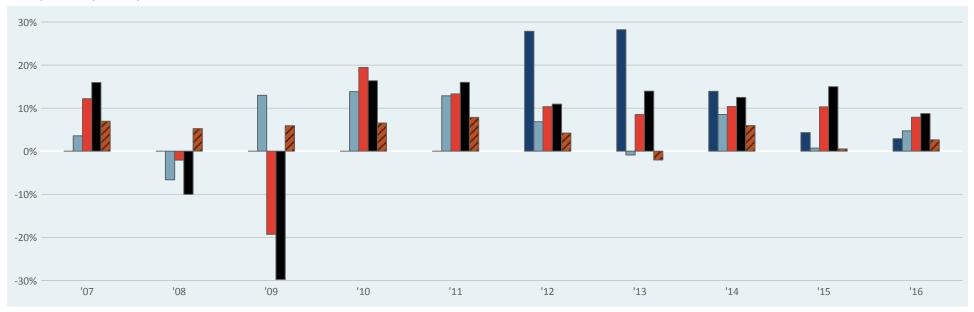
TOTAL ANNUALIZED RETURN TO DATE, %	YTD	1 Year	3 Years	5 Years	7 Years	10 Years
Angelo Gordon	2.9	2.9	6.9	14.9		
PGIM	4.7	4.7	4.6	3.9	6.5	5.5
UBS	7.9	7.9	9.5	9.5	11.4	6.6
NCREIF ODCE	8.8	8.8	12.1	12.2	13.3	5.8
BBgBarc US Agg Bond TR USD	2.6	2.6	3.0	2.2	3.6	4.3



# Calendar year performance

Angelo Gordon **♣** NCREIF ODCE ♣ BBgBarc US Agg Bond TR USD

#### **ANNUAL PERFORMANCE**



ANNUAL PERFORMANCE	2007	2008	2009	2010	2011	2012	2013	2014	2015	2016
Angelo Gordon						27.8	28.2	13.9	4.3	2.9
PGIM	3.6	-6.6	13.0	13.8	12.9	6.9	-0.9	8.5	0.7	4.7
UBS	12.2	-2.1	-19.3	19.5	13.3	10.4	8.5	10.4	10.3	7.9
NCREIF ODCE	16.0	-10.0	-29.8	16.4	16.0	10.9	13.9	12.5	15.0	8.8
BBgBarc US Agg Bond TR USD	7.0	5.2	5.9	6.5	7.8	4.2	-2.0	6.0	0.6	2.6



# Rolling performance

Angelo Gordon PGIM UBS **♣** NCREIF ODCE

#### 12 MONTH ROLLING PERFORMANCE

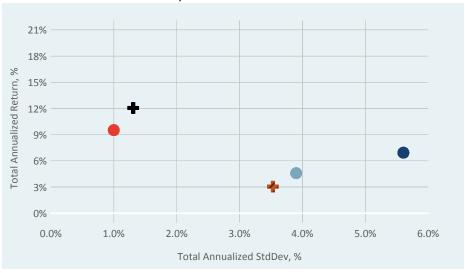




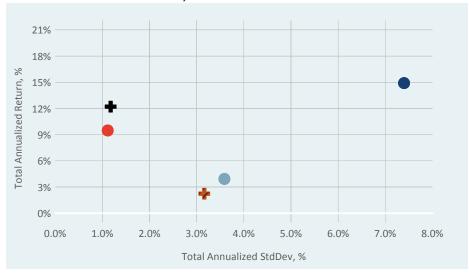
### Risk vs. return

Angelo Gordon PGIM UBS ♣ NCREIF ODCE ♣ BBgBarc US Agg Bond TR USD

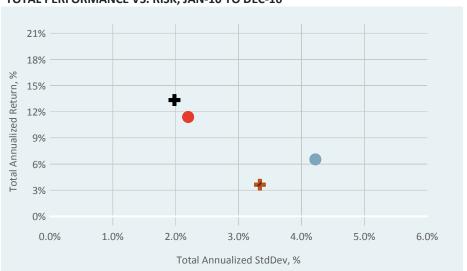
#### **TOTAL PERFORMANCE VS. RISK, JAN-14 TO DEC-16**



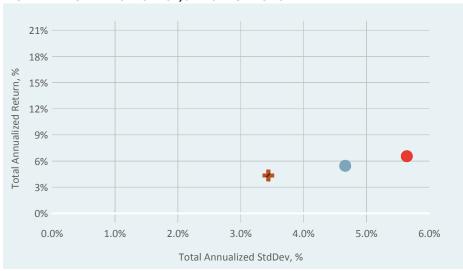
#### **TOTAL PERFORMANCE VS. RISK, JAN-12 TO DEC-16**



**TOTAL PERFORMANCE VS. RISK, JAN-10 TO DEC-16** 



**TOTAL PERFORMANCE VS. RISK, JAN-07 TO DEC-16** 





# IV. Disclosures



### Notices & Disclosures

Past performance is no quarantee of future results. This report or presentation is provided for informational purposes only and is directed to institutional clients and eliqible institutional counterparties only and should not be relied upon by retail investors. Nothing herein constitutes investment, legal, accounting or tax advice, or a recommendation to buy, sell or hold a security or pursue a particular investment vehicle or any trading strategy. The opinions and information expressed are current as of the date provided or cited only and are subject to change without notice. This information is obtained from sources deemed reliable, but there is no representation or warranty as to its accuracy, completeness or reliability. Verus Advisory Inc. and Verus Investors, LLC expressly disclaim any and all implied warranties or originality, accuracy, completeness, non-infringement, merchantability and fitness for a particular purpose. This report or presentation cannot be used by the recipient for advertising or sales promotion purposes.

The material may include estimates, outlooks, projections and other "forward-looking statements." Such statements can be identified by the use of terminology such as "believes," "expects," "may," "will," "should," "anticipates," or the negative of any of the foregoing or comparable terminology, or by discussion of strategy, or assumptions such as economic conditions underlying other statements. No assurance can be given that future results described or implied by any forward looking information will be achieved. Actual events may differ significantly from those presented. Investing entails risks, including possible loss of principal. Risk controls and models do not promise any level of performance or quarantee against loss of principal.

"VERUS ADVISORY™ and VERUS INVESTORS™ and any associated designs are the respective trademarks of Verus Advisory, Inc. and Verus Investors, LLC. Additional information is available upon request.



#### SAN MATEO COUNTY EMPLOYEES' RETIREMENT ASSOCIATION Board of Retirement

March 28, 2017 Agenda Item 7.1

TO:

**Board of Retirement** 

FROM:

Scott Hood, Chief Executive Officer

SUBJECT:

Report on April 2016-17 Board-Staff Retreat Planning

#### Staff Recommendation

Provide direction to staff regarding the topics and schedule for the April 25 and 26, 2017, Board-Staff Retreat.

#### Background

This item is to give trustees one final opportunity to discuss retreat topics and the schedule. The annual Board retreat is scheduled for April 25 and 26, 2017. The Board assists on setting the topics to be addressed at the retreat and provides input regarding the proposed presenters. Following this meeting, staff and consultant will continue to finalize preparations for the retreat.

#### Discussion

Attached is a draft agenda that includes topics from input from the Board and topics that staff recommends. Staff believes this is a well-balanced list of topics that fits in with the amount of time planned for the retreat. If you have additional topics to suggest, please mention them during this agenda item.

The 2017 SamCERA Board-Staff Retreat is scheduled along the same lines as the 2016 retreat:

Days:

Two consecutive days

Timing:

Leaves time in between speakers for discussion

Location:

In the SamCERA Boardroom on Tuesday and Wednesday

Speakers:

Draw speakers from outside professionals as well as SamCERA's

consultants and staff

Regular Business: Conduct the Board's regular monthly business during the afternoon on

Tuesday of the retreat

Dates:

Tuesday, April 25, and Wednesday, April 26.

#### Attachment

Draft 2017 Board-Staff Retreat Agenda

### **Agenda & Presenters**

# **Board / Staff Retreat**

April 25 & 26, 2017



San Mateo County Employees'
Retirement Association

# BOARD / STAFF RETREAT AGENDA Day One—Tuesday, April 25, 2017

<u>TIME</u>	TOPIC AND PRESENTER
9:00 a.m.	Welcome Presenter: Scott Hood, SamCERA Chief Executive Officer
9:05 a.m.	High Level Look at the Global Economy Presenter: Ian Toner, Managing Director, Verus Investments
10:05 a.m.	Open Discussion
10:30 a.m.	Team Building Exercise Lead by: Gladys Smith, SamCERA Assistant Executive Officer
10:45 a.m.	Deep Dive Led by Mike Coultrip. Assess longer-term drivers of fund returns and risks. Investigate longer-term manager performance and other characteristics vs indexes and peer groups. Review Risk Dashboard. Presenters: Michael Coultrip, SamCERA Chief Investment Officer and Margaret Jadallah, Verus
12:00 p.m.	Lunch
12:45 p.m.	Actuarial Topic of Interest: Assumed Rate of Return, Assumptions Presenters: Nick Collier, Milliman
1:45 p.m.	Open Discussion
2:15 p.m.	Break
2:30 p.m.	Beginning of Regular Board Meeting Agenda

# BOARD / STAFF RETREAT AGENDA Day <u>Two</u>—Wednesday, April 26, 2017

<u>TIME</u>	TOPIC AND PRESENTER
9:00 a.m.	Risk Parity Discussion of the role of Risk Parity in a Portfolio. Presenters: Brian Hurst, Principal, AQR
10:15 a.m.	Open Discussion
10:30 a.m.	Mandated Ethics Training Presenter: Brenda Carlson, SamCERA Chief Legal Counsel
11:30 a.m.	Lunch Location: Patio
12:15 p.m.	Walk (Bring your walking shoes) Lead by: Doris and Lili
1:00 p.m.	Trends of the Fund: Liabilities, Membership and Cash Flow Presenter: Scott Hood, SamCERA Chief Executive Officer
1:45 p.m.	Open Discussion
2:15 p.m.	Break
2:30 p.m.	Medical Education - Trends Presenter: Dr Henry Brodkin
3:00 p.m.	Overview of V3 Member Self Service Presenter: Elizabeth LeNguyen and Colin Bishop
3:30 p.m.	Open Discussion
4:00 p.m.	End of Retreat

### SAN MATEO COUNTY EMPLOYEES' RETIREMENT ASSOCIATION Board of Retirement

March 28, 2017 Agenda Item 7.2

**TO:** Board of Retirement

FROM: Tariq Ali, Chief Technology Officer

**SUBJECT:** Report on Progress of SamCERA's IT Projects

#### Discussion

The Project Manager for the PASS implementation Will Morrow will deliver an update on the Pension Administration Software System implementation project.

#### **PASS Implementation**

- Status
  - o Line of Business (LOB) launched December 29, 2017
  - Member Self-Service staggered launch (active and retired members) February 2017
  - Mobile application scheduled to launch early April
- Budget
  - Completed on budget no variance with approved budget
  - Vitech has invoiced \$6,650,005 (82%) of the \$8,097,560 project budget
  - Five contract amendments approved totaling \$699,688 (9.2% of original contract)
- Implementation Summary
  - o 123 open issues (71 were open at go-live)
  - Service packs issued monthly
- Implementation Activities
  - Disaster recovery test pending network reliability issue
  - Mobile app testing and rollout scheduled for April
  - COLA testing
  - Workflow optimization
  - Lessons learned
- Other
  - LRWL has started phasing out consulting services
  - Project office on second floor will be vacated March 31
- Mosquito and Vector Control District is now reporting using Web Employer Self-Service



# SamCERA PASS Project Update

March 28, 2017

Copyright © 2017 LRWL Inc. All Rights Reserved.

# **PASS Implementation Status**

- Line of Business (LOB) launched December 29, 2017 as set forth in the contract
- Member Self-Service was launched in a staggered basis during February
- Mobile application scheduled to launch early April
- Vitech is providing monthly service packs to address highest priority issues
- Almost all of the issues opened prior to go-live will be resolved by the end of March
- Warranty period ends June 30, 2017
- Mosquito and Vector Control District has been transitioned to Web Employer Self-Service



# **Budget Summary**

ltem	Contract	Invoiced	Remaining
Phase 1	\$590,372	\$590,372	\$0
Phase 2	\$3,585,208	\$3,500,208	\$85,000
Phase 3	\$1,557,585	\$1,330,335	\$227,250
Holdback	\$477,023	\$238,511	\$238,512
Options	\$640,500	\$233,756	\$406,744
Hardware	\$183,158	\$178,244	\$4,914
Software	\$636,589	\$541,292	\$95,296
Other	\$427,126	\$37,287	\$389,839
TOTAL	\$8,097,560	\$6,650,005	\$1,447,555

82% of contract value has been invoiced



# Remaining Activities

- > COLA
- Disaster recovery test
- Launch mobile app
- Workflow optimization
- Develop lessons learned report
- Vacate project office on second floor



### SAN MATEO COUNTY EMPLOYEES' RETIREMENT ASSOCIATION Board of Retirement

March 28, 2017

Agenda Item 7.3

TO:

**Board of Retirement** 

FROM:

Scott Hood, Chief Executive Officer

SUBJECT:

Approval of SACRS Voting Delegate and Alternates for the SACRS Spring

2017 Business Meeting

#### Staff Recommendation

Staff recommends the Board designate David Spinello as the Voting Delegate, Ben Bowler as the First Delegate Alternate and Scott Hood, CEO, as the Second Delegate Alternate to cast SamCERA's votes at the SACRS Spring 2017 Conference.

#### **Background**

Prior to each SACRS conference the retirement boards are asked to select the individuals from each county system who are authorized to serve as voting delegate and alternate voting delegates at the conference business meeting.

#### Discussion

SamCERA normally selects the highest-ranking board officer who will attend the conference as the voting delegate. Delegates can be either trustees or staff. We typically recommend the CEO be the final alternate.

At the April meeting, the Board will have the opportunity to discuss the recommended slates of candidates running for the SACRS offices and the business meeting topics.

The business meeting will occur on the last morning of the conference, at 10:00 a.m., Friday, May 19, 2017.