Verus⁷⁷





Period Ending: June 30, 2023

Investment Performance Review

Private Markets

San Mateo County Employees' Retirement Association

Table of Contents



VERUSINVESTMENTS.COM

SEATTLE 206.622.3700

CHICAGO 312.815.5228

PITTSBURGH 412.784.6678

LOS ANGELES 310.297.1777

SAN FRANCISCO 415.362.3484

Real Assets Portfolio Performance

4

3

Real Assets Portfolio Diversification

Real Assets Program Update

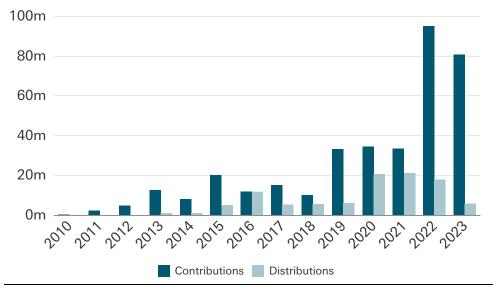
8

Past performance is no guarantee of future results. This document is provided for informational purposes only and is directed to institutional clients and eligible institutional counterparties only and is not intended for retail investors. Nothing herein constitutes investment, legal, accounting or tax advice, or a recommendation to buy, sell or hold a security or pursue a particular investment vehicle or any trading strategy. This document may include or imply estimates, outlooks, projections and other "forward-looking statements." No assurance can be given that future results described or implied by any forward looking information will be achieved. Investing entails risks, including possible loss of principal. Verus Advisory Inc. and Verus Investors, LLC ("Verus") file a single form ADV under the United States Investment Advisors Act of 1940, as amended.

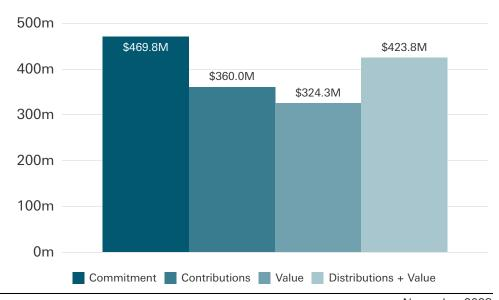
Performance

- The portfolio is currently valued at \$324,281,904. Together with \$99,562,282 in realized distributions, the Total Value at \$423,844,186 is \$72,840,325 above \$351,003,861 in total capital contributions, resulting in a total value multiple of 1.18x and a net IRR of 5.70%. If we exclude the investment in Sheridan, the portfolio IRR would be 9.83%
- In calendar 2022, contributions surpassed distributions at a ratio of 5.4:1. Thus far in 2023, contributions have outpaced distributions at a ratio of 14.4:1.

Cash Flows on Annual Basis as of June 30, 2023

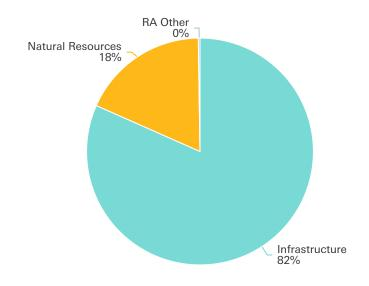


Cumulative Cash Flow and Valuation as of June 30, 2023



Investment Type	Commitment	Reported Value
Infrastructure	\$300,000,000	\$264,748,842
Natural Resources	\$119,800,000	\$58,763,312
RA Other	\$50,000,000	\$769,750
Total	\$469,800,000	\$324,281,904

Current Exposure by Sub-Asset Class



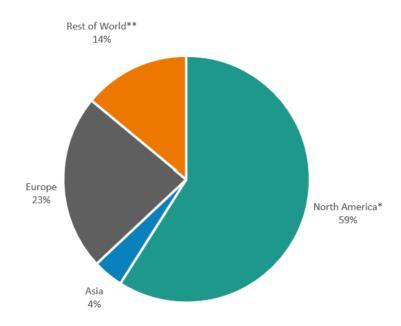
RA Other consists of Cerberus CIREP Fund VI, L.P., KSL Capital Partners VI, L.P., and Stockbridge Value Fund V, L.P.



Geography	Reported Fair Value
North America*	190,754,964
Asia	12,390,921
Europe	75,282,529
Rest of World**	45,853,490
Total Portfolio	324,281,904

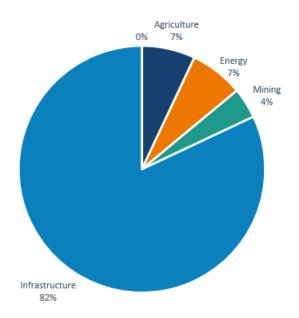
^{*} North America includes 100% market value from Sheridan II-B.

^{**} Rest of World includes Australia, Chile, Senegal, DRC, and Burkina Faso.



Based on the value of portfolio companies and fund reported exposures as of June 30, 2023. Differences between reported value and the total portfolio valuation is due to temporary cash funds, fees, other expenses, and holdings with undisclosed geography breakdown.

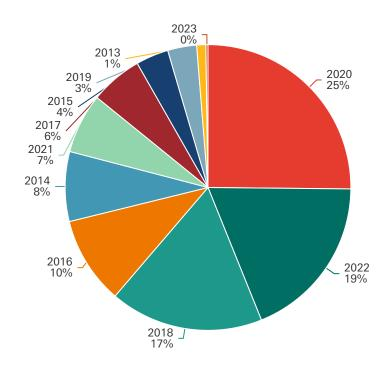
		Current
Investment Type	Commitment	Exposure
Agriculture	15,000,000	23,955,148
Energy	49,800,000	22,113,312
Mining	55,000,000	12,694,852
Infrastructure	300,000,000	264,748,842
RA Other	50,000,000	769,750
Total Portfolio	469,800,000	324,281,904



Based on the value of portfolio companies and fund reported exposures as of June 30, 2023. Differences between reported value and the total portfolio valuation is due to temporary cash funds, fees, other expenses, and holdings with undisclosed geography breakdown.

Vintage Year	Commitments	Reported Value
2010	\$20,000,000	\$0
2013	\$10,000,000	\$3,347,000
2014	\$35,000,000	\$25,599,973
2015	\$10,000,000	\$11,984,484
2016	\$25,000,000	\$32,081,400
2017	\$29,800,000	\$19,179,430
2018	\$50,000,000	\$56,330,211
2019	\$25,000,000	\$10,636,909
2020	\$85,000,000	\$81,595,056
2021	\$45,000,000	\$21,998,225
2022	\$60,000,000	\$60,759,466
2023	\$75,000,000	\$769,750
Total	\$469,800,000	\$324,281,904

Current Exposure by Vintage Year



Deal flow for SamCERA has been robust as a result of re-up opportunities. Since year end, SamCERA has made commitments
of \$25M to LS Power Fund V, \$30M to Cerberus CIREP Fund VI, and \$20M to KSL Capital Partners Fund VI. We expect deal
flow for SamCERA to remain plentiful as more re-up opportunities come to market in the next six months.